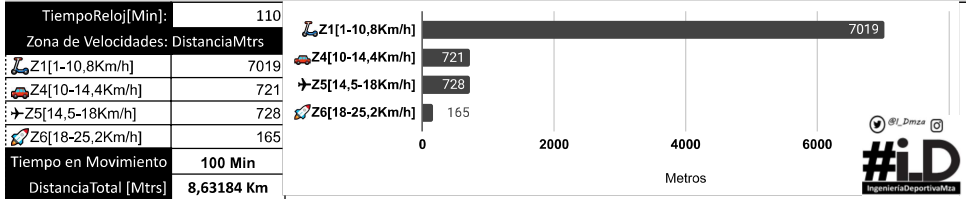


# Informe Individual sobre Desplazamiento por G.P.S.

N°GPS: **1** Alias: **Fer** Rol Tactico: **VS** FECHA: **19/05/2024**  
 TipoJornada: **COMPETENCIA** ESPAÑA F.F.C.V U.D. ALTEA Enyeca Alicante

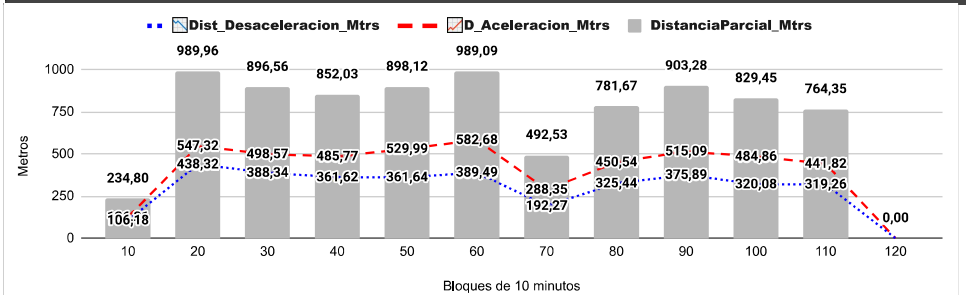
Resultado

## ANALISIS DE DESPLAZAMIENTOS

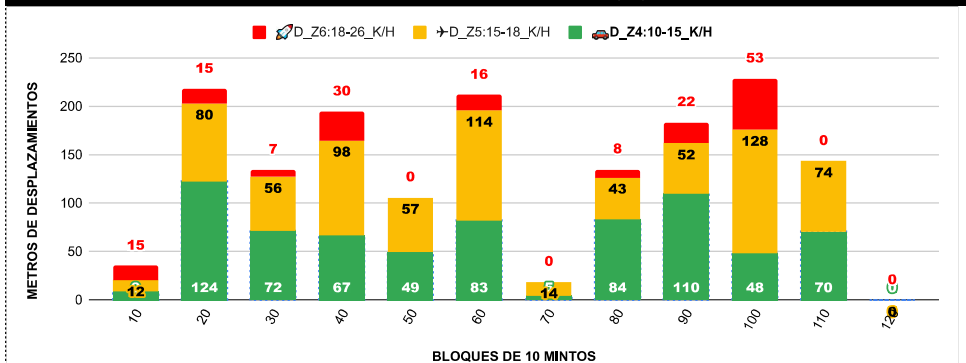


| BLOQUES 10 MIN | Cantidad Arranques | Dist_Acc+ [Mtrs] | Dista_DesAcc- [Mtrs] | Distancia Total [Mtrs] | Dist_Z4 :[Mtrs] | Dist_Z5: [Mtrs] | Dist_Z6:[Mtrs] |
|----------------|--------------------|------------------|----------------------|------------------------|-----------------|-----------------|----------------|
| 0'-10'         | 3                  | 126              | 106                  | 235                    | 9               | 12              | 15             |
| 10'-20'        | 46                 | 547              | 438                  | 990                    | 124             | 80              | 15             |
| 20'-30'        | 45                 | 499              | 388                  | 897                    | 72              | 56              | 7              |
| 30'-40'        | 40                 | 486              | 362                  | 852                    | 67              | 98              | 30             |
| 40'-50'        | 40                 | 530              | 362                  | 898                    | 49              | 57              | 0              |
| 50'-60'        | 49                 | 583              | 389                  | 989                    | 83              | 114             | 16             |
| 60'-70'        | 27                 | 288              | 192                  | 493                    | 5               | 14              | 0              |
| 70'-80'        | 40                 | 451              | 325                  | 782                    | 84              | 43              | 8              |
| 80'-90'        | 43                 | 515              | 376                  | 903                    | 110             | 52              | 22             |
| 90'-100'       | 26                 | 485              | 320                  | 829                    | 48              | 128             | 53             |
| 100'-110'      | 38                 | 442              | 319                  | 764                    | 70              | 74              | 0              |
| 110'-120'      | 0                  | 0                | 0                    | 0                      | 0               | 0               | 0              |
| TOTALES        | 397                | 4951             | 3579                 | 8632                   | 721             | 728             | 165            |

## DISTRIBUCION DE LOS METROS RECORRIDOS, DIVIDIDO EN BLOQUE DE 10 MINUTOS



## DISTRIBUCION DE LOS METROS RECORRIDOS SEGUN LA INTENSIDAD Z4,Z5,Z6 DIVIDIDO EN BLOQUE 10 MINUTOS



## RESUMEN DE SPRINTS DE : 7\_MxS POR MAS DE 2 SEGUNDO EFECTIVOS

|                                     |          |
|-------------------------------------|----------|
| Conteo de SprintConstantes por Seg. |          |
| Sprint 2seg                         | 8        |
| Sprint 3seg                         | 2        |
| Sprint 4seg                         | 1        |
| Sprint 5seg                         | 0        |
| Referencia Sprints                  | 7_MxS    |
| Velocidad Max Alcanzada             | 8,79 MxS |

## HISTORIAL DE DISTANCIAS RECORRIDAS , DIVIDIDAS MINUTOS A MINUTOS

### Distancias Mtrs frente a minuto a minuto Real

