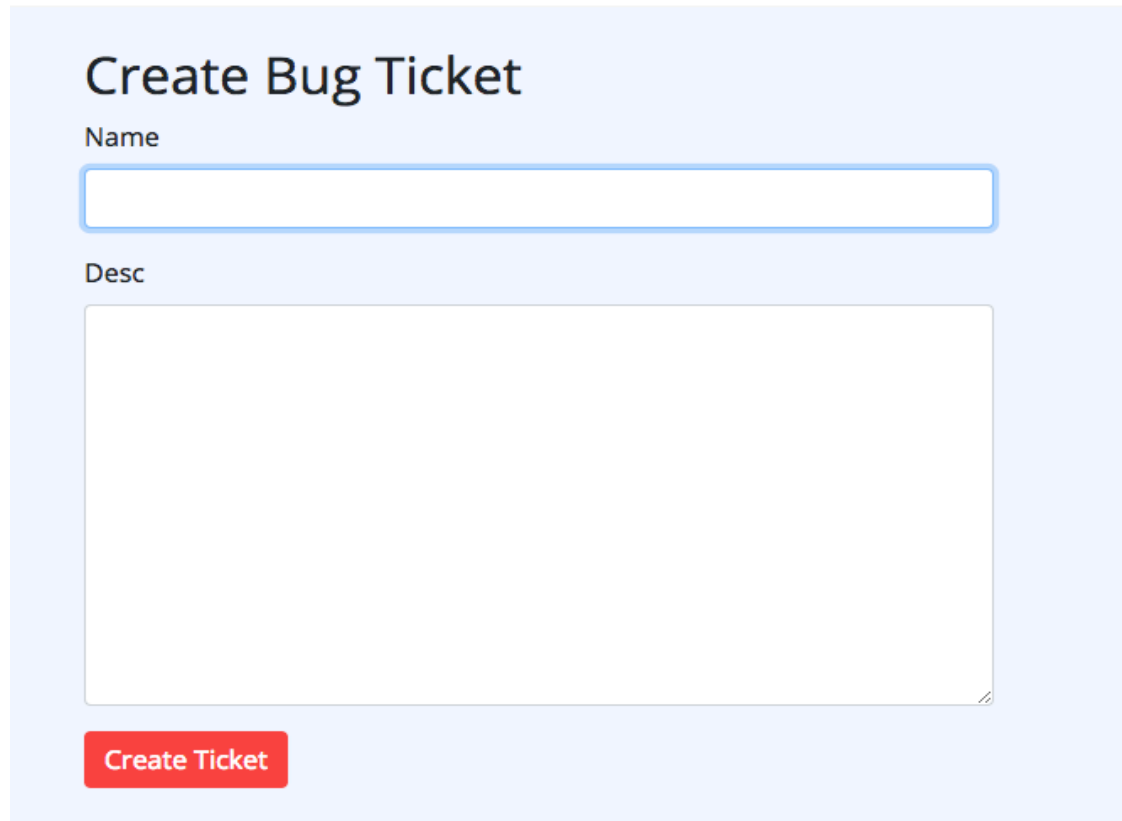


Form Testing

Create Bug Ticket

Action: Leave both fields blank
Expected: Form validation
Result: Form validation



The screenshot shows a web form titled "Create Bug Ticket" on a light blue background. Below the title, there are two input fields: "Name" (a single-line text box) and "Desc" (a multi-line text area). At the bottom left of the form, there is a red button with the text "Create Ticket".

Action: Leave one field blank but fill in the other
Expected: Form validation
Result: Form validation

Create Bug Ticket

Name

Desc

Create Ticket

Action: Fill form correctly
Expected: Directed to the Bugs page with the new bug at the top.
Result: Directed to the Bugs page with the new bug at the top.

Unitracker [Home](#) [Bugs](#) [Features](#) [Donat](#)

Bugs

Create Ticket

Name: A - Z

C

Name:	Description:	Status:	
Testing	Testing	todo	<p>View</p>


Donate

Action: Leave all fields blank
Expected: Form validation
Result: Form validation

Payment Details

Donation

Credit card number

 Please fill in this field.

Security code(CVV)

Month

Year

[Submit Payment](#)

Action: Leave credit card blank

Expected: Form validation

Result: Form validation

Payment Details

Could not find payment information

Donation

Credit card number

Security code(CVV)

Month

Year

Submit Payment

Action: Enter a month date from the past (therefore invalid)

Expected: Form validation

Result: Form validation

Payment Details

Your card's expiration month is invalid.

Donation

Credit card number

Security code(CVV)

Month

Year

Submit Payment

Action: Fill form correctly
Expected: Donation accepted
Result: Donation accepted

Payment Details

Your card's expiration month is invalid.

Donation

125

Credit card number

4242424242424242

Security code(CVV)

Month

9

Year


2018

Submit Payment

You have successfully donated, thank you!



Unitracker is a web app to allow users to report bugs, request features and view the details of each ticket.



New Comment (on ticket)

Action: Leave field blank and click add comment
Expected: Form Validation
Result: Form Validation

New comment

Comment

Add Comment



Please fill in this field.

