



# <01>E TIGERS

## ROUND 2

[ROUND SPAN: JUNE 1 TO JUNE 10]

### SUBMISSION DETAILS FOR ROUND 2

LOGIN TO YOUR PROFILE FROM OUR WEBSITE AND GO TO  
ROUND 2 SUBMISSION AND FOLLOW THE BELOW STEPS

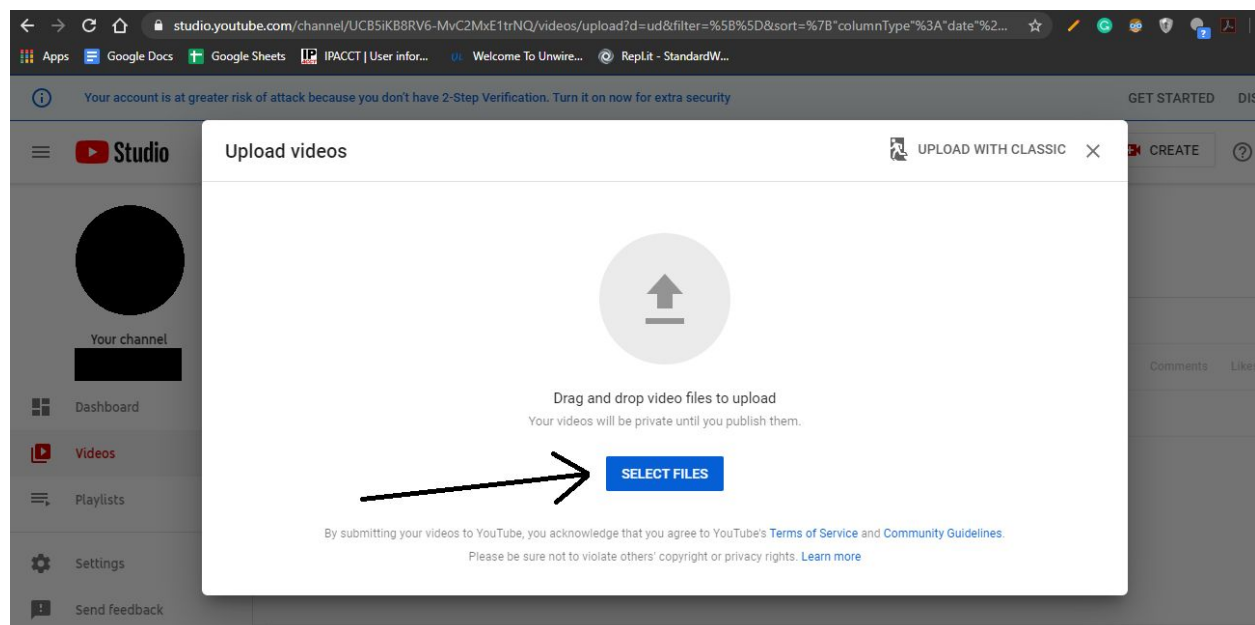
A mockup of a 'Profile Login' form. On the left, there is a circular graphic containing a laptop icon with a person silhouette on its screen, surrounded by small colored dots (blue, green, orange). To the right of this graphic, the text 'Profile Login' is displayed. Below it are two input fields: 'Username' with an envelope icon and 'Password' with a lock icon. At the bottom is a green 'LOGIN' button.

1. You have to **edit the PPT template** provided by us. For example, if you chose two problem statements, then you have to create two ppts.

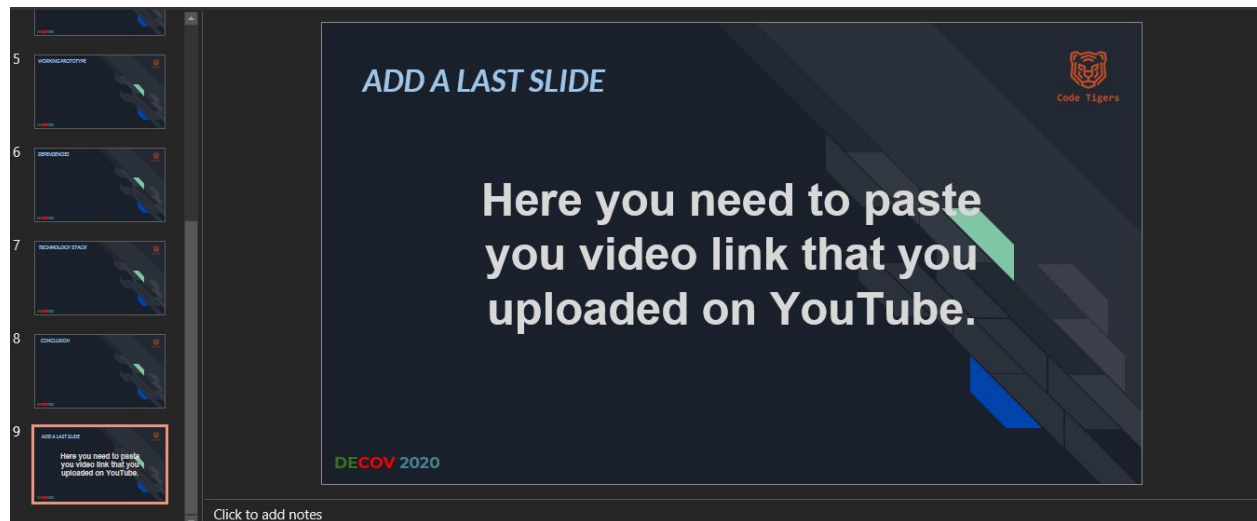


our ppt template

2. You have to make **separate videos out of the presentations** explaining your application and upload it on **Youtube**. For example, if you chose two problem statements, then you have to create two videos from the two ppts.

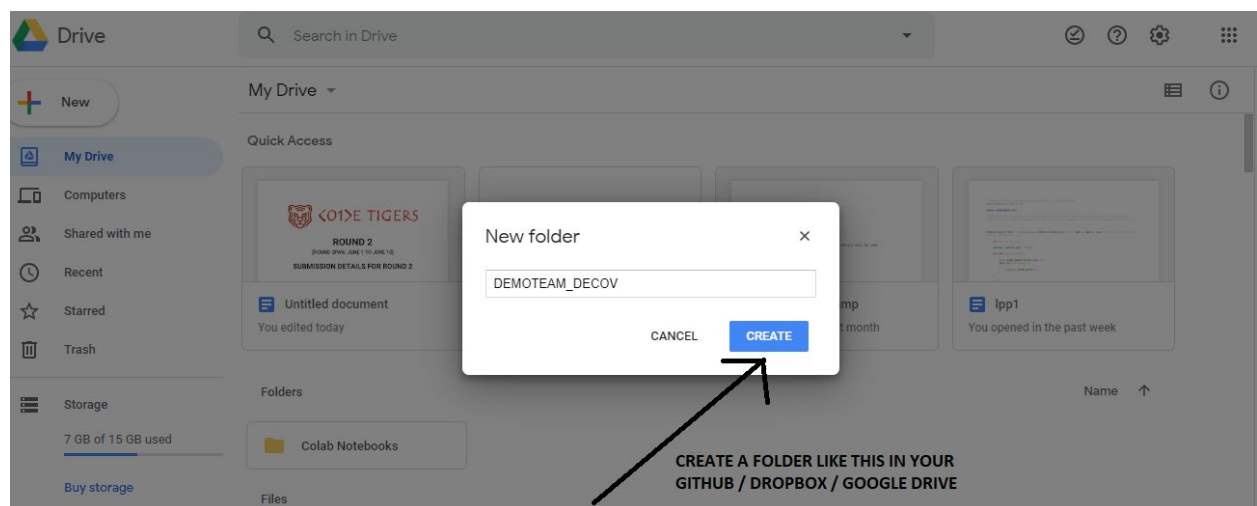


3. **The last slide in your presentation that will contain the youtube video link** with respect to the particular problem statement. Create a new slide after the conclusion slide and paste your youtube video link as instructed in the below image.

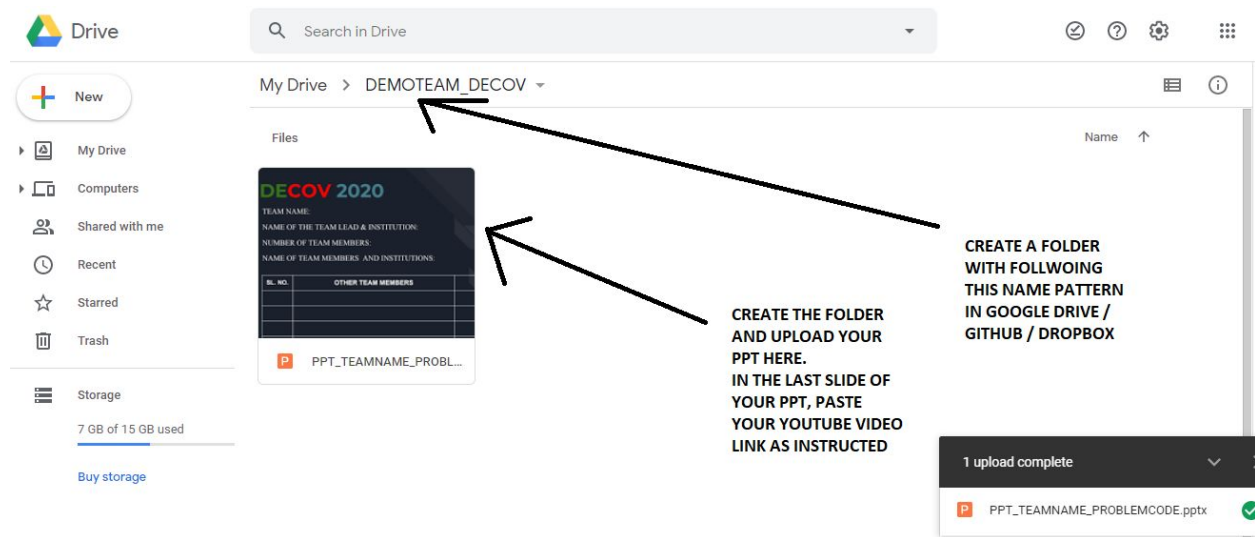


4. Upload the presentation/presentations in a folder in **Google Drive / GitHub / Dropbox** and submit the link in the input field ('Enter Folder Link') in the Profile Second under the Second Round.

#### STEP1: CREATING FOLDER IN GOOGLE DRIVE / GITHUB / DROPBOX



## STEP2: UPLOADING THE PPT IN THE FOLDER IN GOOGLE DRIVE / GITHUB / DROPBOX



## STEP3: COPYING THE FOLDER LINK AND PASTING IN ROUND 2 FORM IN PROFILE.

- Folder Name Format: TEAMNAME\_DECOV e.g. DEMOTEAM\_DECOV.
- PPT Name Format: PPT\_TEAMNAME\_PROBLEMCODE e.g. PPT\_DEMOTEAM\_CTCC101.

Round 2

Submission will start from 1st June

Your Unique Id (Provided By Us)

**WRITE YOUR UNIQUE ID HERE THAT WE PROVIDED**

Enter your Folder Link

Create a folder in Google Drive/Github/Dropbox that contains the Presentation and Upload the folder link in the input field.

SUBMIT

PPT / PPTs (IN WHICH THE LAST SLIDE / SLIDES WILL BE THE RESPECTIVE YOUTUBE VIDEO LINK/LINKS, PASTE THAT GOOGLE DRIVE / DROPBOX / GITHUB LINK HERE)

For example, if you have three problem statements then you have three ppts, upload it in a folder named '**TEAMNAME\_DECOV**' and upload that folder link with the above-mentioned process.

5. Folder Name Format: **TEAMNAME\_DECOV**  
e.g. DEMOTEAM\_DECOV

6. PPT Name Format: **PPT\_TEAMNAME\_PROBLEMCODE**  
e.g. PPT\_DEMOTEAM\_CTCC101

## FAQs ON SECOND ROUND

### 1. Where do I need to upload my video?

You need to upload the video on Youtube. The process is described in the above section. You need to make the video public.

### 2. Should I need to upload my Code in Drive / DropBox / Github?

No, in this round you need to upload only your PPT / PPTs where the last slide will be the youtube video link.

### 3. What is the deadline for Round 2?

Round 2 will end on 23:59:59 June 10, 2020, within this time you need to complete second-round requirements.

Best of luck to all the teams for the Second Round. We hope this document will help you guide through the submission process in Round 2.

Regards,  
Team Code Tigers.

For any further query, you can mail us at  
[codetigers@codetigers.net](mailto:codetigers@codetigers.net) / [support@codetigers.org](mailto:support@codetigers.org)

Github: <https://github.com/code-tigers>

Facebook: <https://www.facebook.com/TIGCodeTigers>

Instagram: <https://www.instagram.com/codetigers/>

Twitter: [www.twitter.com/code\\_tigers](http://www.twitter.com/code_tigers)

LinkedIn: [www.linkedin.com/company/code-tigers/](http://www.linkedin.com/company/code-tigers/)

Blog Channel: <https://codetigers.netlify.app/>

Forum: <https://codetigers.org/forum.codetigers.org/index.php>