

Credit Card Transaction Report

Revenue

55M

Total Interest

8M

Amount

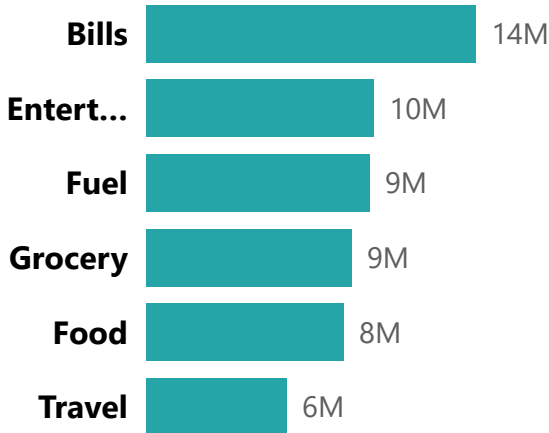
45M

Count

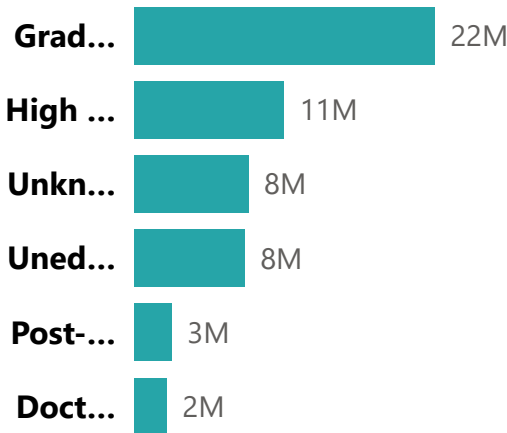
656K

card_category	Revenue	Sum of Interest_Earned	Sum of Annual_Fees
Blue	4,61,39,397.74	6495888	2685635
Silver	55,86,332.28	812081	187505
Gold	24,54,072.16	373784	56210
Platinum	11,35,608.05	161629	20665
Total	5,53,15,410.23	7843382	2950015

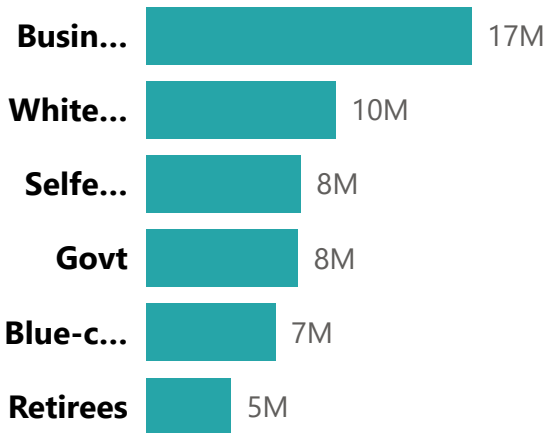
Revenue by Expenditure Type



Revenue by Education



Revenue by Customer Job



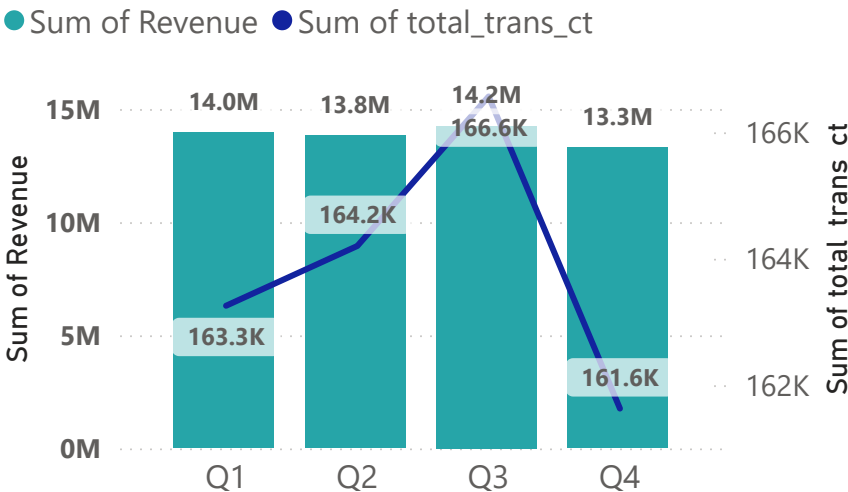
Q4

Q3

Q2

Q1

QTR Revenue and total trans count



week_start_date

All

F

M

Med

Low

High

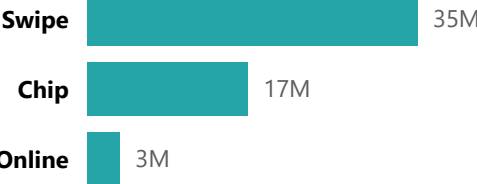
Silver

Blue

Gold

Platinum

Revenue by Use Chip



Customer Acq Cost

