

# Credit Card Transaction Report

Q4

Q3

Q2

Q1

Week Start Date

All

F

M

zipcode

All

Revenue

55M

Interest

8M

Amount

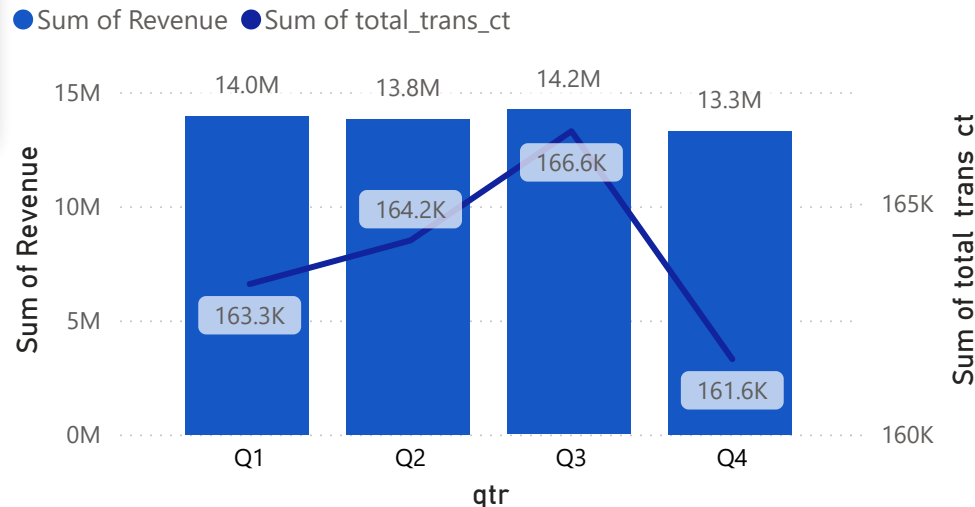
45M

Count


656K

card_category	Sum of Revenue	Sum of total_trans_amt	Sum of interest_earned
Blue	46,139,397.74	36957875	6,495,887.74
Gold	2,454,072.16	2024078	373,784.16
Platinum	1,135,608.05	953314	161,629.05
Silver	5,586,332.28	4586746	812,081.28
Total	55,315,410.23	44522013	7,843,382.23

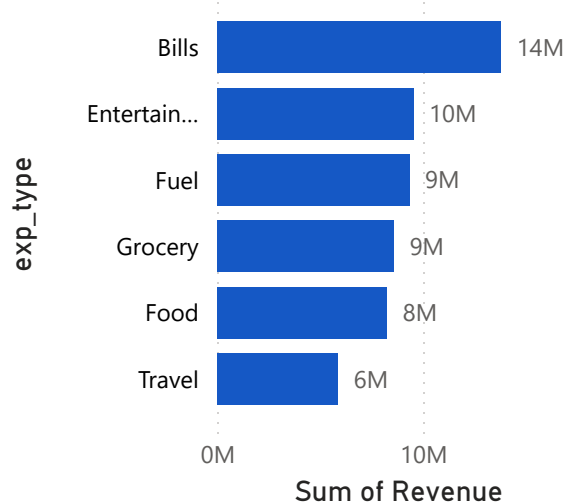
Sum of Revenue and Sum of Total Transaction



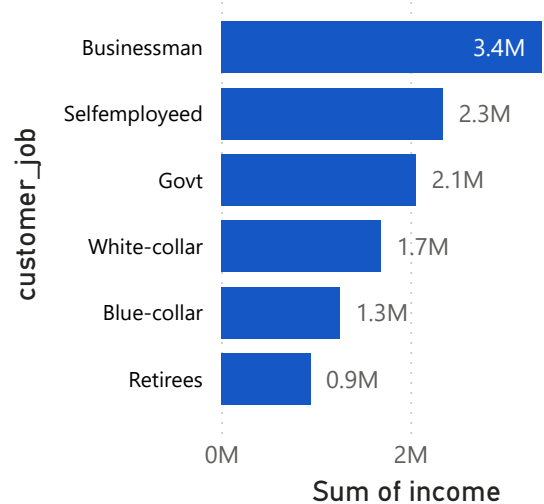
Sum of Revenue by use\_chip



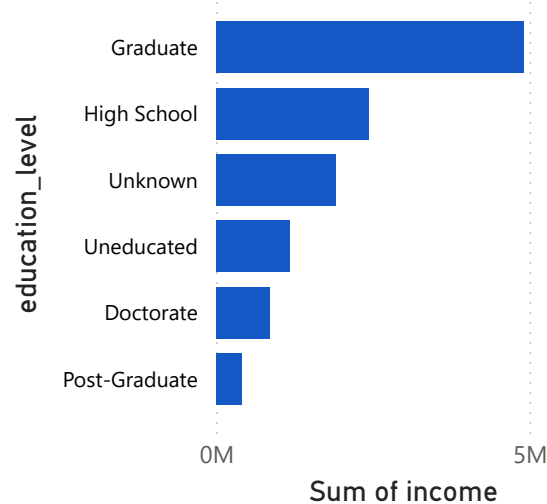
Sum of Revenue by exp\_type



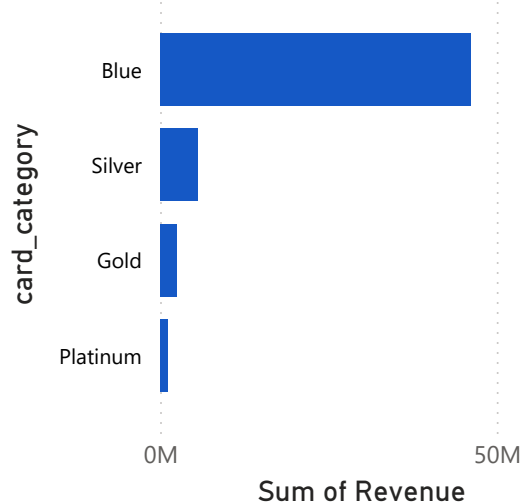
Sum of income by customer\_job



Sum of income by education\_level



Sum of Revenue by card\_category



# Credit Card Customer Report

40-50

50-60

30-40

Week Start Date

All

C\_Age

8513

Income

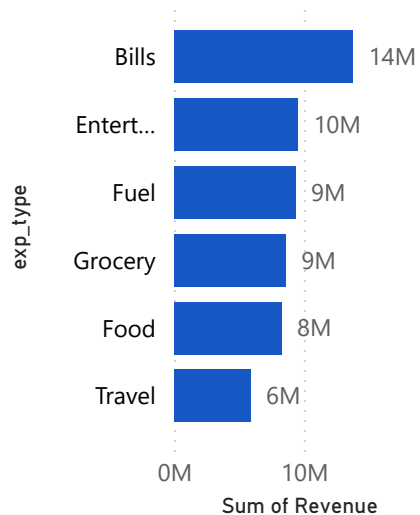
12M

CSS

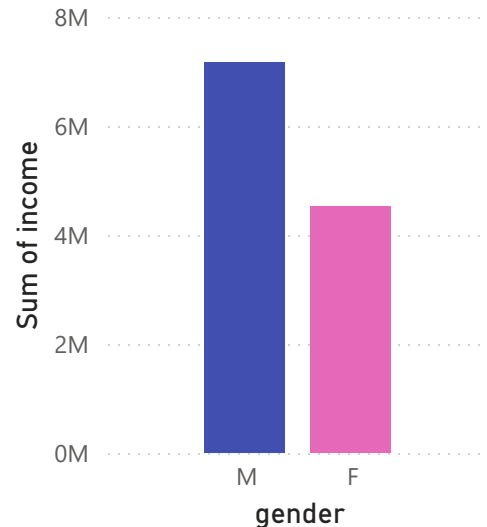
646

IncomeGroup	AgeGroup	marital_status	Sum of dependent_count	Sum of income
Low	40-50	Married	55	379648
Low	40-50	Single	46	319599
High	40-50	Married	42	1801060
High	50-60	Married	30	1596971
Total			449	11685344

Sum of Revenue by exp\_type



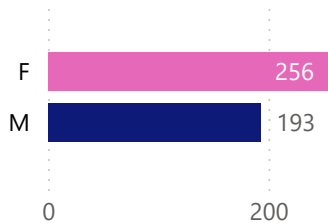
Sum of income by gender



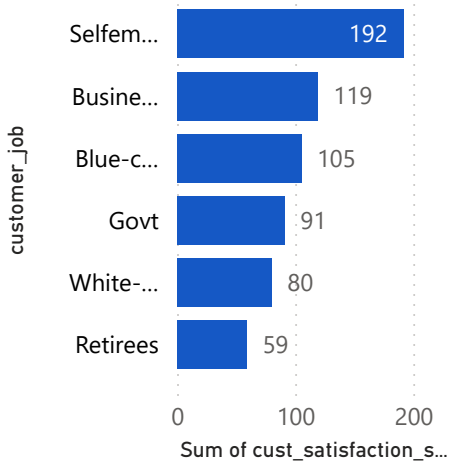
zipcode

All

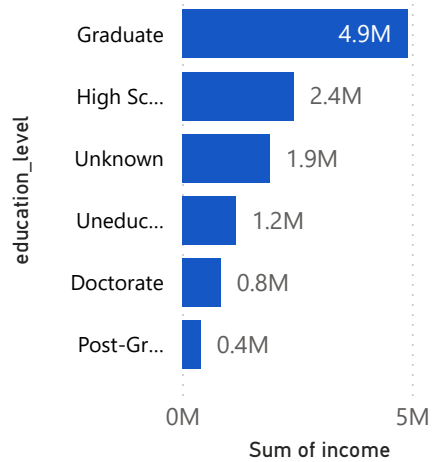
Sum of dependent\_count by gender



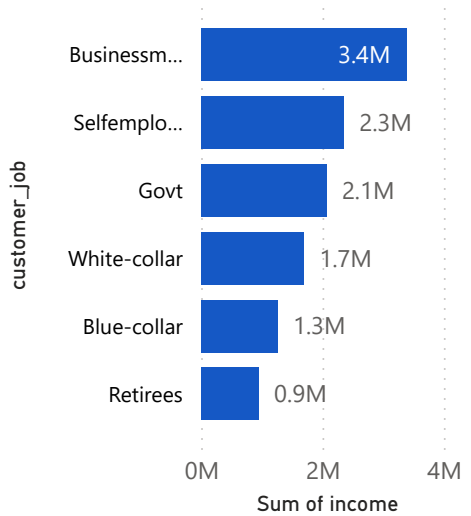
Sum of cust\_satisfaction\_score by customer\_job



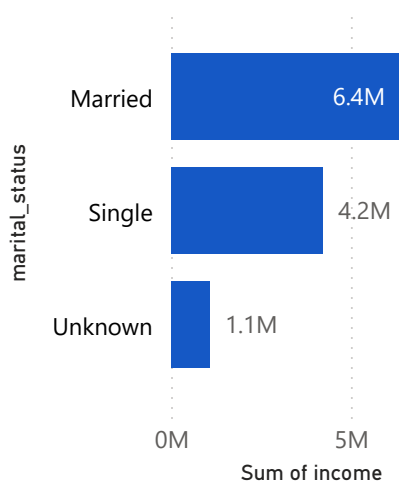
Sum of income by education\_level



Sum of income by customer\_job



Sum of income by marital\_status



Sum of income by AgeGroup

