

# Analysis of Crypto Currency Growth in last 5 year

37.68M

Sum of High

35.34M

Sum of Low

36.60M

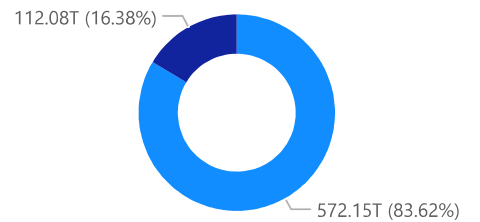
Sum of Close

36.54M

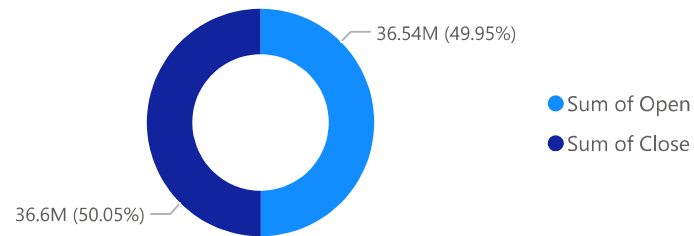
Sum of Open

Symbol	Sum of Volume
USDT	4,49,34,05,75,50,152.88
BTC	3,26,20,84,50,08,556.73
ETH	1,52,43,24,50,57,259.63
LTC	38,42,99,07,08,589.97
XRP	36,46,04,59,99,232.97
EOS	27,68,40,37,88,337.54
TRX	13,16,75,33,84,895.43
ADA	12,27,55,67,76,052.64
<b>Total</b>	<b>11,20,81,88,77,69,518.90</b>

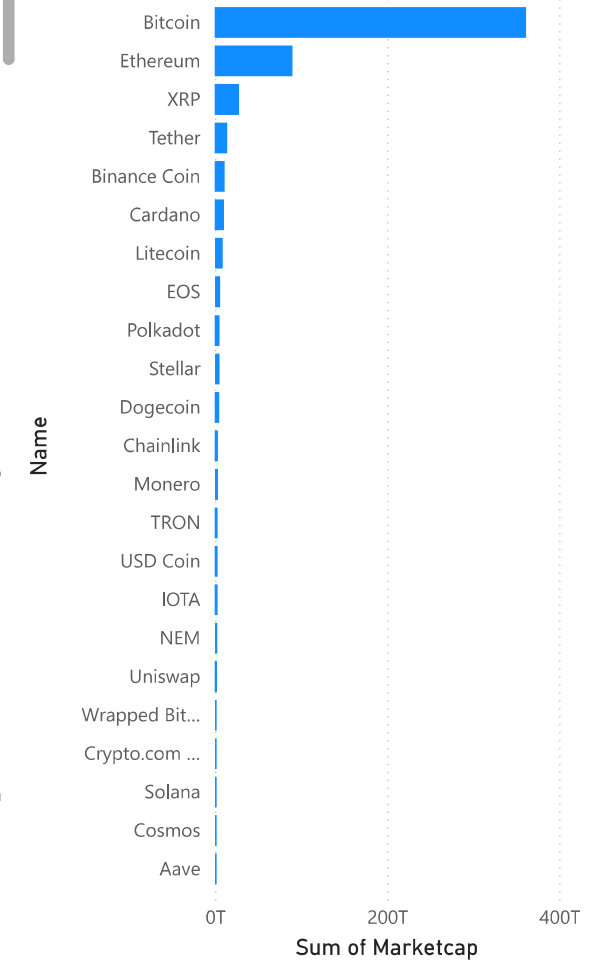
Sum of Marketcap and Sum of Volume



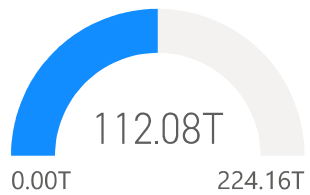
Sum of Open and Sum of Close



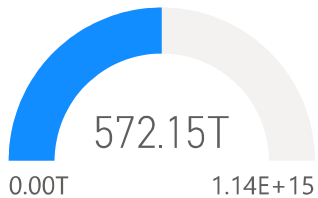
Sum of Marketcap by Name



Sum of Volume



Sum of Marketcap



Year, Month, Day

- ☐ 2013
- ☐ 2014
- ☐ 2015
- ☐ 2016
- ☐ 2017
- ☐ 2018
- ☐ 2019
- ☐ 2020
- ☐ 2021