

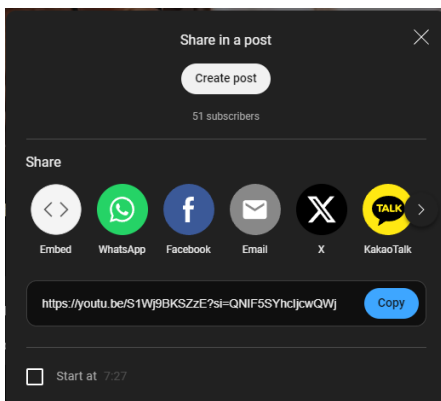
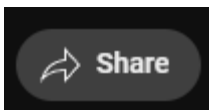
Step 1: Find the Video

Go to YouTube and search for the video you want to embed.




Step 2: Access Video Share Options

Click on the "Share" button below the video player to access the sharing options.



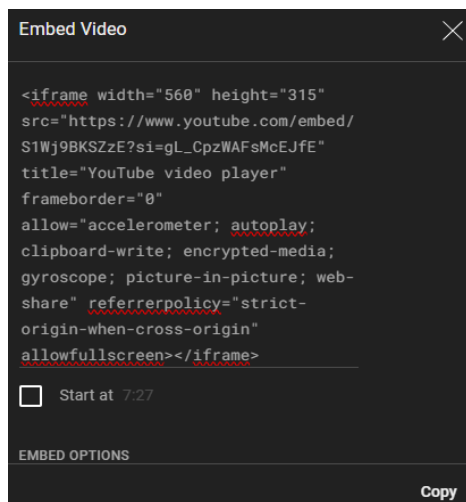
Step 3: Choose Embed Option

Click on the "Embed" option from the sharing menu.



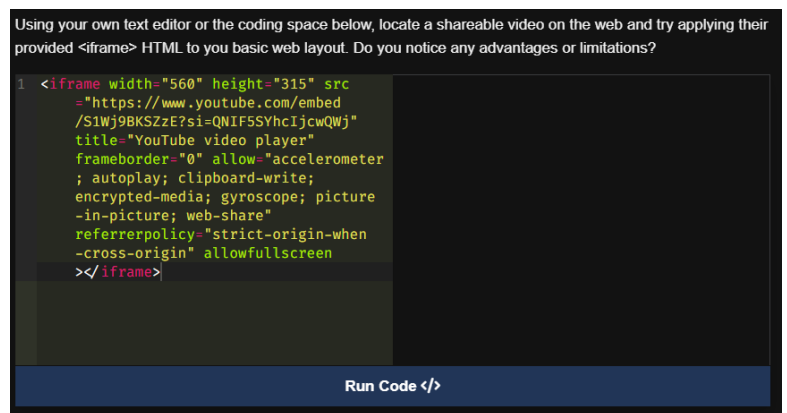
Step 4: Copy Embed Code

Copy the provided embed code for the video.



Step 5: Paste Embed Code into Website

Paste the copied embed code into the HTML code of your website at the desired location.



Step 6: Save and Preview

Save the changes to your website and preview it to ensure the video is embedded correctly.

