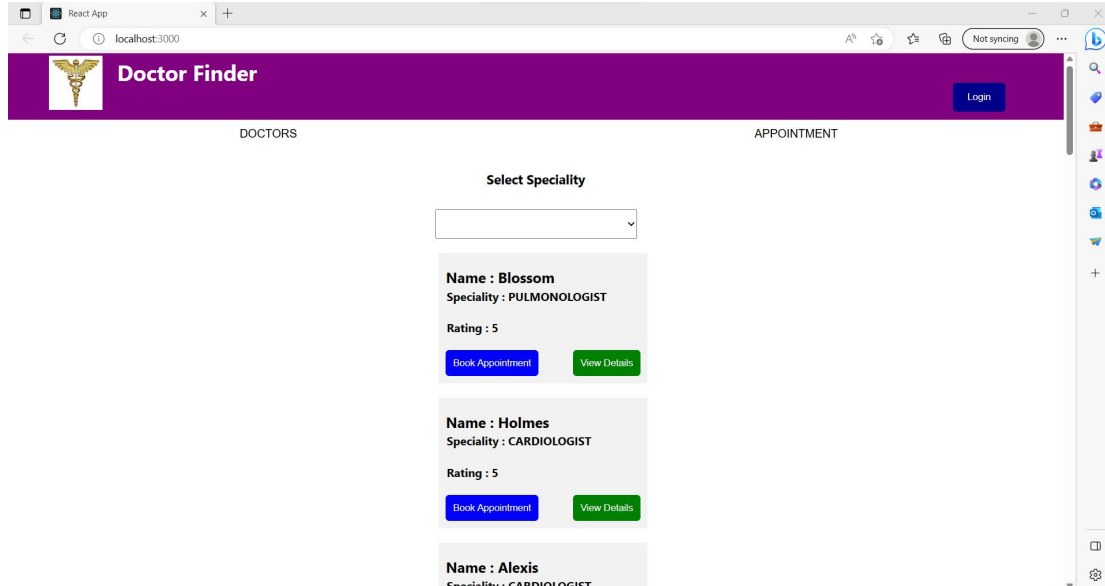
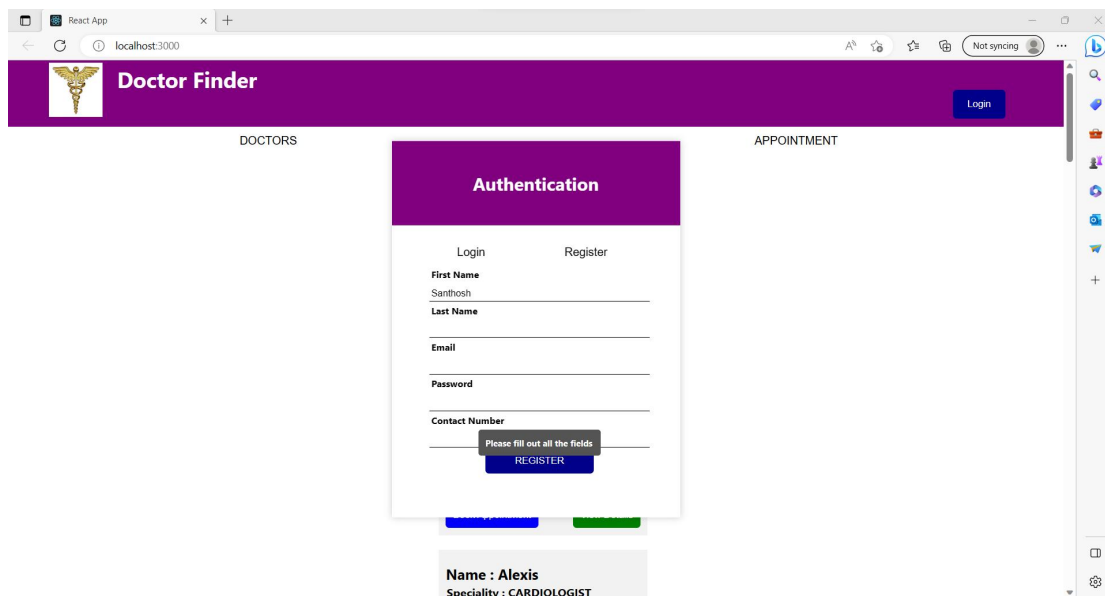


# Book-My-Consultation-UI

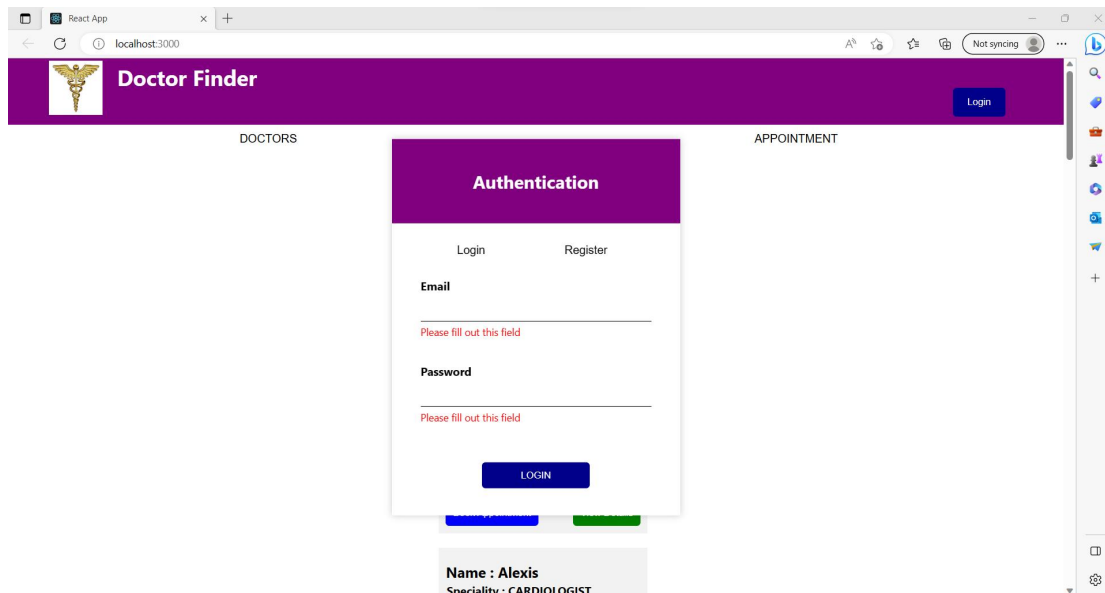
Home Page:



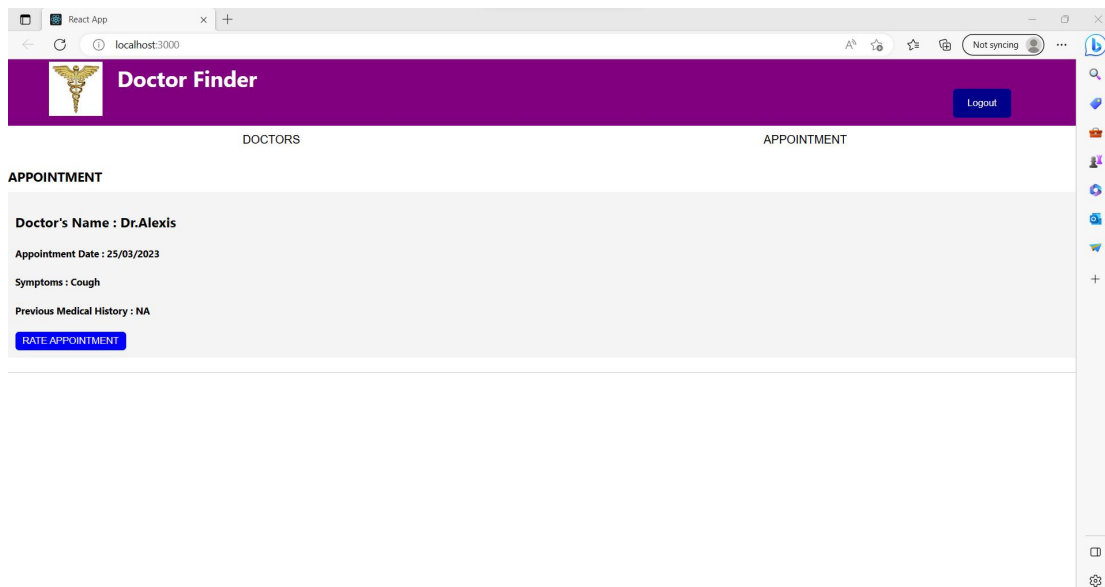
Register Page:



Login Page:



Appointment Page:



Book Appointment:

The screenshot shows a web browser window with the URL 'localhost:3000'. The page has a purple header with a logo and the text 'Doctor Finder'. A 'Login' button is in the top right. A modal form titled 'Book an Appointment' is centered. The form contains the following fields: 'Doctor's Name' (Blossom), 'Appointment Date' (11-05-2023), 'Time Slot' (19:41), 'Medical History' (NA), and 'Symptoms' (Cough). A 'Book Appointment' button is at the bottom of the form. At the bottom of the page, a footer shows 'Name : Alexis' and 'Speciality : CARDIOLOGIST'.

React App

localhost:3000

Not syncing

Doctor Finder

Login

Book an Appointment

Doctor's Name  
Blossom

Appointment Date  
11-05-2023

Time Slot  
19:41

Medical History  
NA

Symptoms  
Cough

Book Appointment

Name : Alexis  
Speciality : CARDIOLOGIST

Doctor based on speciality page:

The screenshot shows the 'Select Speciality' page in the Doctor Finder app. The page has a purple header with the 'Doctor Finder' logo and a 'Login' button. Below the header, there are two tabs: 'DOCTORS' and 'APPOINTMENT'. The 'Select Speciality' section features a dropdown menu with 'Pulmonology' selected. Below the dropdown, there are two doctor profiles. The first profile is for 'Blossom', a 'PULMONOLOGIST' with a 'Rating : 5'. It has 'Book Appointment' and 'View Details' buttons. The second profile is for 'Ocean', also a 'PULMONOLOGIST' with a 'Rating : 5', and it also has 'Book Appointment' and 'View Details' buttons.

React App

localhost:3000

Not syncing

Doctor Finder

Login

DOCTORS

APPOINTMENT

Select Speciality

Pulmonology

Name : Blossom  
Speciality : PULMONOLOGIST  
Rating : 5  
Book Appointment View Details

Name : Ocean  
Speciality : PULMONOLOGIST  
Rating : 5  
Book Appointment View Details

View details page:

