

# Email Analysis Dashboard

Seniority

Select all

Department

Select all

Number of Mails

1,132

Positive Mails

353

Neutral Mails

660

Negative Mails

119

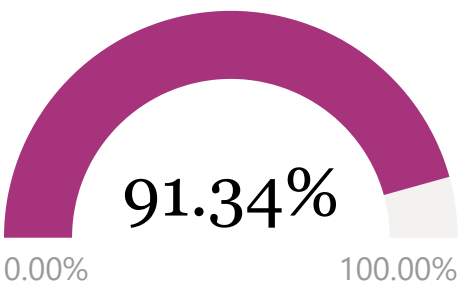
Number of Employees

47

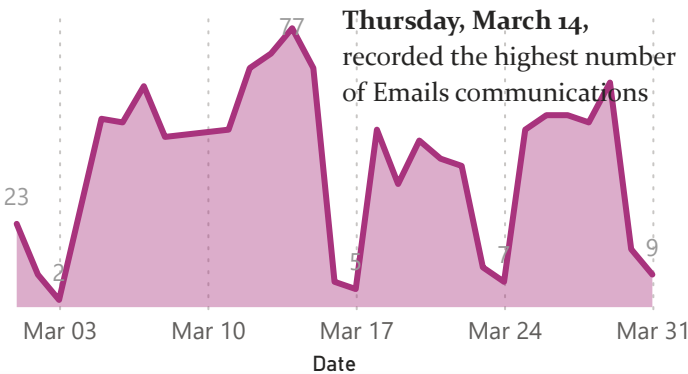
Number of Departments

9

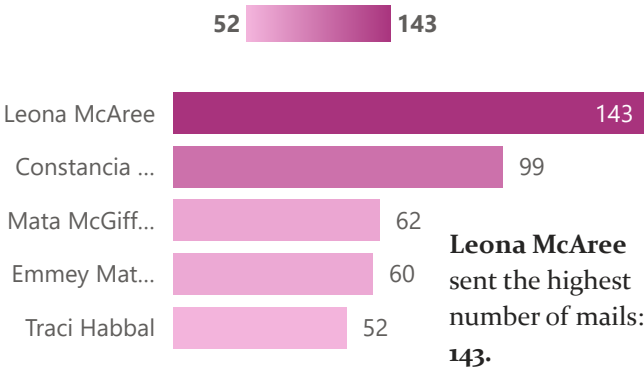
## Open Rate



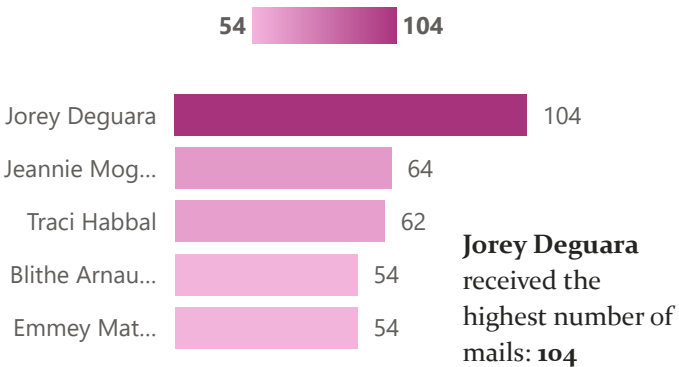
## Email Volume Over The Month



## Top Email Senders



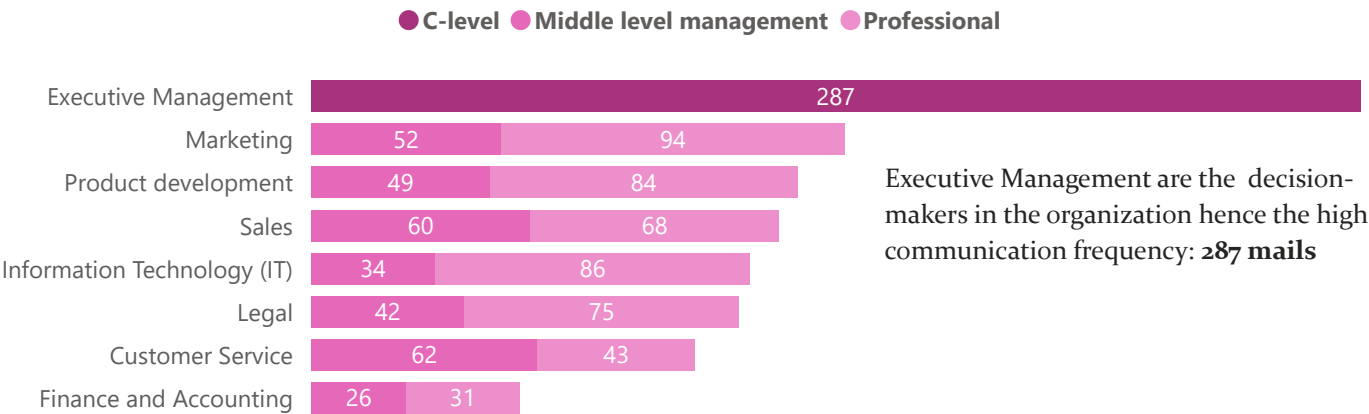
## Top Email Receivers



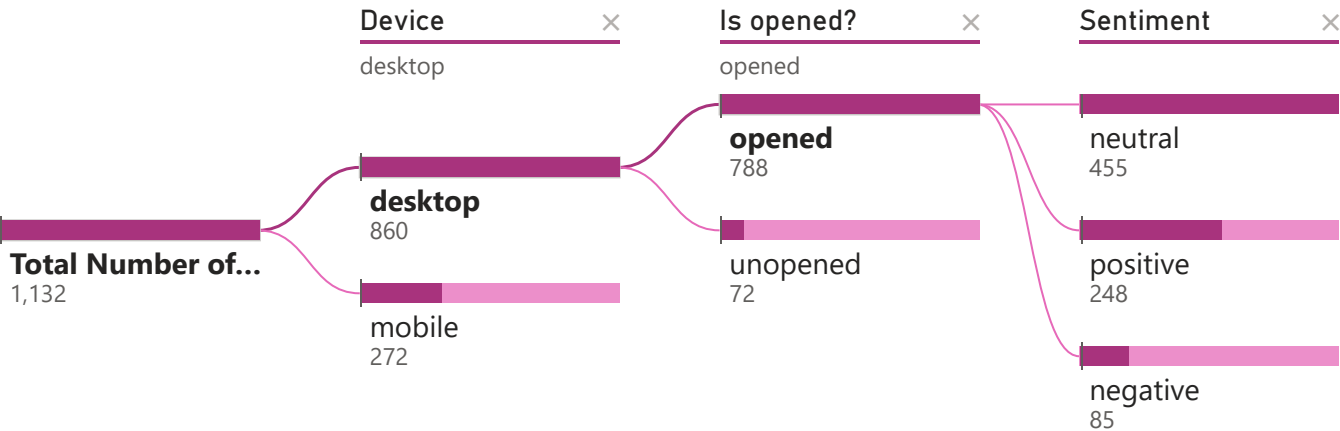
| Email topic         | Positive Mails | Neutral Mails | Negative Mails | Total Number of Emails |
|---------------------|----------------|---------------|----------------|------------------------|
| Sales and Marketing | 40             | 82            | 9              | 131                    |
| Project Updates     | 38             | 65            | 11             | 114                    |
| Operational Issues  | 32             | 72            | 14             | 118                    |
| Meeting Scheduling  | 37             | 78            | 11             | 126                    |
| Legal Matters       | 33             | 75            | 20             | 128                    |
| Total               | 180            | 372           | 65             | 617                    |

Sales and Marketing, followed by Legal Matters tops the Email communication topics with 131 and 126 respectively

## Email Volume Across Departments



## Email Performance by Device and Sentiment



More Emails are opened by Desktop Devices and they also have a high number of Neutral sentiment.

Mobile Devices also recorded opened Emails with high Neutral sentiment

## Emails Sentiment

