
ABSTRACT

This research paper presents the development of an innovative online travel portal designed to offer users a seamless and convenient travel planning and booking experience. Using the MERN stack (MongoDB, Express.js, React, and Node.js), this application integrates robust functionalities including booking services, secure transactions, rating and reviews, transportation options, and accommodations. Geolocation services and emergency service access are also incorporated to enhance user experience. This paper details the design, implementation, and deployment of Wanderlust, and discusses the technology stack, architecture, key features, and challenges faced during development.

1. Introduction:

Vision and Purpose

Traveling has become an integral part of modern life, necessitating the need for efficient and user-friendly travel planning tools. The Wanderlust app aims to revolutionize the travel industry by providing an all-encompassing travel portal that addresses the diverse needs of travelers. This paper explores the development of Wanderlust using the MERN stack, emphasizing the app's core features, target audience, and development timeline.

2. History and Development of Online Travel Agencies

The history of online travel agencies (OTAs) dates back to the mid-1990s with the advent of the internet. Initially, travel booking was handled primarily by traditional travel agencies and through direct communication with airlines and hotels. The first notable shift came with the launch of online platforms like Travelocity in 1996, followed by Expedia in 1996 and Priceline in 1998. These platforms revolutionized the travel industry by providing users with the ability to compare prices and book travel services online.

As internet accessibility grew, so did the number of OTAs. The early 2000s saw the emergence of platforms such as Orbitz and Kayak, which further simplified travel planning by aggregating search results from multiple airlines, hotels, and car rental services. This era also marked the beginning of user-generated content with websites like TripAdvisor, allowing users to read reviews and ratings before making booking decisions.

The evolution continued with the integration of mobile technology in the 2010s, enabling travelers to plan and book trips on-the-go. Companies like Airbnb disrupted the traditional accommodation market by offering unique lodging options. Today, OTAs offer comprehensive services, including dynamic packaging, real-time updates, and personalized recommendations, significantly enhancing the user experience.

MERN-Flight-Booking-Application

A complete flight booking application made using MERN Stack (MongoDB, Express js, React js, Node js)

The Flight ticket booking app is composed of the following Features:

Front-End

- Sign-In & Sign-Up Pages.
- Uses Token based system, so only registered users can access the website passport js.
- Password hashing using passport js.
- Has a profile page, which will display all information about the signed in user.
- List of cities for users to choose from (starting city & destination city).
- Getting list of flights of different airlines with various details.
- Seat selection page has a very user-friendly environment, which also generates dynamic forms for storing data of passengers.
- Has a Confirmation page, which gets a debit card data using react-credit-cards. This version of the application does not include handling the payment process.
- Final page has a boarding pass displaying component, it displays all passenger data and also generates a random number as a transaction ID.
- Ticket Cancellation page will cancel the ticket which was booked.
- Also has an integrated ai chatbot

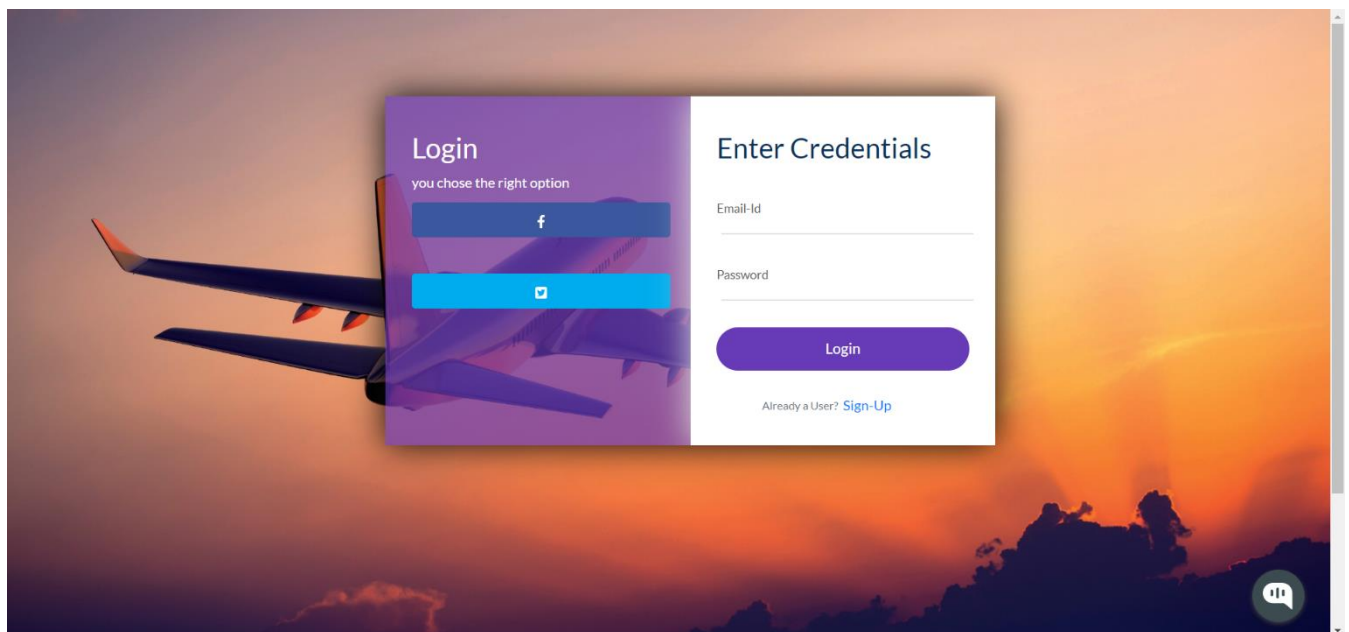
Back-End

- Uses Express js based application for the backend process.
- Uses MongoDB atlas for storing the collections.
- Uses passport js for authenticating user and token-based system.
- Uses passport js for hashing the password before sending the data to the cloud.
- This version does not support dynamic seat data being stored from cloud.

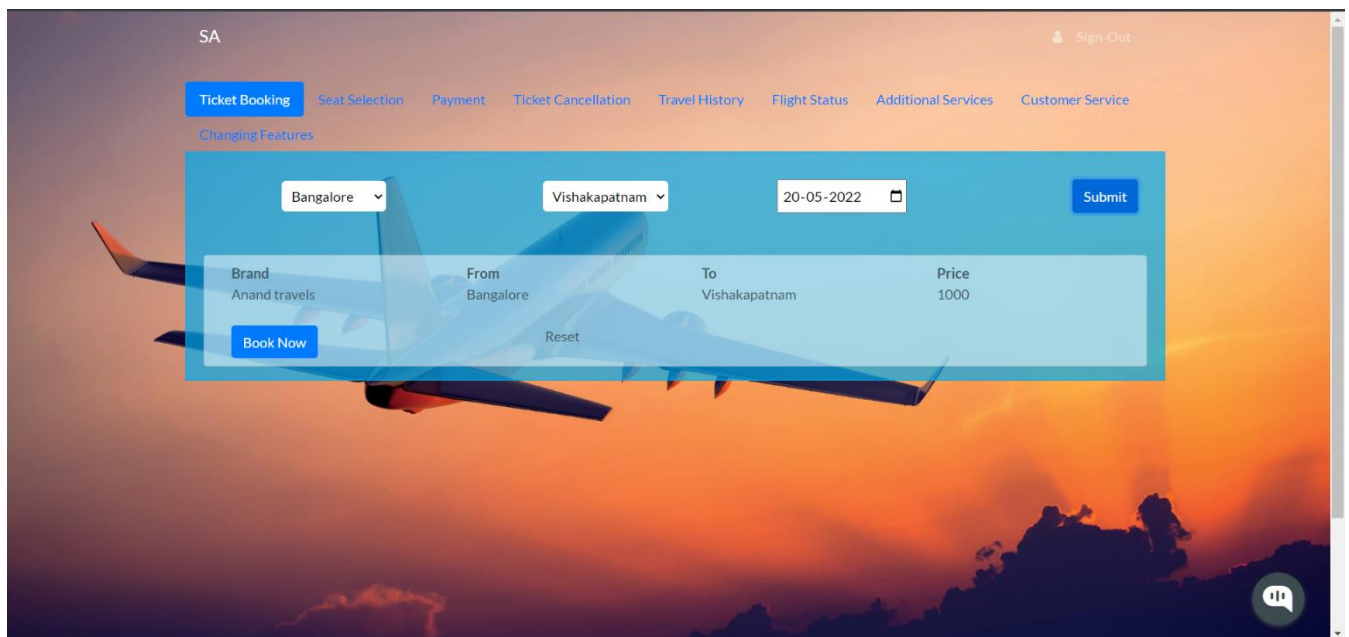
Screenshots: Landing Page:



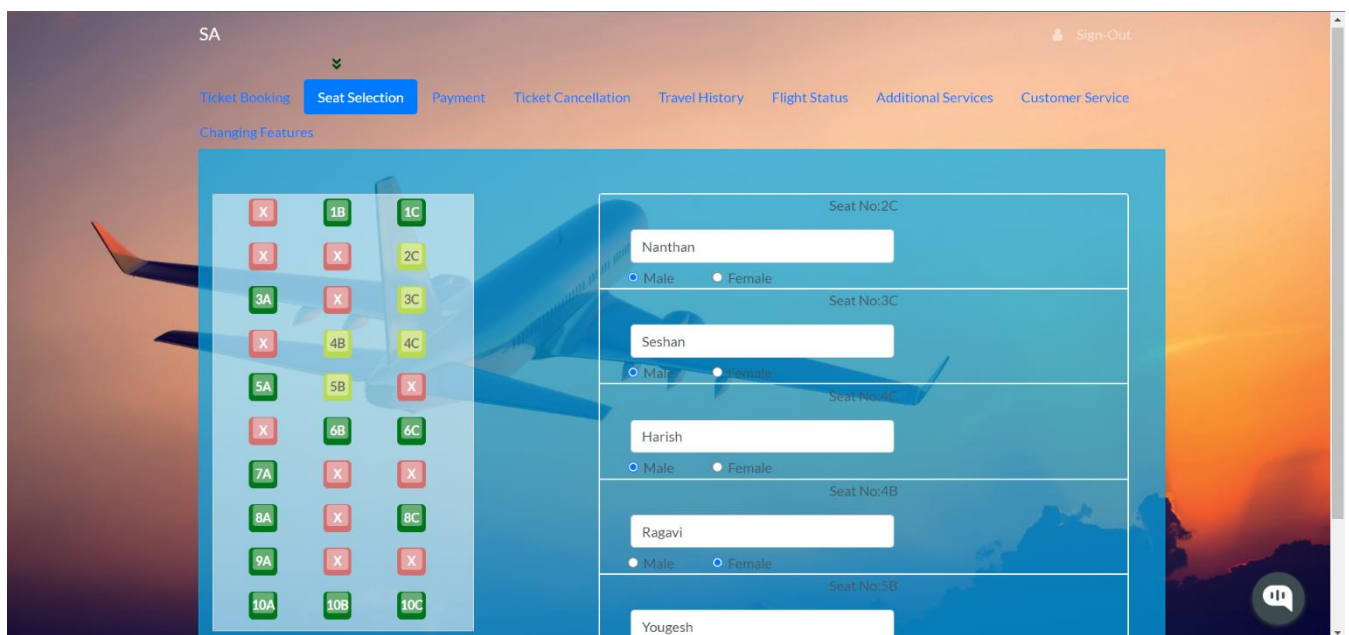
Signing In Page:



Flight Selection Page:



Seat Selection Page:




Payment & Confirmation Page:

[Ticket Booking](#) [Seat Selection](#) [Payment](#) [Ticket Cancellation](#) [Travel History](#) [Flight Status](#) [Additional Services](#) [Customer Service](#)

Changing Features

ENTER CREDIT CARD DETAILS



.....

YOUR NAME HERE

valid thru
/

Swadeshi Airlines

BOOKING DETAILS

Username

Date

2022-05-20

From

Bangalore

To

Vishakapatnam

Passengers

Seat No

Nanthan

2C

Seshan

3C

Harish

4C

Ragavi

4B

Yougesh

5B

Ticket price

5000

Ticket Cancellation Page:

[Ticket Booking](#) [Seat Selection](#) [Payment](#) [Ticket Cancellation](#) [Travel History](#) [Flight Status](#) [Additional Services](#) [Customer Service](#)

Changing Features

SWADESHI AIRLINES

BOOKED TICKET DETAILS

Date

2022-05-20

From

Bangalore

To

Vishakapatnam

Passengers

Seat No

Nanthan

2C

Seshan

3C

Harish

4C

Ragavi

4B

Yougesh

5B

Ticket price

5000

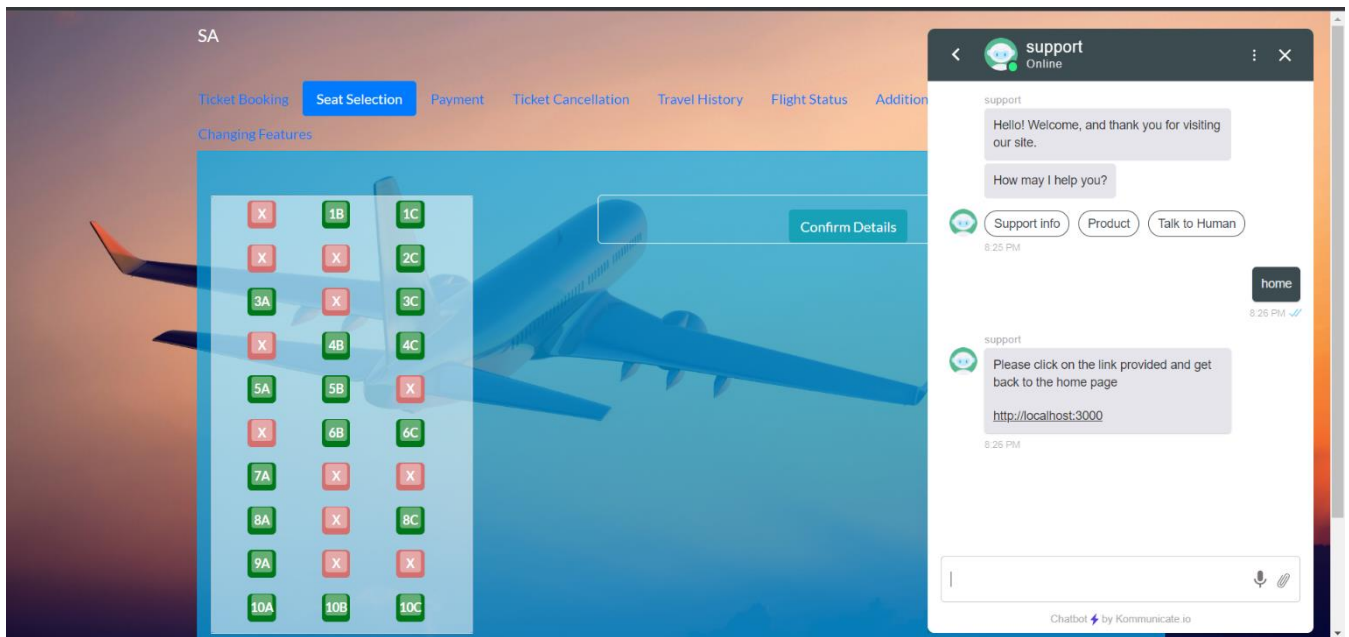
Tax

+150

Total Price

5150

Integrated AI Chatbot:



3. Comparative Analysis of Existing Travel Portals

To understand the current landscape of travel portals, it is essential to compare existing platforms based on key features, user experience, and technological integration.

1. **Expedia:** One of the largest OTAs, Expedia offers extensive travel services, including flights, hotels, car rentals, cruises, and vacation packages. The platform is known for its robust search functionality and user-friendly interface. Expedia's mobile app further enhances the user experience by providing real-time updates and easy booking options.
2. **Booking.com:** Renowned for its extensive inventory of accommodations, Booking.com provides a seamless booking experience with a focus on hotels, apartments, and vacation rentals. The platform's strength lies in its detailed property descriptions, user reviews, and flexible cancellation policies.

3. **Airbnb:** Unlike traditional OTAs, Airbnb focuses on unique and local lodging experiences, offering a wide range of properties from private rooms to entire homes. Its user interface emphasizes community-driven content and hosts' profiles, enhancing the personalization of travel experiences.
4. **TripAdvisor:** Primarily a review site, TripAdvisor has expanded its services to include booking options. It excels in providing detailed user reviews, photos, and ratings for various travel services, helping users make informed decisions.
5. **Kayak:** Known for its metasearch capabilities, Kayak aggregates results from multiple OTAs and direct providers, allowing users to compare prices across different platforms. It also offers tools for tracking flight prices and planning complex itineraries.
6. **Airbnb:** Unlike traditional OTAs, Airbnb focuses on unique and local lodging experiences, offering a wide range of properties from private rooms to entire homes. Its user interface emphasizes community-driven content and hosts' profiles, enhancing the personalization of travel experiences.
7. **TripAdvisor:** Primarily a review site, TripAdvisor has expanded its services to include booking options. It excels in providing detailed user reviews, photos, and ratings for various travel services, helping users make informed decisions.
8. **Kayak:** Known for its metasearch capabilities, Kayak aggregates results from multiple OTAs and direct providers, allowing users to compare prices across different platforms. It also offers tools for tracking flight prices and planning complex itineraries.

Each of these platforms has its strengths, tailored to different aspects of travel planning. While some focus on comprehensive services, others emphasize user-generated content and unique experiences. Understanding these differences is crucial for developing a competitive travel portal like Wanderlust.

5. Technological Advancements in Travel Planning

The travel industry has continuously evolved with technological advancements, significantly enhancing the user experience. Key technological innovations include:

1. **Artificial Intelligence (AI) and Machine Learning (ML):** AI and ML algorithms are used to provide personalized recommendations, dynamic pricing, and predictive analysis. AI-powered chatbots offer instant customer support, while ML models analyze user behavior to tailor travel suggestions.
2. **Mobile Applications:** The proliferation of smartphones has led to the development of mobile apps that offer on-the-go travel planning and booking. Features like real-time notifications, mobile boarding passes, and location-based services enhance convenience.
3. **Blockchain Technology:** Blockchain is emerging as a tool for secure and transparent transactions. It ensures data integrity and can be used for managing loyalty programs, secure payments, and identity verification.
4. **Augmented Reality (AR) and Virtual Reality (VR):** AR and VR technologies provide immersive travel experiences. Virtual tours allow users to explore destinations before booking, while AR enhances navigation and sightseeing during travel.
5. **Internet of Things (IoT):** IoT devices improve travel convenience through smart luggage, connected vehicles, and smart hotel rooms. These technologies offer a more seamless and personalized travel experience.
6. **Big Data Analytics:** Big data is leveraged to analyze vast amounts of travel data, providing insights into trends, customer preferences, and operational efficiencies. This helps in optimizing marketing strategies and improving customer service.

By incorporating these technological advancements, Wanderlust aims to offer a cutting-edge travel portal that caters to modern travellers' needs.

6. MERN Stack in Modern Web Development

Overview of MongoDB, Express.js, React, and Node.js

The MERN stack is a popular technology stack used for developing modern web applications. It consists of four main components:

1. **MongoDB:** A NoSQL database that stores data in JSON-like documents. MongoDB is known for its flexibility, scalability, and ease of use. It allows developers to build applications that can handle large amounts of unstructured data efficiently.
2. **Express.js:** A minimal and flexible Node.js web application framework. Express.js provides a robust set of features for building web and mobile applications, including routing, middleware support, and template engines. It simplifies the process of building server-side applications.
3. **React:** A JavaScript library for building user interfaces. Developed by Facebook, React allows developers to create reusable UI components and manage the state of complex applications efficiently. Its virtual DOM implementation improves performance by minimizing direct manipulations of the DOM.
4. **Node.js:** A JavaScript runtime built on Chrome's V8 JavaScript engine. Node.js enables server-side scripting, allowing developers to use JavaScript for both client-side and server-side development. Its event-driven architecture makes it suitable for building scalable and high-performance applications.

7. Advantages of Using the MERN Stack for App Development

1. **Single Language:** The MERN stack uses JavaScript for both frontend and backend development, streamlining the development process and enabling full-stack developers to work more efficiently.
2. **Performance and Scalability:** Node.js and MongoDB are designed to handle high traffic and large volumes of data. The non-blocking, I/O of Node.js ensures high performance, while MongoDB's flexible schema supports scalability.
3. **Reusable Components:** React promotes the creation of reusable UI components, which speeds up development and ensures a consistent look and feel across the application.
4. **Rich Ecosystem:** The MERN stack has a vibrant ecosystem with a plethora of libraries, tools, and community support. This makes it easier to find solutions, integrate third-party services, and adopt best practices.
5. **Rapid Development:** The combination of Express.js and Node.js allows for rapid development and prototyping. The middleware architecture of Express.js simplifies the addition of new features and integrations.
6. **SEO-Friendly:** React's server-side rendering capabilities improve the application's search engine optimization (SEO), making it easier for users to discover the app through search engines.

8. Case Studies of Successful MERN Stack Applications

1. **Groupon:** Groupon, a popular deal-of-the-day website, uses the MERN stack to handle its high traffic and provide a seamless user experience. The stack's scalability and performance capabilities are crucial for managing the large number of transactions and user interactions.
2. **WhatsApp Clone:** A project that demonstrates the power of the MERN stack is the development of a WhatsApp clone. This application leverages React for the frontend, Express.js and Node.js for the backend, and MongoDB for real-time messaging and data storage.
3. **Cleverism:** Cleverism, a platform that helps job seekers find employment and career advice, utilizes the MERN stack to manage its user base, content, and interactions. The use of React ensures a responsive and interactive user interface, while Node.js and MongoDB handle the backend operations efficiently.
4. **Netflix Clone:** Another example is the development of a Netflix clone using the MERN stack. This project showcases the stack's ability to handle video streaming, user authentication, and content management, providing insights into building scalable and performant web applications.

9. Methodology

Project Planning, Requirements Analysis, Identifying User Needs and Market Gaps

The first step in developing the Wanderlust app is to identify the needs of potential users and the gaps in the current market. This involves conducting comprehensive market research, including surveys, interviews, and analysis of existing travel portals. Key findings should focus on:

- User pain points with current travel planning and booking processes.
- Features and services that are highly desired but underrepresented in existing platforms.
- Demographic analysis to understand the target audience, including age groups, travel preferences, and tech-savviness.
- Competitive analysis to identify strengths and weaknesses of existing OTAs and how Wanderlust can differentiate itself.

Detailed Requirements Gathering and Analysis

Based on the initial research, detailed requirements should be gathered and analyzed to form the foundation of the app's development. This process includes:

- Functional Requirements: Defining the core features such as booking services, payment integration, review systems, transportation options, and accommodation listings.
- Non-Functional Requirements: Addressing performance, scalability, security, usability, and maintainability aspects of the application.
- Technical Requirements: Identifying the technological stack (MERN) and third-party APIs for integration.
- User Stories: Creating detailed user stories and scenarios to understand how users will interact with the app and what their expectations are.
- Use Case Diagrams: Developing use case diagrams to visualize the interactions between users and the system.

Establishing Project Goals and Milestones

With the requirements in place, project goals and milestones should be established to guide the development process. This includes:

- Defining the project scope and deliverables.
- Setting realistic and achievable deadlines for each development phase, including design, development, testing, and deployment.
- Allocating resources, including team members, tools.

10. Future Work and Enhancements

AI and Machine Learning for Personalized Recommendations

- Recommendation Engines: Develop recommendation engines using machine learning algorithms.
- Collaborative Filtering: Use collaborative filtering to suggest items based on user behavior.
- Content-Based Filtering: Use content-based filtering to recommend similar items.
- User Behavior Analysis: Analyze user behavior to improve recommendations.
- Data Collection: Collect data on user interactions and preferences.

Expanding Services to Include Travel Insurance and Local Guides

- Travel Insurance: Integrate travel insurance options into the booking process.
- Insurance APIs: Use APIs from insurance providers to offer policies.
- Local Guides: Provide access to local guides and tour services.
- Guide Listings: Create a database of local guides and their services.

Enhancing User Engagement through Gamification and Loyalty Programs

- Gamification: Implement gamification elements such as badges, leaderboards, and challenges.
- Reward System: Develop a reward system to incentivize user activity.
- Loyalty Programs: Introduce loyalty programs to retain users.
- Points and Rewards: Allow users to earn points for bookings and activities, which can be redeemed for discounts or special offers.

By focusing on these features and strategies, Wanderlust aims to create a robust, user-friendly, and innovative travel portal that meets the needs of modern travelers. The combination of advanced technology, user-centric design, and comprehensive services will set Wanderlust apart in the competitive travel market.

11. Conclusion

The development of Wanderlust using the MERN stack exemplifies the potential of modern web technologies in creating comprehensive and user- friendly travel solutions. This paper has outlined the key aspects of the project, from conception to deployment, providing insights into the challenges and solutions encountered during the development process. Wanderlust is poised to set new standards in the travel industry by offering an all-in-one solution for travelers.

