

# Credit Card Transaction Report

## Gender

M

F

## Total Revenue

55.3M

## # Transaction Count

656K

## Total Interest Earned

7.8M

## Transaction Amount

44.5M

## Card Type

Card Type	Total Revenue Earned	Interest Earned	#Transaction Count
Blue	\$4,61,39,398	\$64,95,888	581338
Gold	\$24,54,072	\$3,73,784	18224
Platinum	\$11,35,608	\$1,61,629	7490
Silver	\$55,86,332	\$8,12,081	48599
Total	\$5,53,15,410	\$78,43,382	655651

## Quarter Name

Q2

Q3

Q1

Q4

## Income Group Bucket

Medium Income

Low Income

High Income

## Card Category

Silver

Blue

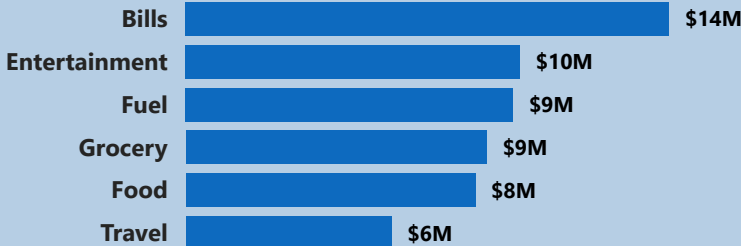
Gold

Platinum

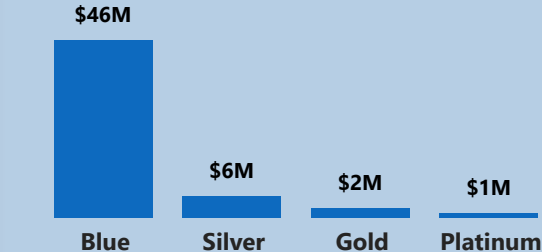
## Week Start Date

All

## Revenue by Expenditure Type

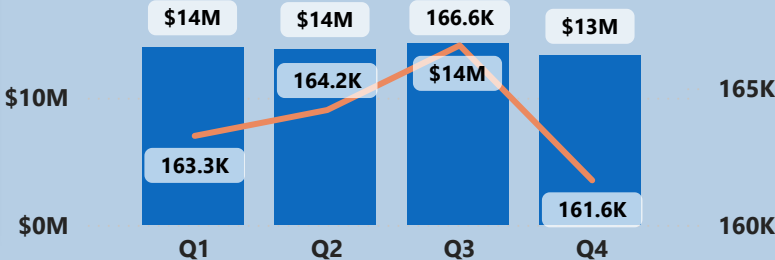


## Revenue by Card Category

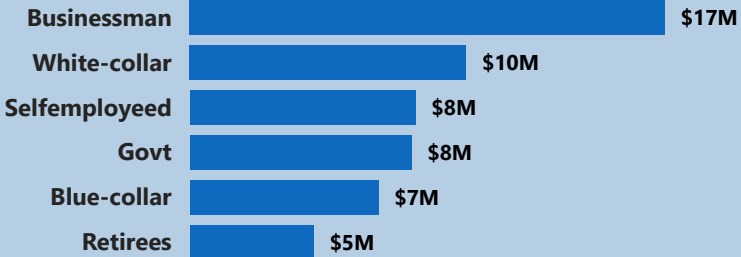


## Quarterly Revenue & Transaction Count

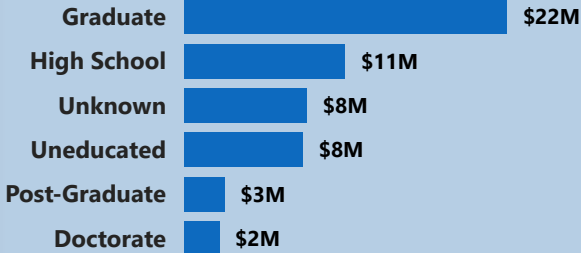
● Sum of Revenue ● Total Transaction Count



## Revenue by Customer Job Type



## Revenue by Customer Education Level



## Revenue by Card Use Type

