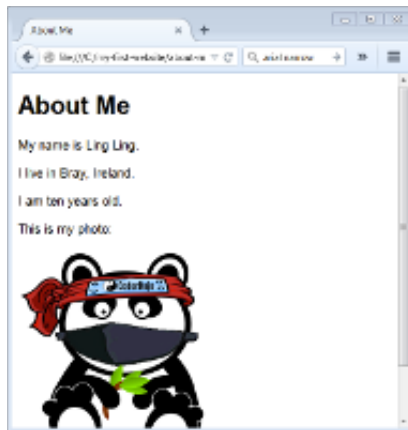
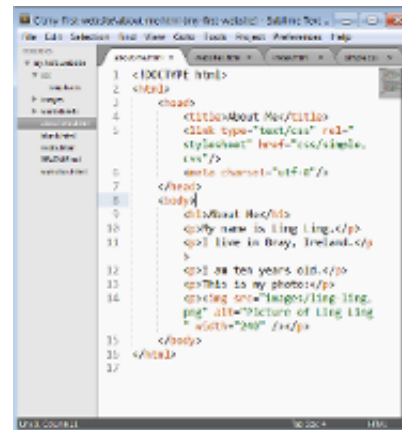


- 3 Arrange the browser window and the text editor so they are alongside one another on your screen

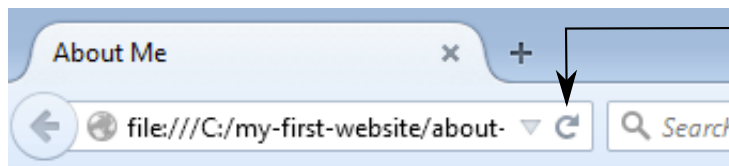


**Web browser**



**Text editor**

- 4 Change the text in the page so that it's about you instead of Ling Ling
- 5 After you have changed some text, save the file in your text editor (File > Save) and then refresh the web page in your browser window. To do this click the refresh symbol (or press F5).



**Refresh  
symbol**

**What  
happens?**

- 6 Now put in a new paragraph of text. This needs to go between the `<p>` and `</p>` tags. Like this:  
`<p>I am learning how to make a website at CoderDojo.</p>`  
`<p>` is the start tag for a paragraph element, `</p>` is the end tag.

- 7 Again, **save** and **refresh**.

You can see now that a web page is just text typed into a text file. How the text appears on the web page is controlled by the tags.

What happens if you use **h1** or **h2** elements instead of **p**?  
What happens if you put some words inside **strong**? Like this:

`<p>My name is <strong>Ling Ling</strong></p>`