



M16 INTERIOR POS

MANUAL GUIDE

Recorded Steps

This file contains all the steps and information that was recorded to help you describe the recorded steps to others.

Before sharing this file, you should verify the following:

- The steps below accurately describe the recording.
- There is no information below or on any screenshots that you do not want others to see.

Passwords or any other text you typed were not recorded, except for function and shortcut keys that you used.

You can do the following:

- [Review the recorded steps](#)
 - [Review the recorded steps as a slide show](#)
 - [Review the additional details](#)
-

Steps

[Previous](#) [Next](#)

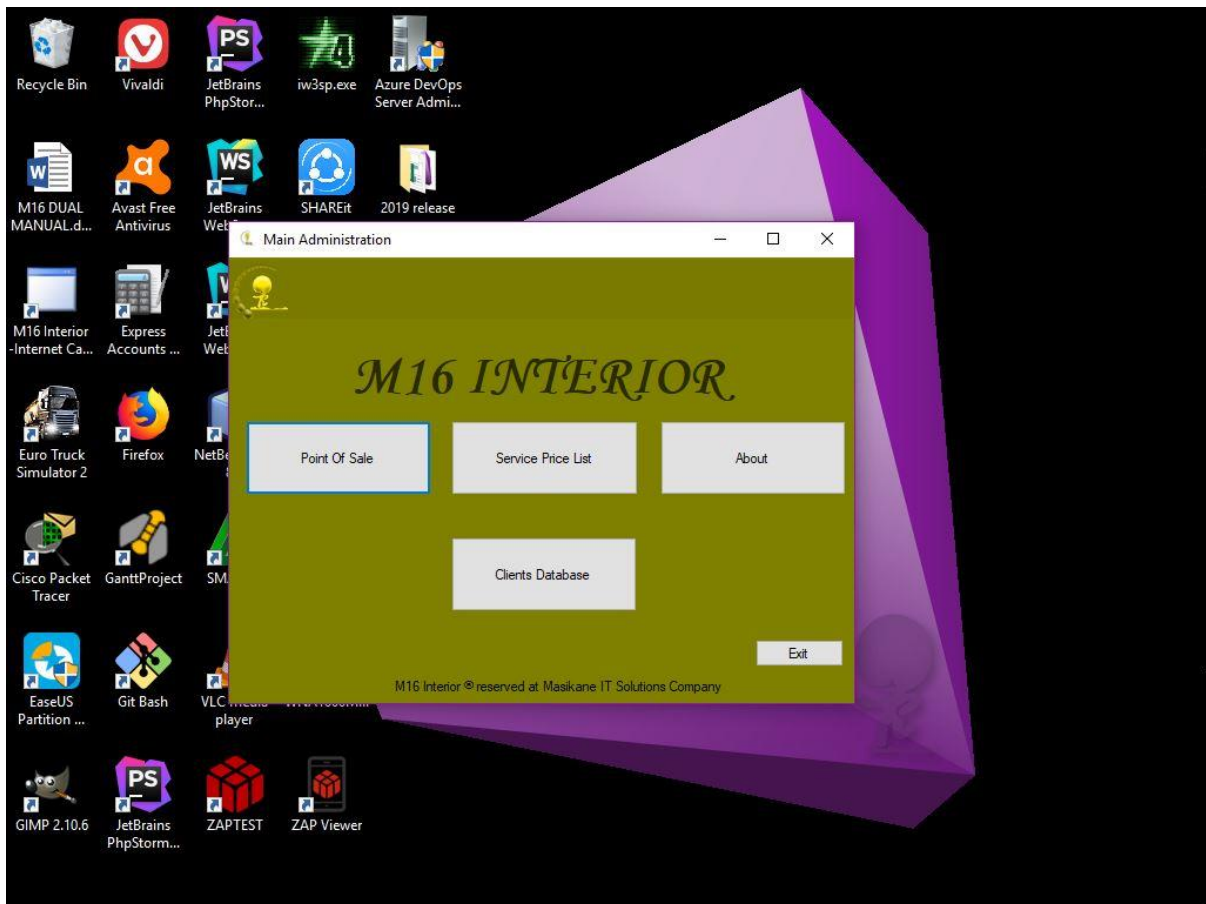
Step 1: (2019/04/11 00:18:19) User left double click on "Name (edit)" in "C:\Users\Prince VXiii Mosa MM\Documents\M16 TO SELL\M16 POS FOR MIT"
No screenshots were saved for this step.

[Previous](#) [Next](#)

Step 2: (2019/04/11 00:18:24) User left click on "C:\Users\Prince VXiii Mosa MM\Documents\M16 TO SELL\M16 POS FOR MIT (window)" in "C:\Users\Prince VXiii Mosa MM\Documents\M16 TO SELL\M16 POS FOR MIT"
No screenshots were saved for this step.

Step 3: (2019/04/11 00:18:30) User left double click on "Point Of Sale (button)" in "Main Administration"

No screenshots were saved for this step.



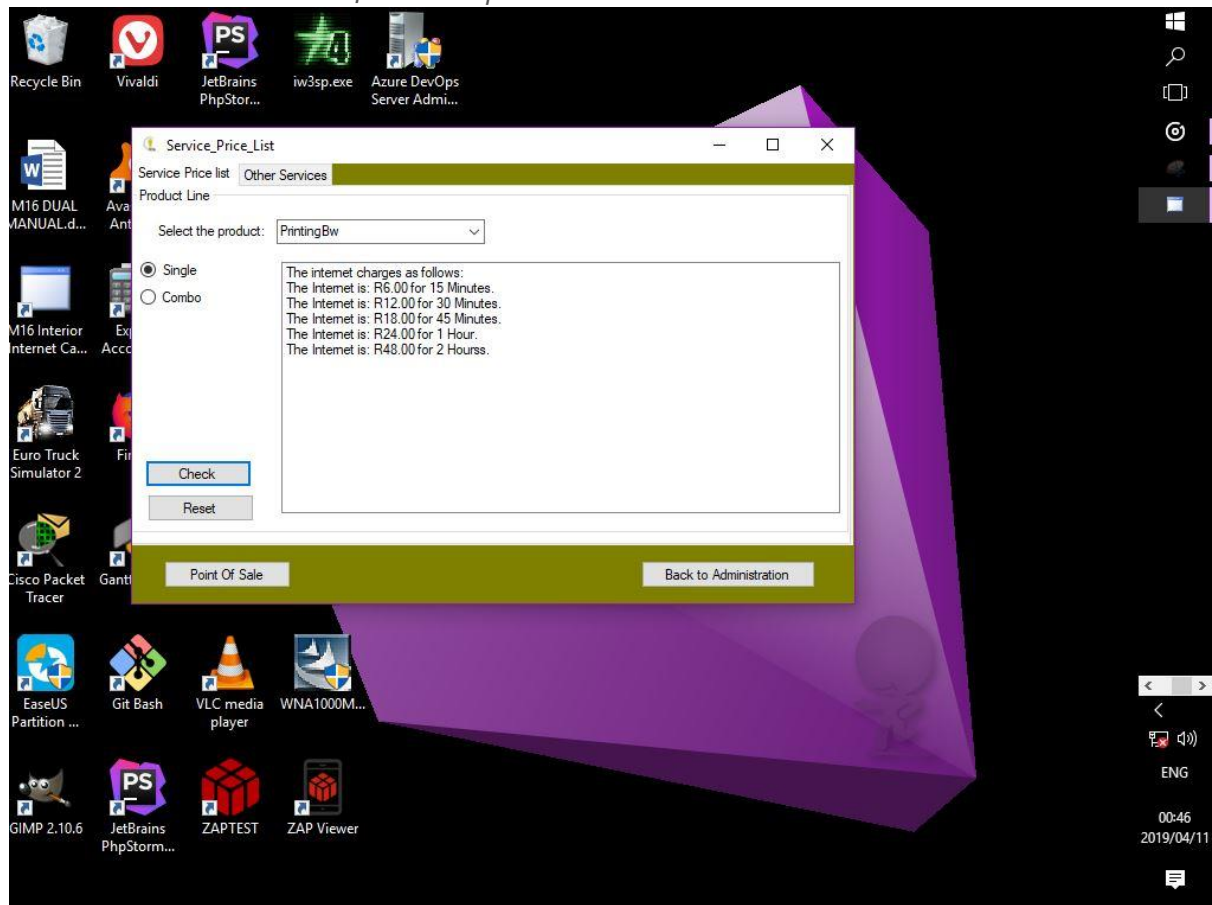
Step 4: (2019/04/11 00:18:37) User left click on "Administration (button)" in "M16 Interior -Internet Cafe Point Of Sale"

No screenshots were saved for this step.

[Previous](#) [Next](#)

Step 5: (2019/04/11 00:18:38) User left click on "Service Price List (button)" in "Main Administration"

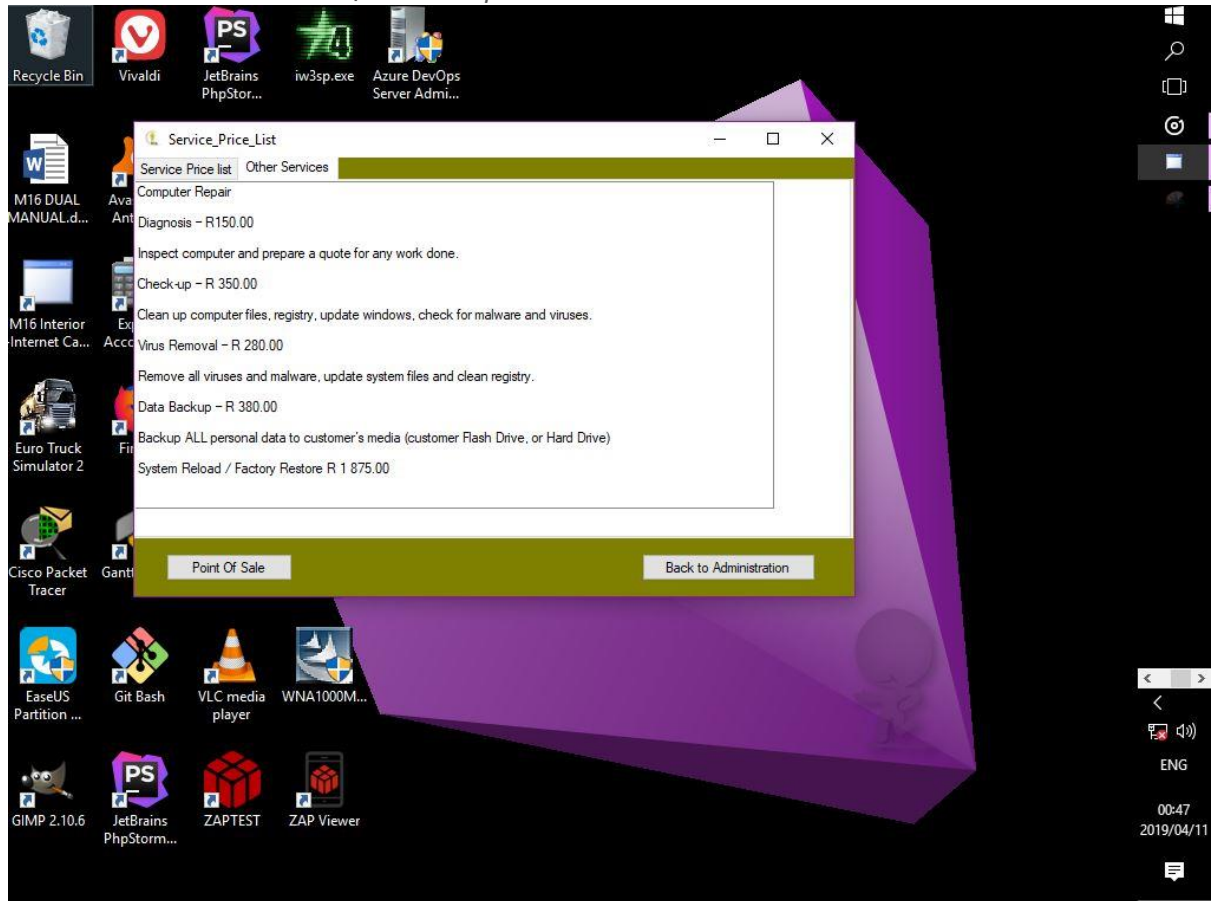
No screenshots were saved for this step.



[Previous](#) [Next](#)

Step 6: (2019/04/11 00:18:40) User left click on "Back to Administration (button)" in "Service_Price_List"

No screenshots were saved for this step.



[Previous](#) [Next](#)

Step 7: (2019/04/11 00:18:42) User left click on "About (button)" in "Main Administration"

No screenshots were saved for this step.

[Previous](#) [Next](#)

Step 8: (2019/04/11 00:18:45) User left click on "Back (button)" in "About Internet_Cafe_Management__Program3"

No screenshots were saved for this step.

[Previous](#) [Next](#)

Step 9: (2019/04/11 00:18:46) User left click on "Clients Database (button)" in "Main Administration"

No screenshots were saved for this step.

[Previous](#) [Next](#)

Step 10: (2019/04/11 00:18:52) User left click on "Back to Administration (button)" in "Clients_Database"

No screenshots were saved for this step.

[Previous](#) [Next](#)

Step 11: (2019/04/11 00:18:54) User left click in "Main Administration"

No screenshots were saved for this step.

[Previous](#) [Next](#)

Step 12: (2019/04/11 00:19:06) User left click on "Colour Copies A4 (button)" in "M16 Interior -Internet Cafe Point Of Sale"

No screenshots were saved for this step.

[Previous](#) [Next](#)

Step 13: (2019/04/11 00:19:07) User left click on "Do Colour Copies A4 (check box)" in "M16 Interior -Internet Cafe Point Of Sale"

No screenshots were saved for this step.

[Previous](#) [Next](#)

Step 14: (2019/04/11 00:19:10) User keyboard input on "M16 Interior -Internet Cafe Point Of Sale (window)" in "M16 Interior -Internet Cafe Point Of Sale" [...]

No screenshots were saved for this step.

[Previous](#) [Next](#)

Step 15: (2019/04/11 00:19:13) User left click on "B/W Prints A3 (button)" in "M16 Interior -Internet Cafe Point Of Sale"

No screenshots were saved for this step.

[Previous](#) [Next](#)

Step 16: (2019/04/11 00:19:14) User left click on "Do B/W Prints A3 (check box)" in "M16 Interior -Internet Cafe Point Of Sale"

No screenshots were saved for this step.

[Previous](#) [Next](#)

Step 17: (2019/04/11 00:19:16) User keyboard input on "M16 Interior -Internet Cafe Point Of Sale (window)" in "M16 Interior -Internet Cafe Point Of Sale" [...]

No screenshots were saved for this step.

[Previous](#) [Next](#)

Step 18: (2019/04/11 00:19:19) User left click on "WiFi Vouchers (button)" in "M16 Interior -Internet Cafe Point Of Sale"

No screenshots were saved for this step.

[Previous](#) [Next](#)

Step 19: (2019/04/11 00:19:20) User left click on "M16 Interior -Internet Cafe Point Of Sale (window)" in "M16 Interior -Internet Cafe Point Of Sale"

No screenshots were saved for this step.

[Previous](#) [Next](#)

Step 20: (2019/04/11 00:19:22) User left click on "Use WiFi (check box)" in "M16 Interior -Internet Cafe Point Of Sale"

No screenshots were saved for this step.

[Previous](#) [Next](#)

Step 21: (2019/04/11 00:19:24) User keyboard input on "M16 Interior -Internet Cafe Point Of Sale (window)" in "M16 Interior -Internet Cafe Point Of Sale" [... Right Backspace]

No screenshots were saved for this step.

[Previous](#) [Next](#)

Step 22: (2019/04/11 00:19:33) User left click on "Purchase (button)" in "M16 Interior -Internet Cafe Point Of Sale"

No screenshots were saved for this step.

[Previous](#) [Next](#)

Step 23: (2019/04/11 00:19:44) User left click on "File (menu item)" in "M16 Interior - Internet Cafe Point Of Sale"

No screenshots were saved for this step.

[Previous](#) [Next](#)

Step 24: (2019/04/11 00:19:49) User left click on "FileDropDown (menu)"

No screenshots were saved for this step.

[Previous](#) [Next](#)

Step 25: (2019/04/11 00:19:54) User left click on "File name: (edit)" in "Save As"

No screenshots were saved for this step.

[Previous](#) [Next](#)

Step 26: (2019/04/11 00:19:59) User keyboard input on "File name: (edit)" in "Save As" [CapsLock ... CapsLock ...]

No screenshots were saved for this step.

[Previous](#) [Next](#)

Step 27: (2019/04/11 00:20:18) User left click in "Save As"

No screenshots were saved for this step.

[Previous](#) [Next](#)

Step 28: (2019/04/11 00:20:23) User left click on "File (menu item)" in "M16 Interior - Internet Cafe Point Of Sale"

No screenshots were saved for this step.

[Previous](#) [Next](#)

Step 29: (2019/04/11 00:20:29) User left click on "FileDropDown (menu)"

No screenshots were saved for this step.

[Previous](#) [Next](#)

Step 30: (2019/04/11 00:20:32) User left click on "Print preview (window)" in "Print preview"

No screenshots were saved for this step.

[Previous](#) [Next](#)

Step 31: (2019/04/11 00:20:36) User left click on "Minimize (button)" in "M16 Interior -Internet Cafe Point Of Sale"

No screenshots were saved for this step.

[Previous](#) [Next](#)

Step 32: (2019/04/11 00:20:38) User mouse drag start on "Minimize (button)" in "Print preview"

No screenshots were saved for this step.

[Previous](#) [Next](#)

Step 33: (2019/04/11 00:20:39) User mouse drag end on "Minimize (button)" in "Print preview"

No screenshots were saved for this step.

[Previous](#) [Next](#)

Step 34: (2019/04/11 00:20:40) User left click in "Print preview"

No screenshots were saved for this step.

[Previous](#) [Next](#)

Step 35: (2019/04/11 00:20:42) User left click on "File (menu item)" in "M16 Interior - Internet Cafe Point Of Sale"

No screenshots were saved for this step.

[Previous](#) [Next](#)

Step 36: (2019/04/11 00:20:44) User left click on "FileDropDown (menu)"

No screenshots were saved for this step.

[Previous](#) [Next](#)

Step 37: (2019/04/11 00:20:47) User left click in "Print"

No screenshots were saved for this step.

[Previous](#) [Next](#)

Step 38: (2019/04/11 00:20:50) User left click in "Print"

No screenshots were saved for this step.

[Previous](#) [Next](#)

Step 39: (2019/04/11 00:20:54) User left click in "Print"

No screenshots were saved for this step.

[Previous](#) [Next](#)

Step 40: (2019/04/11 00:20:59) User left click on "Clear (button)" in "M16 Interior - Internet Cafe Point Of Sale"

No screenshots were saved for this step.

[Previous](#) [Next](#)

Step 41: (2019/04/11 00:21:01) User left click on "File (menu item)" in "M16 Interior - Internet Cafe Point Of Sale"

No screenshots were saved for this step.

[Previous](#) [Next](#)

Step 42: (2019/04/11 00:21:04) User left click on "FileDropDown (menu)"

No screenshots were saved for this step.

[Previous](#) [Next](#)

Step 43: (2019/04/11 00:21:08) User left click on "Administration (button)" in "M16 Interior -Internet Cafe Point Of Sale"

No screenshots were saved for this step.

[Previous](#) [Next](#)

Step 44: (2019/04/11 00:21:10) User left click on "Service Price List (button)" in "Main Administration"

No screenshots were saved for this step.

[Previous](#) [Next](#)

Step 45: (2019/04/11 00:21:12) User left click on "Close (button)" in "Service_Price_List"

No screenshots were saved for this step.

[Previous](#) [Next](#)

Step 46: (2019/04/11 00:21:14) User left click on "Product Line (group)"

No screenshots were saved for this step.

[Previous](#) [Next](#)

Step 47: (2019/04/11 00:21:16) User left click on "Single (radio button)" in "Service_Price_List"

No screenshots were saved for this step.

[Previous](#) [Next](#)

Step 48: (2019/04/11 00:21:19) User left click on "Check (button)" in "Service_Price_List"

No screenshots were saved for this step.

[Previous](#) [Next](#)

Step 49: (2019/04/11 00:21:22) User left click on "Combo (radio button)" in "Service_Price_List"

No screenshots were saved for this step.

[Previous](#) [Next](#)

Step 50: (2019/04/11 00:21:24) User left click on "Close (button)" in "Service_Price_List"

No screenshots were saved for this step.

[Previous](#) [Next](#)

Step 51: (2019/04/11 00:21:27) User left click on "Product Line (group)"

No screenshots were saved for this step.

[Previous](#) [Next](#)

Step 52: (2019/04/11 00:21:28) User left click on "Check (button)" in "Service_Price_List"

No screenshots were saved for this step.

[Previous](#) [Next](#)

Step 53: (2019/04/11 00:21:36) User left click on "Reset (button)" in "Service_Price_List"

No screenshots were saved for this step.

[Previous](#) [Next](#)

Step 54: (2019/04/11 00:21:39) User left click on "Other Services (tab item)" in "Service_Price_List"

No screenshots were saved for this step.

[Previous](#) [Next](#)

Step 55: (2019/04/11 00:21:41) User mouse wheel down on "Remove all viruses and malware, update system files and clean registry. (list item)" in "Service_Price_List"

No screenshots were saved for this step.

[Previous](#) [Next](#)

Step 56: (2019/04/11 00:21:42) User mouse wheel up on "Select the product: (list item)" in "Service_Price_List"

No screenshots were saved for this step.

[Previous](#) [Next](#)

Step 57: (2019/04/11 00:21:46) User left click on "Point Of Sale (button)" in "Service_Price_List"

No screenshots were saved for this step.

[Previous](#) [Next](#)

Step 58: (2019/04/11 00:21:52) User left click on "Logo Designs (button)" in "M16 Interior -Internet Cafe Point Of Sale"

No screenshots were saved for this step.

[Previous](#) [Next](#)

Step 59: (2019/04/11 00:21:53) User left click on "Design a Logo (check box)" in "M16 Interior -Internet Cafe Point Of Sale"
No screenshots were saved for this step.

[Previous](#) [Next](#)

Step 60: (2019/04/11 00:21:56) User keyboard input on "M16 Interior -Internet Cafe Point Of Sale (window)" in "M16 Interior -Internet Cafe Point Of Sale" [Right Backspace ...]
No screenshots were saved for this step.

[Previous](#) [Next](#)

Step 61: (2019/04/11 00:22:05) User left click on "Edit a Document (button)" in "M16 Interior -Internet Cafe Point Of Sale"
No screenshots were saved for this step.

[Previous](#) [Next](#)

Step 62: (2019/04/11 00:22:05) User left click on "To Edit a Document (check box)" in "M16 Interior -Internet Cafe Point Of Sale"
No screenshots were saved for this step.

[Previous](#) [Next](#)

Step 63: (2019/04/11 00:22:09) User keyboard input on "M16 Interior -Internet Cafe Point Of Sale (window)" in "M16 Interior -Internet Cafe Point Of Sale" [Right Backspace ...]
No screenshots were saved for this step.

[Previous](#) [Next](#)

Step 64: (2019/04/11 00:22:19) User left click on "A4 Laminations (button)" in "M16 Interior -Internet Cafe Point Of Sale"
No screenshots were saved for this step.

[Previous](#) [Next](#)

Step 65: (2019/04/11 00:22:20) User left click on "Do Laminated Flyers (check box)" in "M16 Interior -Internet Cafe Point Of Sale"
No screenshots were saved for this step.

[Previous](#) [Next](#)

Step 66: (2019/04/11 00:22:23) User keyboard input on "M16 Interior -Internet Cafe Point Of Sale (window)" in "M16 Interior -Internet Cafe Point Of Sale" [... Backspace Backspace ...]

No screenshots were saved for this step.

[Previous](#) [Next](#)

Step 67: (2019/04/11 00:22:30) User left click on "Purchase (button)" in "M16 Interior -Internet Cafe Point Of Sale"

No screenshots were saved for this step.

[Previous](#) [Next](#)

Step 68: (2019/04/11 00:22:36) User left click on "Clear (button)" in "M16 Interior - Internet Cafe Point Of Sale"

No screenshots were saved for this step.

[Previous](#) [Next](#)

Step 69: (2019/04/11 00:22:40) User left click on "Administration (button)" in "M16 Interior -Internet Cafe Point Of Sale"

No screenshots were saved for this step.

[Previous](#) [Next](#)

Step 70: (2019/04/11 00:22:44) User left click in "Main Administration"

No screenshots were saved for this step.

[Previous](#) [Next](#)

Step 71: (2019/04/11 00:22:47) User mouse wheel down on "About Internet_Cafe_Management__Program3 (window)" in "About Internet_Cafe_Management__Program3"

No screenshots were saved for this step.

[Previous](#) [Next](#)

Step 72: (2019/04/11 00:22:51) User left click on "Line down (button)" in "About Internet_Cafe_Management__Program3"

No screenshots were saved for this step.

[Previous](#) [Next](#)

Step 73: (2019/04/11 00:22:53) User left double click on "Line up (button)" in "About Internet_Cafe_Management__Program3"

No screenshots were saved for this step.

[Previous](#) [Next](#)

Step 74: (2019/04/11 00:22:54) User left click on "Line up (button)" in "About Internet_Cafe_Management__Program3"

No screenshots were saved for this step.

[Previous](#) [Next](#)

Step 75: (2019/04/11 00:22:54) User left click on "Line up (button)" in "About Internet_Cafe_Management__Program3"

No screenshots were saved for this step.

[Previous](#) [Next](#)

Step 76: (2019/04/11 00:22:55) User left click on "Line up (button)" in "About Internet_Cafe_Management__Program3"

No screenshots were saved for this step.

[Previous](#) [Next](#)

Step 77: (2019/04/11 00:22:56) User left double click on "Line up (button)" in "About Internet_Cafe_Management__Program3"

No screenshots were saved for this step.

[Previous](#) [Next](#)

Step 78: (2019/04/11 00:22:56) User left double click on "Line up (button)" in "About Internet_Cafe_Management__Program3"

No screenshots were saved for this step.

[Previous](#) [Next](#)

Step 79: (2019/04/11 00:22:57) User left double click on "Line up (button)" in "About Internet_Cafe_Management__Program3"

No screenshots were saved for this step.

[Previous](#) [Next](#)

Step 80: (2019/04/11 00:22:57) User left double click on "Line up (button)" in "About Internet_Cafe_Management__Program3"

No screenshots were saved for this step.

[Previous](#) [Next](#)

Step 81: (2019/04/11 00:22:58) User left click on "Line up (button)" in "About Internet_Cafe_Management__Program3"

No screenshots were saved for this step.

[Previous](#) [Next](#)

Step 82: (2019/04/11 00:23:03) User left click on "Back (button)" in "About Internet_Cafe_Management__Program3"

No screenshots were saved for this step.

[Previous](#) [Next](#)

Step 83: (2019/04/11 00:23:06) User left click on "Clients Database (button)" in "Main Administration"

No screenshots were saved for this step.

[Previous](#) [Next](#)

Step 84: (2019/04/11 00:23:09) User left click on "Fill in clients details (group)" in "Clients_Database"

No screenshots were saved for this step.

[Previous](#) [Next](#)

Step 85: (2019/04/11 00:23:12) User left click on "Add New (button)" in "Clients_Database"

No screenshots were saved for this step.

[Previous](#) [Next](#)

Step 86: (2019/04/11 00:23:14) User left click on "Fill in clients details (group)" in "Clients_Database"

No screenshots were saved for this step.

[Previous](#) [Next](#)

Step 87: (2019/04/11 00:23:16) User keyboard input on "Fill in clients details (group)" in "Clients_Database" [CapsLock ... CapsLock ...]

No screenshots were saved for this step.

[Previous](#) [Next](#)

Step 88: (2019/04/11 00:23:19) User left click on "Fill in clients details (group)" in "Clients_Database"

No screenshots were saved for this step.

[Previous](#) [Next](#)

Step 89: (2019/04/11 00:23:21) User keyboard input on "Fill in clients details (group)" in "Clients_Database" [...]

No screenshots were saved for this step.

[Previous](#) [Next](#)

Step 90: (2019/04/11 00:23:24) User left click on "Fill in clients details (group)" in "Clients_Database"

No screenshots were saved for this step.

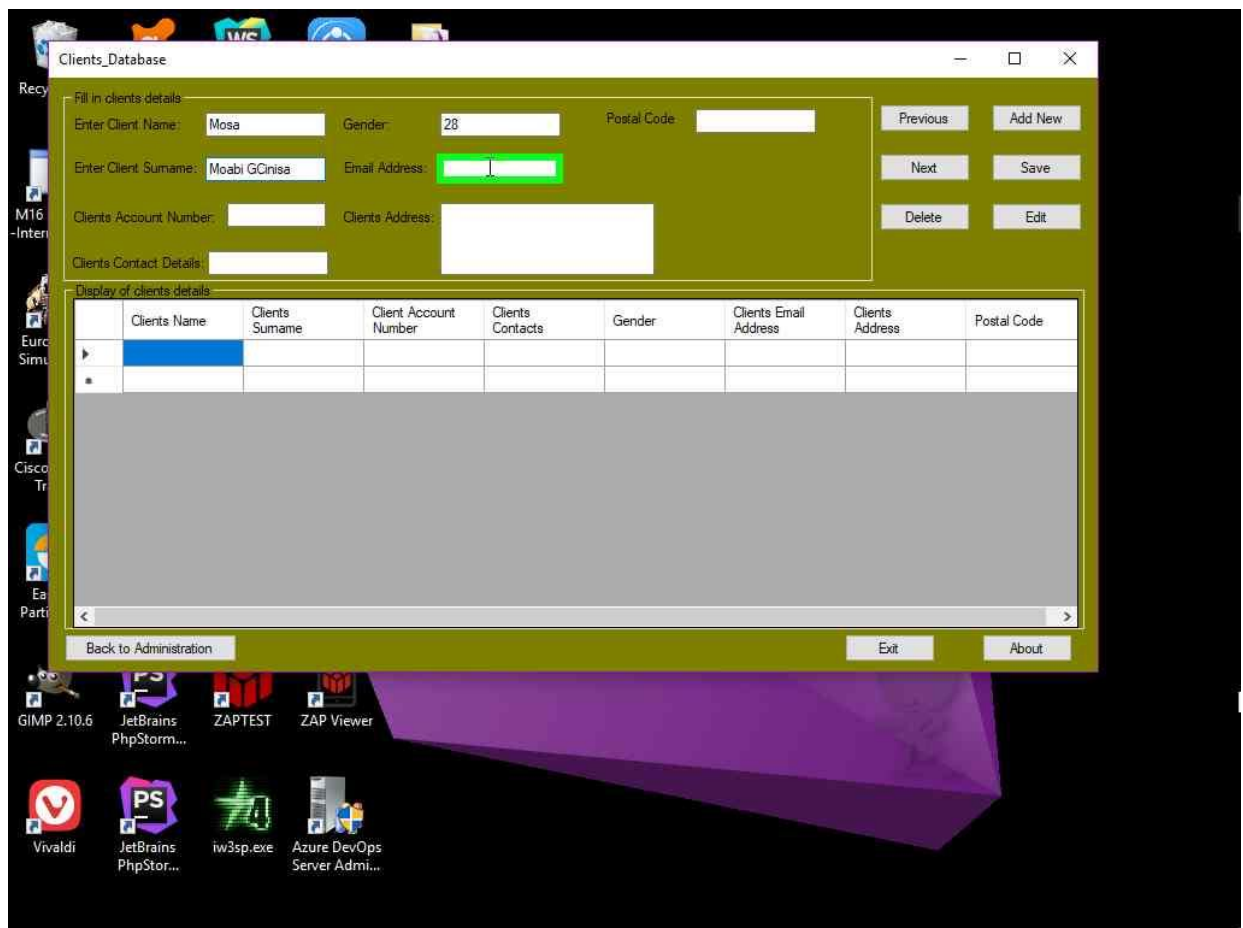
[Previous](#) [Next](#)

Step 91: (2019/04/11 00:23:27) User keyboard input on "Fill in clients details (group)" in "Clients_Database" [CapsLock ... CapsLock ... CapsLock ... CapsLock CapsLock ... CapsLock ...]

No screenshots were saved for this step.

[Previous](#) [Next](#)

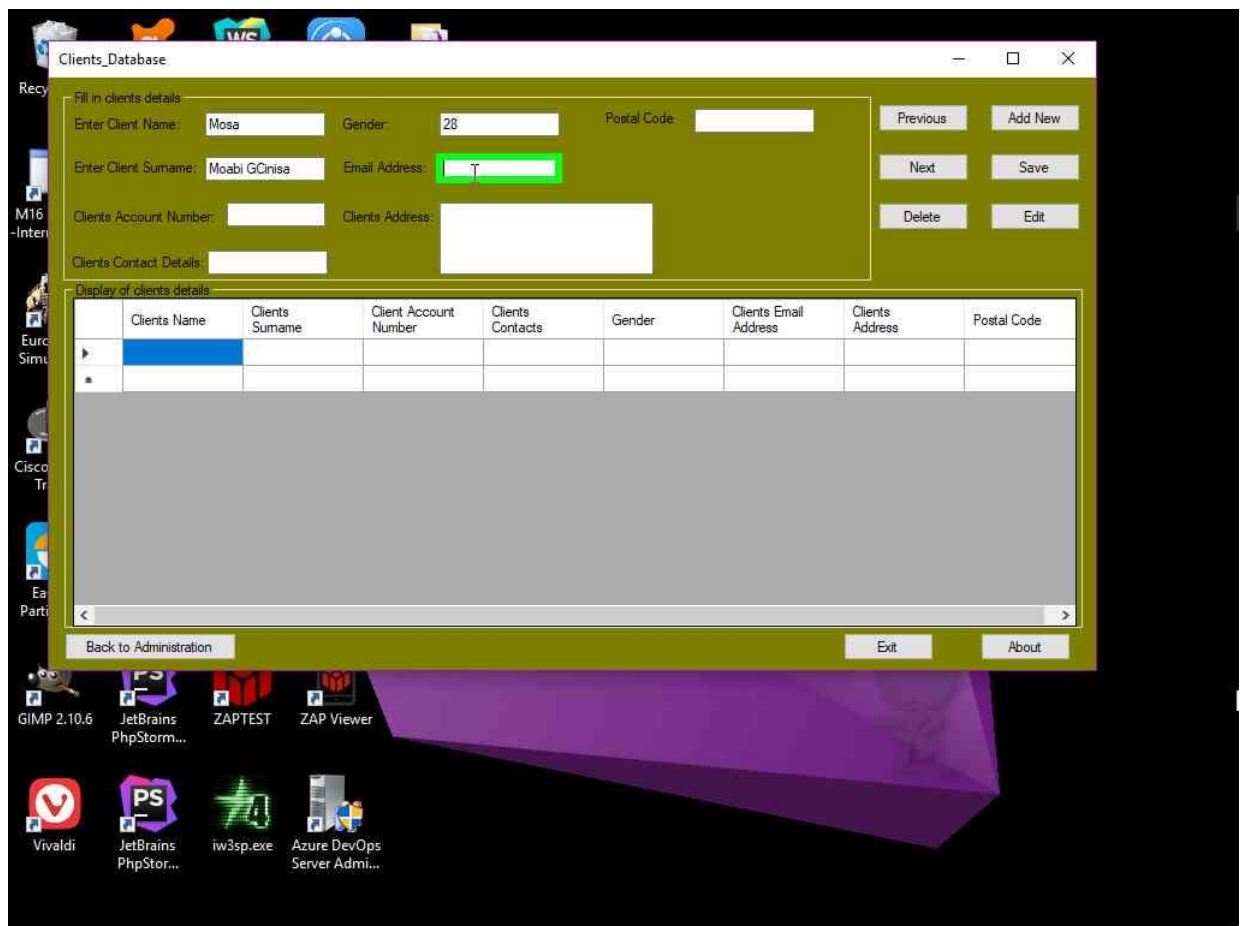
Step 92: (2019/04/11 00:23:36) User left click on "Fill in clients details (group)" in "Clients_Database"



Step 92 screenshot.

[Previous](#) [Next](#)

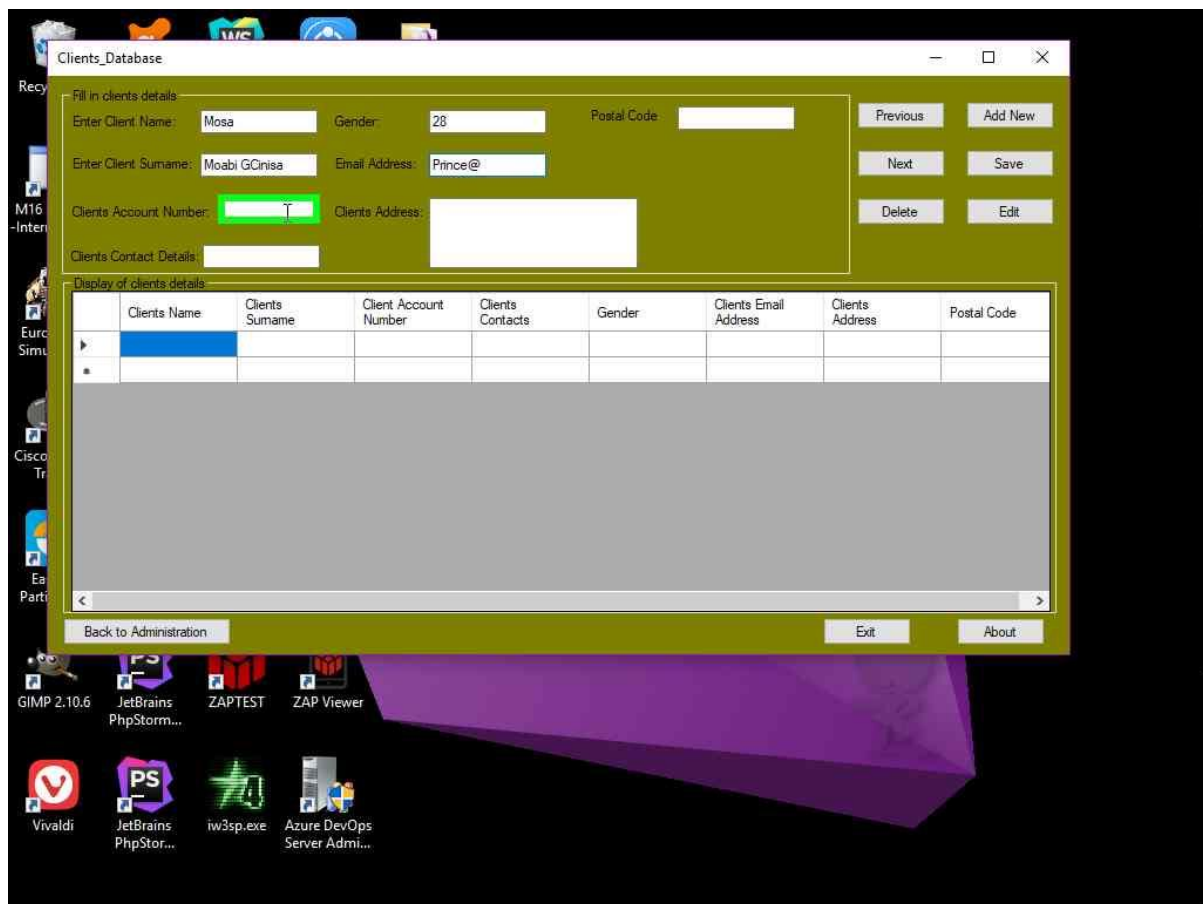
Step 93: (2019/04/11 00:23:38) User keyboard input on "Fill in clients details (group)" in "Clients_Database" [CapsLock ... CapsLock ... Backspace ...]



Step 93 screenshot.

[Previous](#) [Next](#)

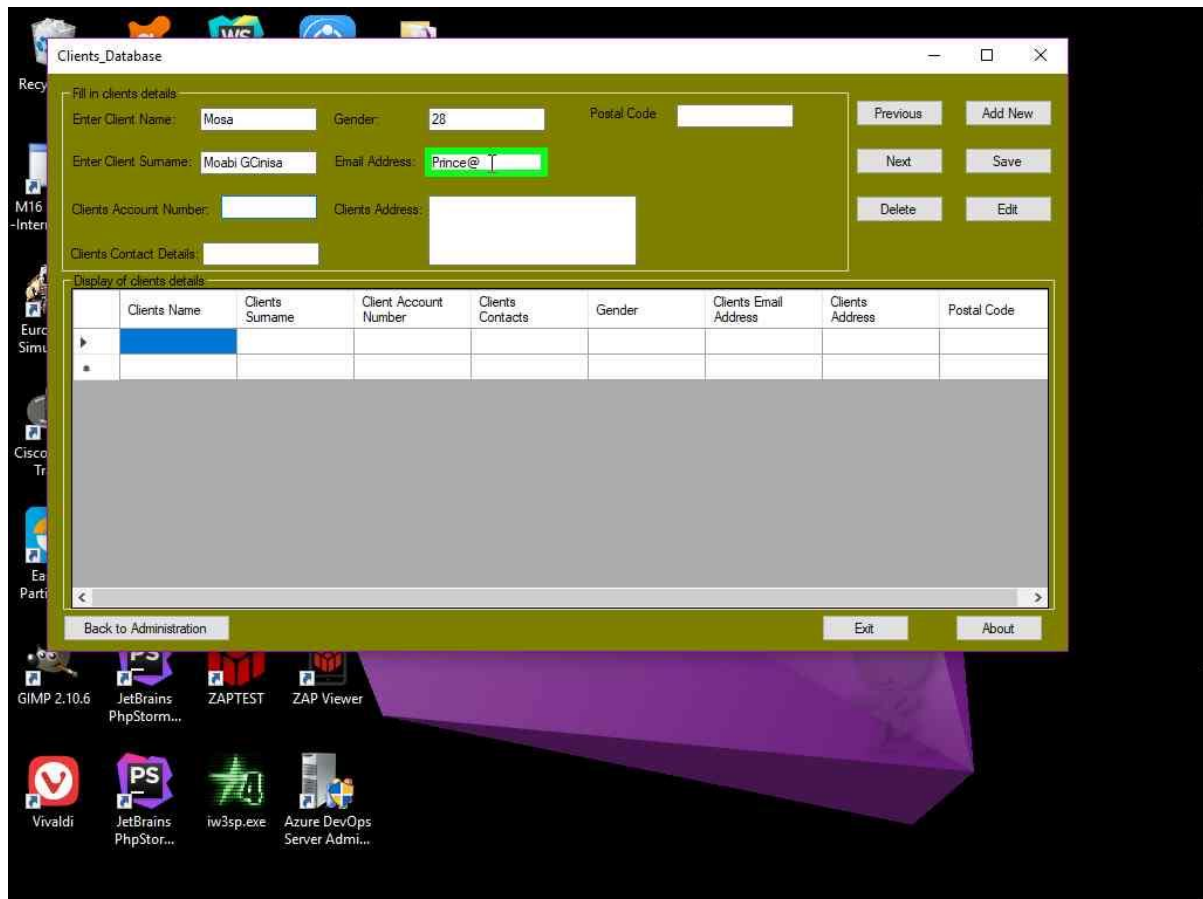
Step 94: (2019/04/11 00:23:57) User left click on "Fill in clients details (group)" in "Clients_Database"



Step 94 screenshot.

[Previous](#) [Next](#)

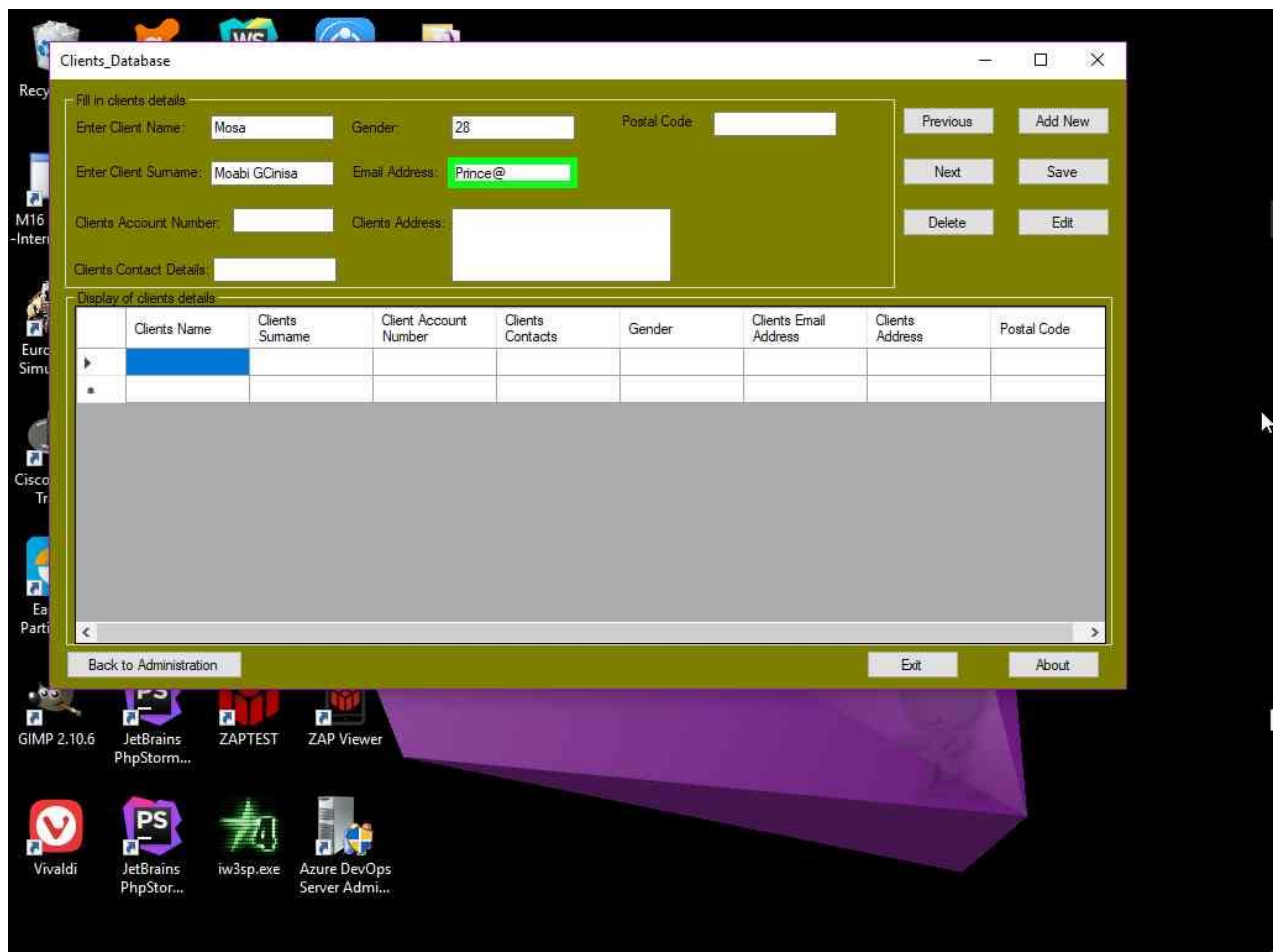
Step 95: (2019/04/11 00:23:59) User left click on "Fill in clients details (group)" in "Clients_Database"



Step 95 screenshot.

[Previous](#) [Next](#)

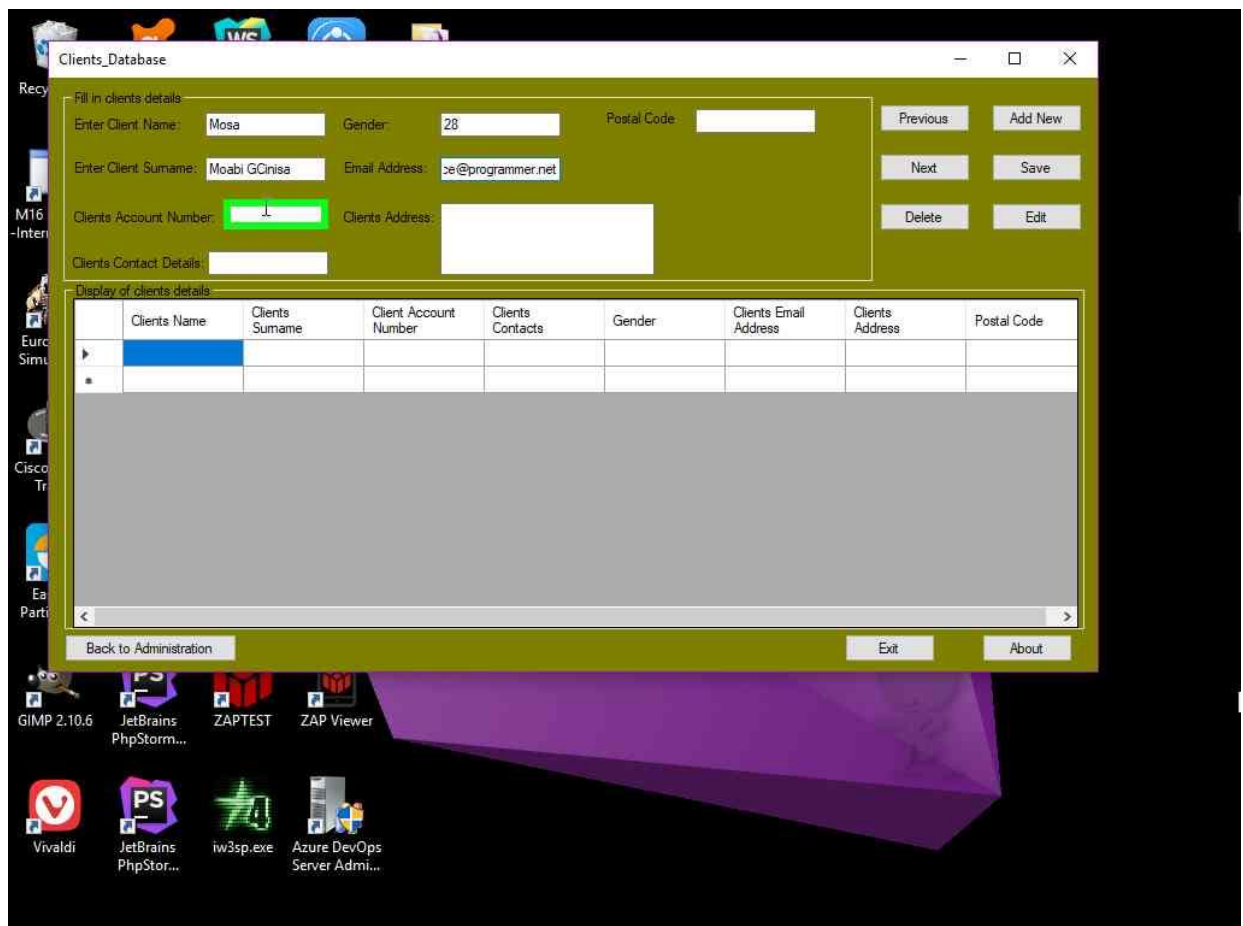
Step 96: (2019/04/11 00:24:02) User keyboard input on "Fill in clients details (group)" in "Clients_Database" [... Backspace ...]



Step 96 screenshot.

[Previous](#) [Next](#)

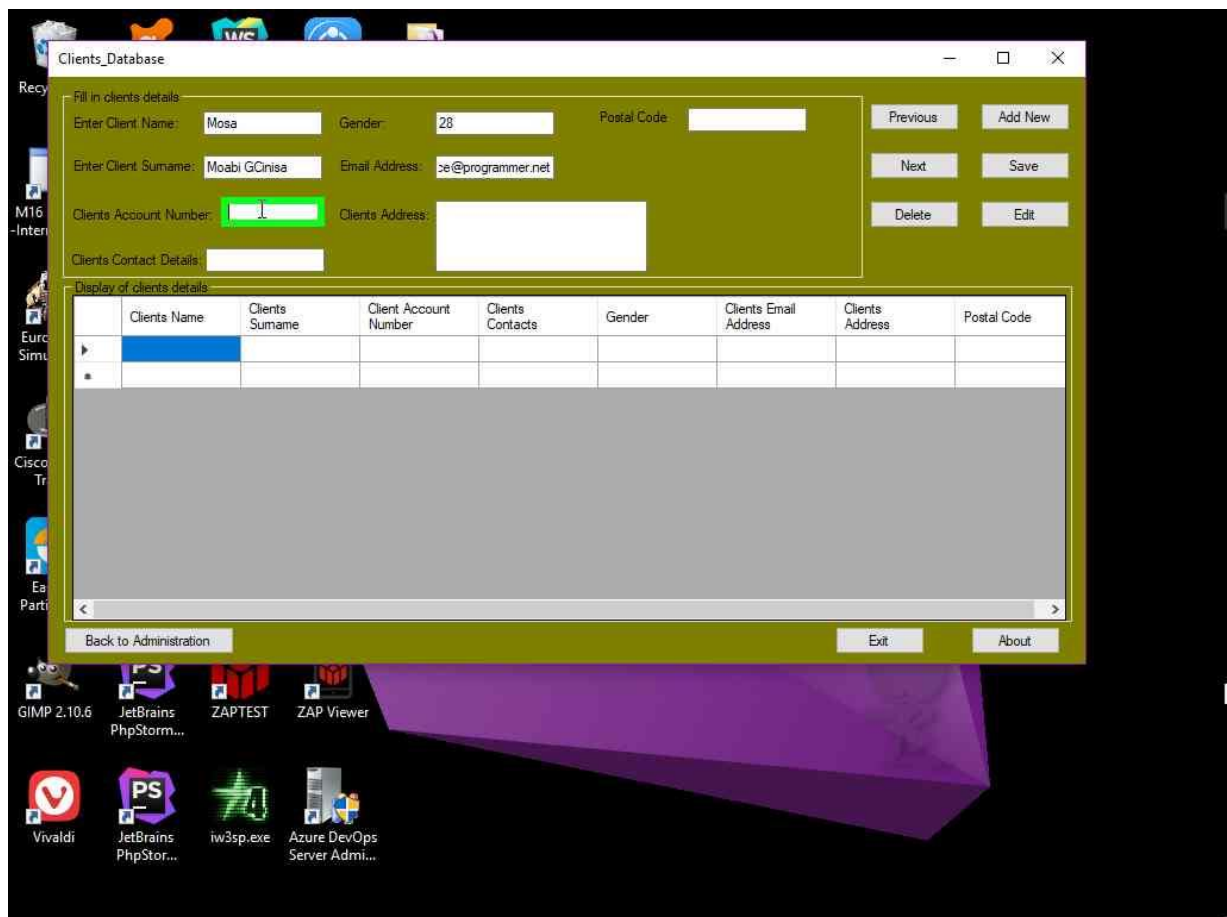
Step 97: (2019/04/11 00:24:12) User left click on "Fill in clients details (group)" in "Clients_Database"



Step 97 screenshot.

[Previous](#) [Next](#)

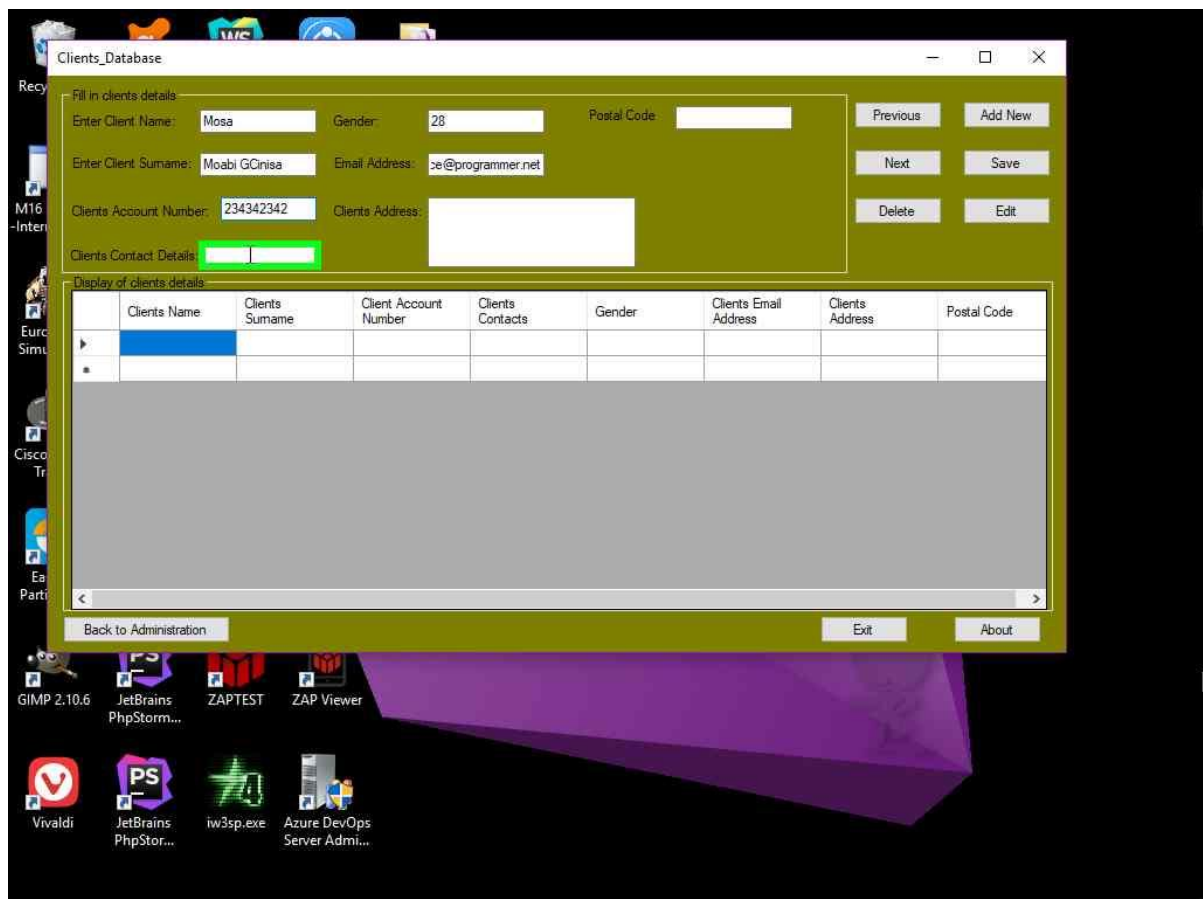
Step 98: (2019/04/11 00:24:14) User keyboard input on "Fill in clients details (group)" in "Clients_Database" [...]



Step 98 screenshot.

[Previous](#) [Next](#)

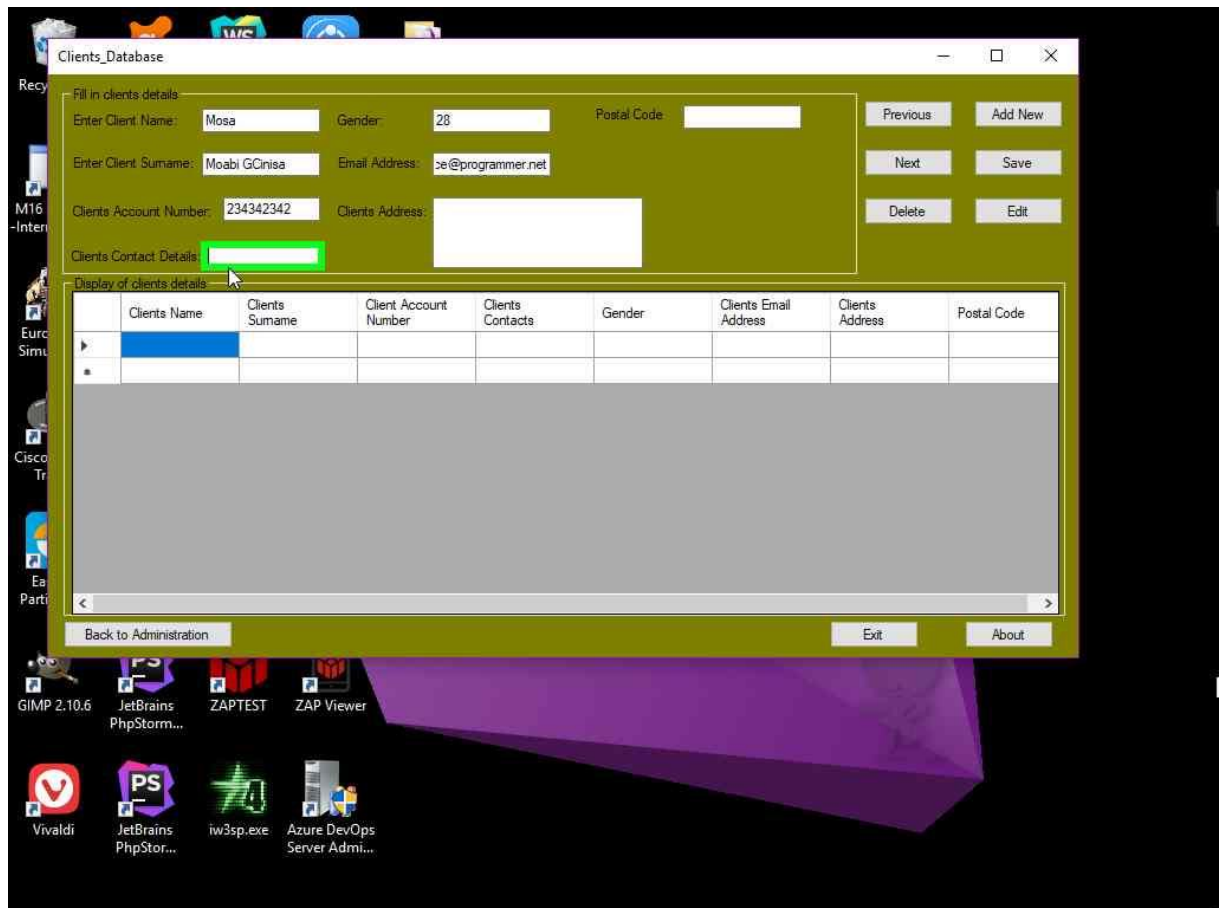
Step 99: (2019/04/11 00:24:17) User left click on "Fill in clients details (group)" in "Clients_Database"



Step 99 screenshot.

[Previous](#) [Next](#)

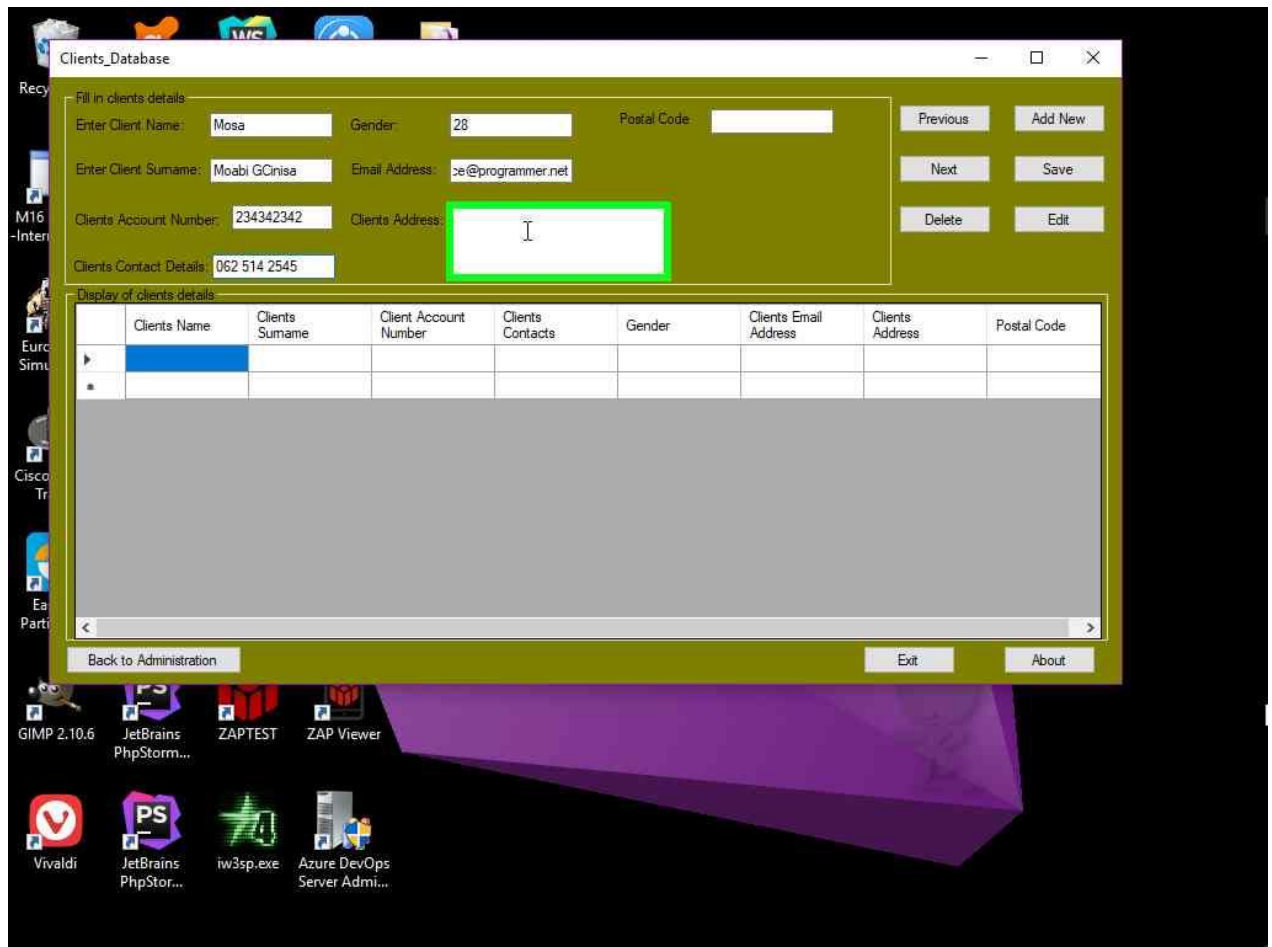
Step 100: (2019/04/11 00:24:21) User keyboard input on "Fill in clients details (group)" in "Clients_Database" [... Left Left Left Left ... Left Left Left Left ... Left ...]



Step 100 screenshot.

[Previous](#) [Next](#)

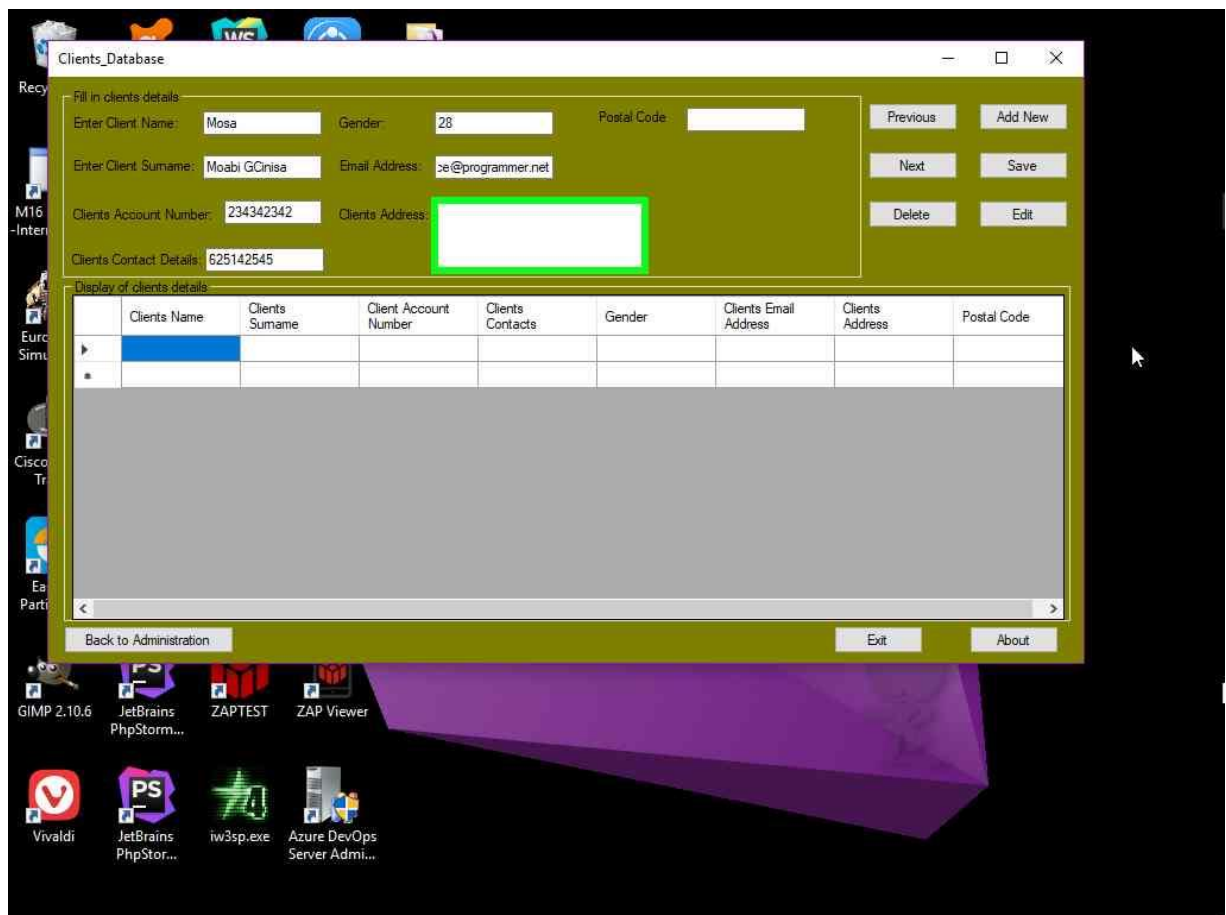
Step 101: (2019/04/11 00:24:39) User left click on "Fill in clients details (group)" in "Clients_Database"



Step 101 screenshot.

[Previous](#) [Next](#)

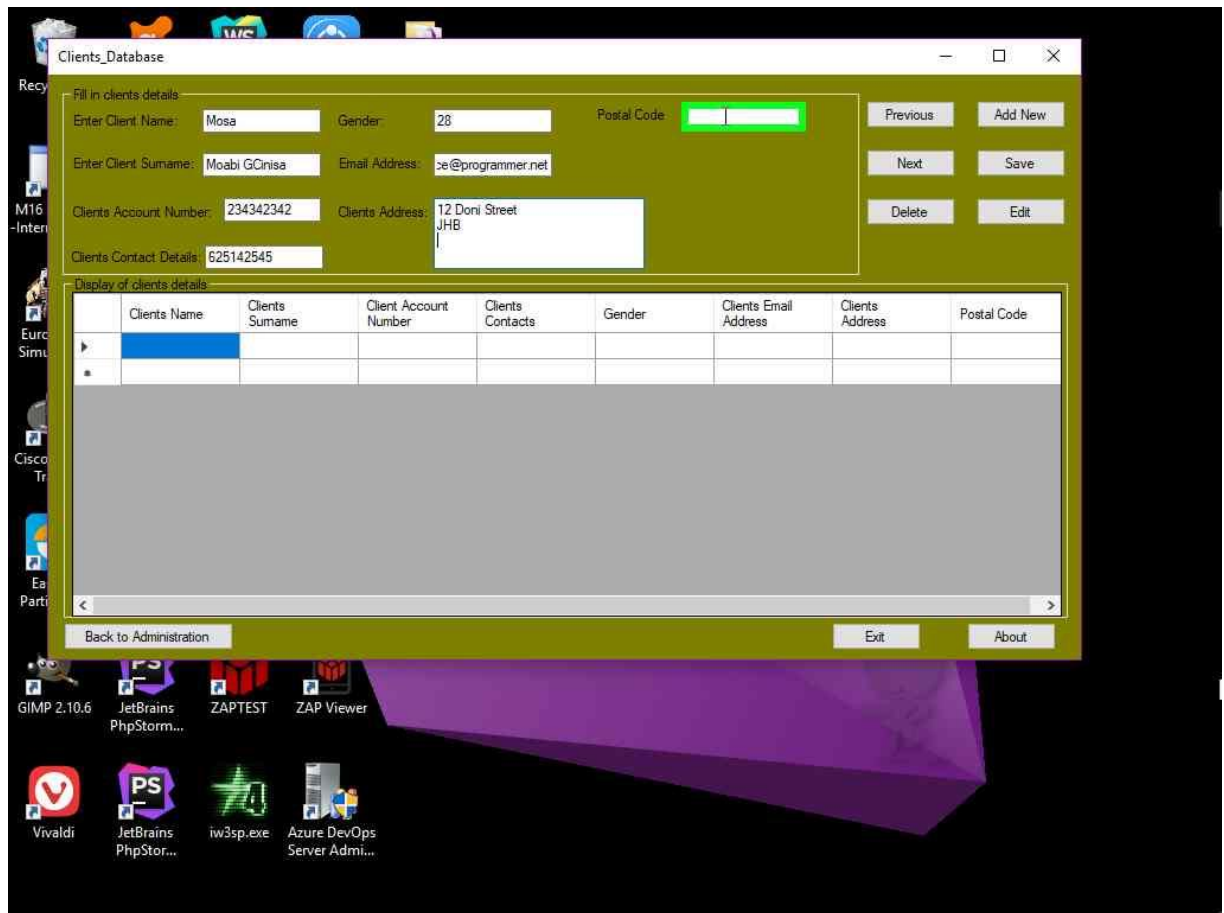
Step 102: (2019/04/11 00:24:41) User keyboard input on "Fill in clients details (group)" in "Clients_Database" [... CapsLock ... CapsLock ... CapsLock ... Backspace ... CapsLock ... Enter CapsLock ... Enter ... Backspace Backspace Backspace Backspace]



Step 102 screenshot.

[Previous](#) [Next](#)

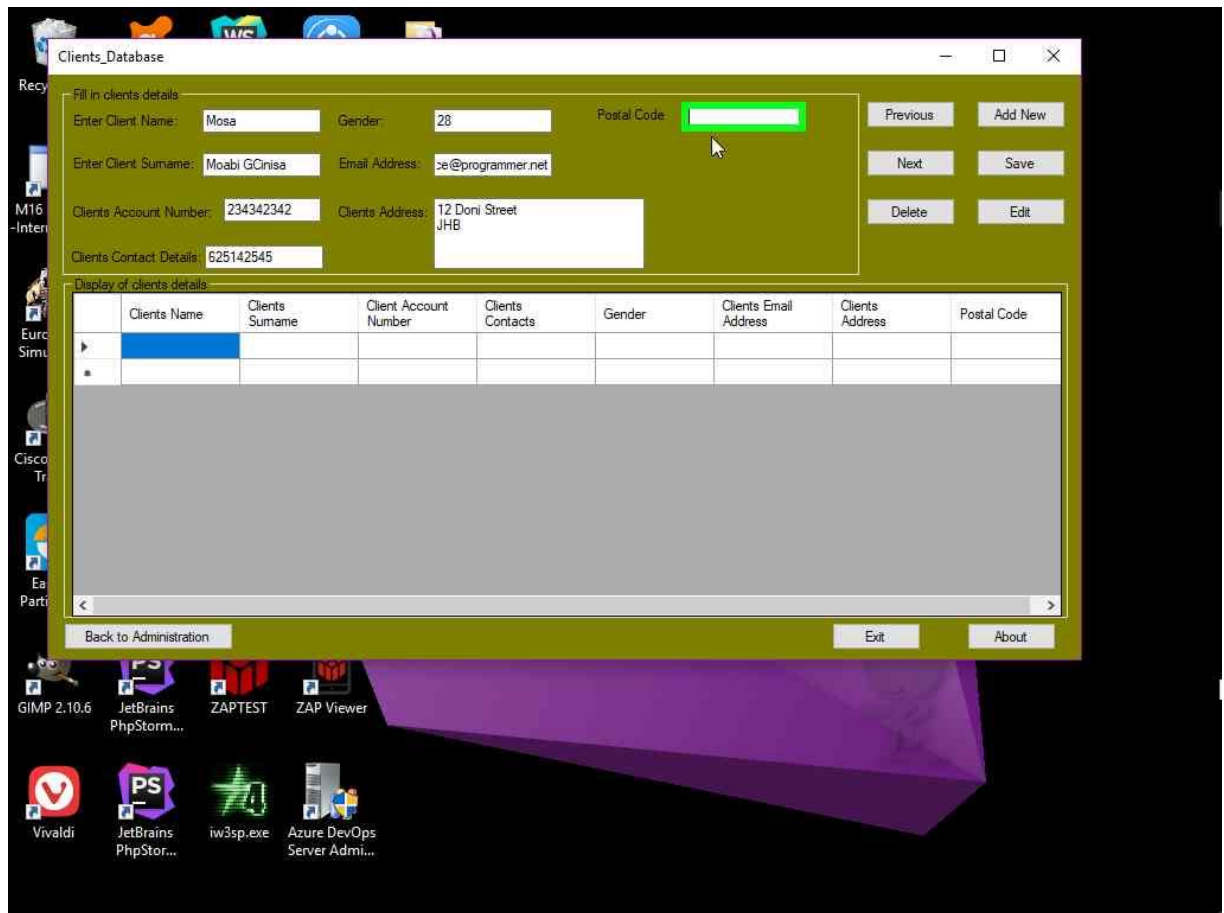
Step 103: (2019/04/11 00:25:03) User left click on "Fill in clients details (group)" in "Clients_Database"



Step 103 screenshot.

[Previous](#) [Next](#)

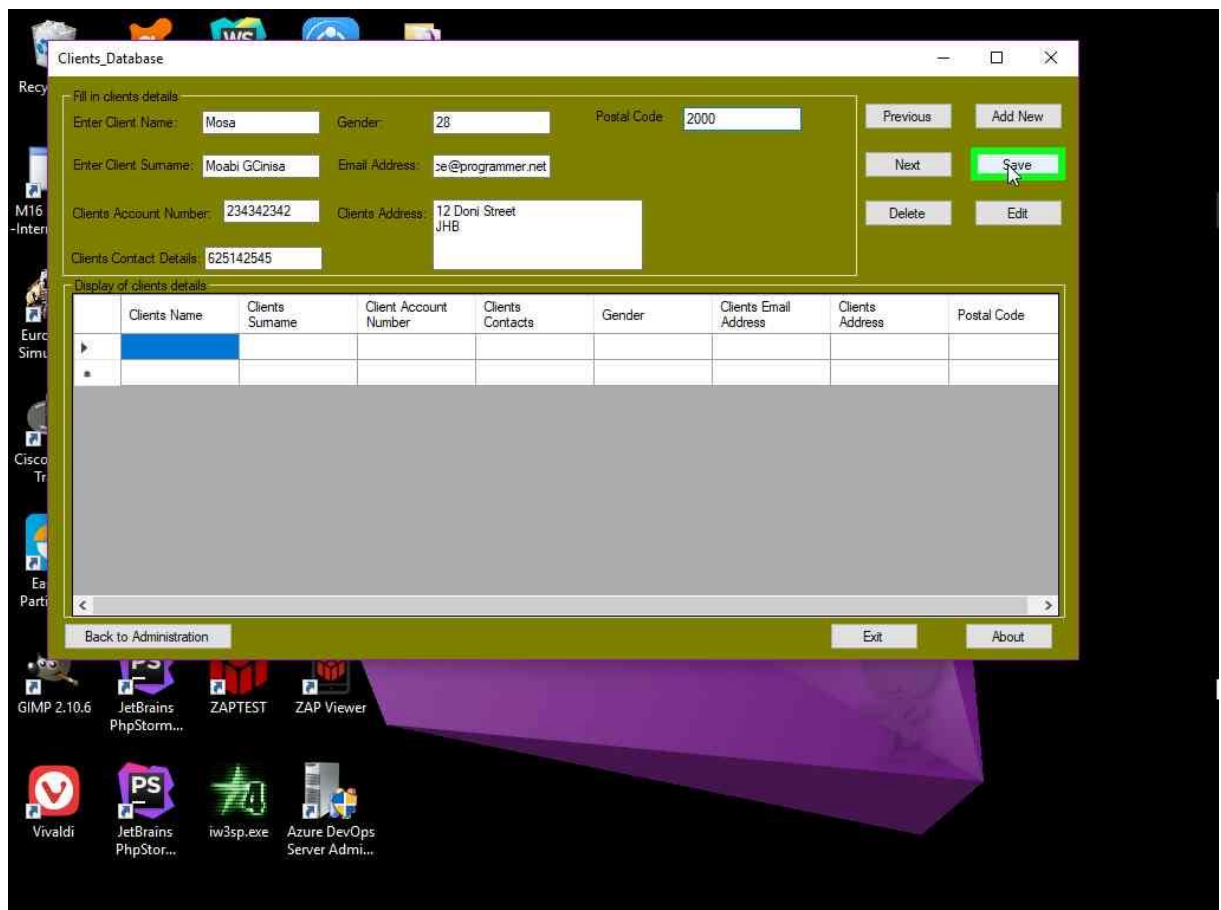
Step 104: (2019/04/11 00:25:06) User keyboard input on "Fill in clients details (group)" in "Clients_Database" [...]



Step 104 screenshot.

[Previous](#) [Next](#)

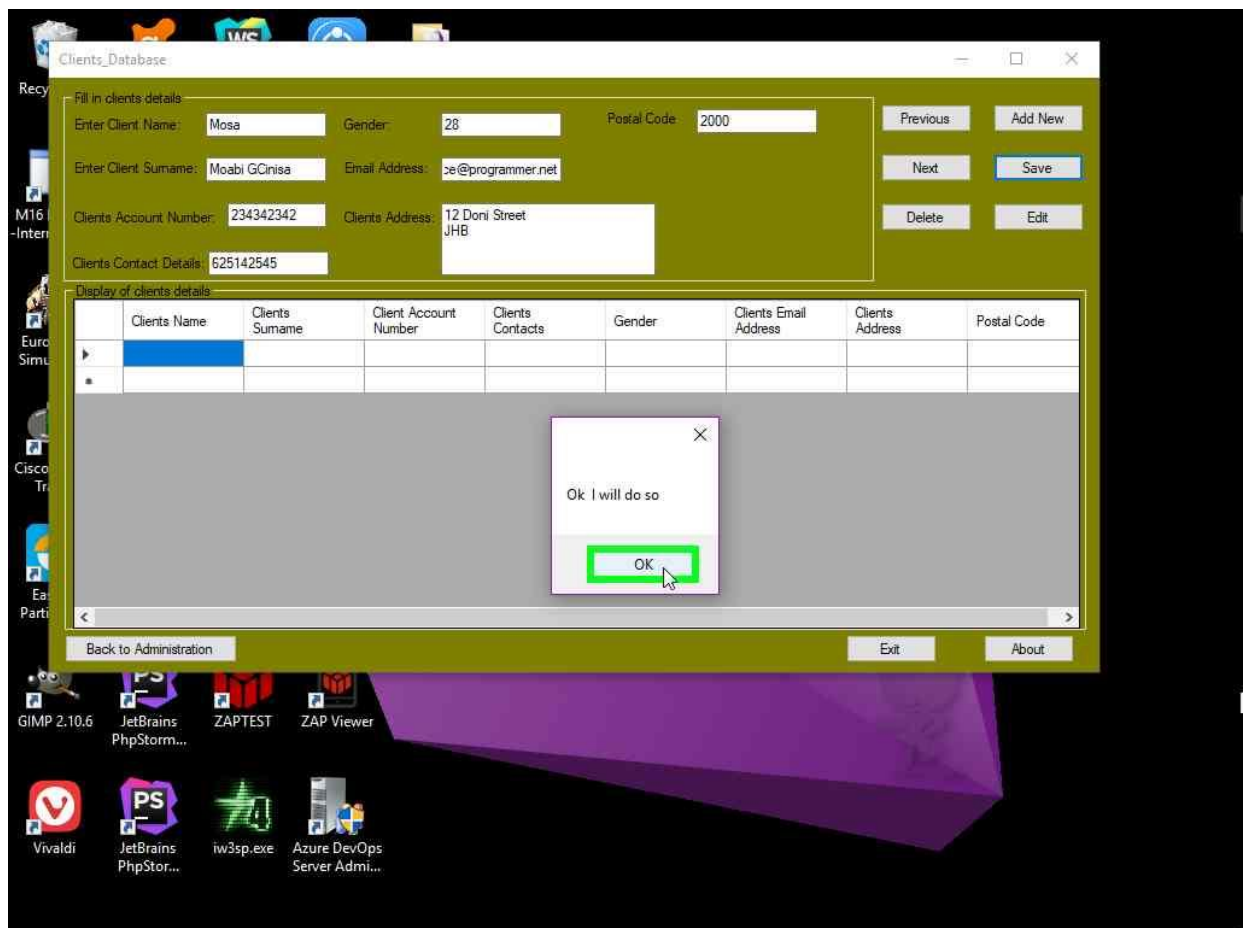
Step 105: (2019/04/11 00:25:11) User left click on "Save (button)" in "Clients_Database"



Step 105 screenshot.

[Previous](#) [Next](#)

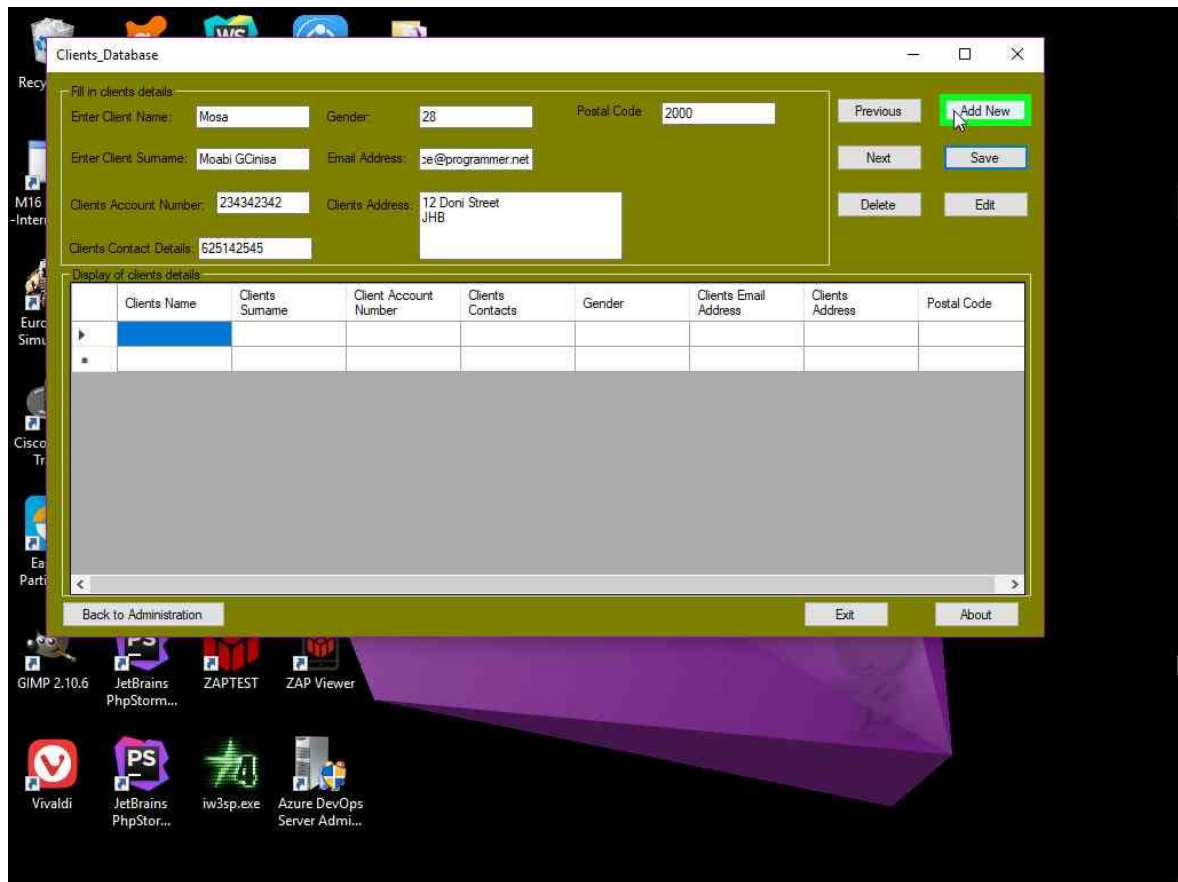
Step 106: (2019/04/11 00:25:13) User left clicked



Step 106 screenshot.

[Previous](#) [Next](#)

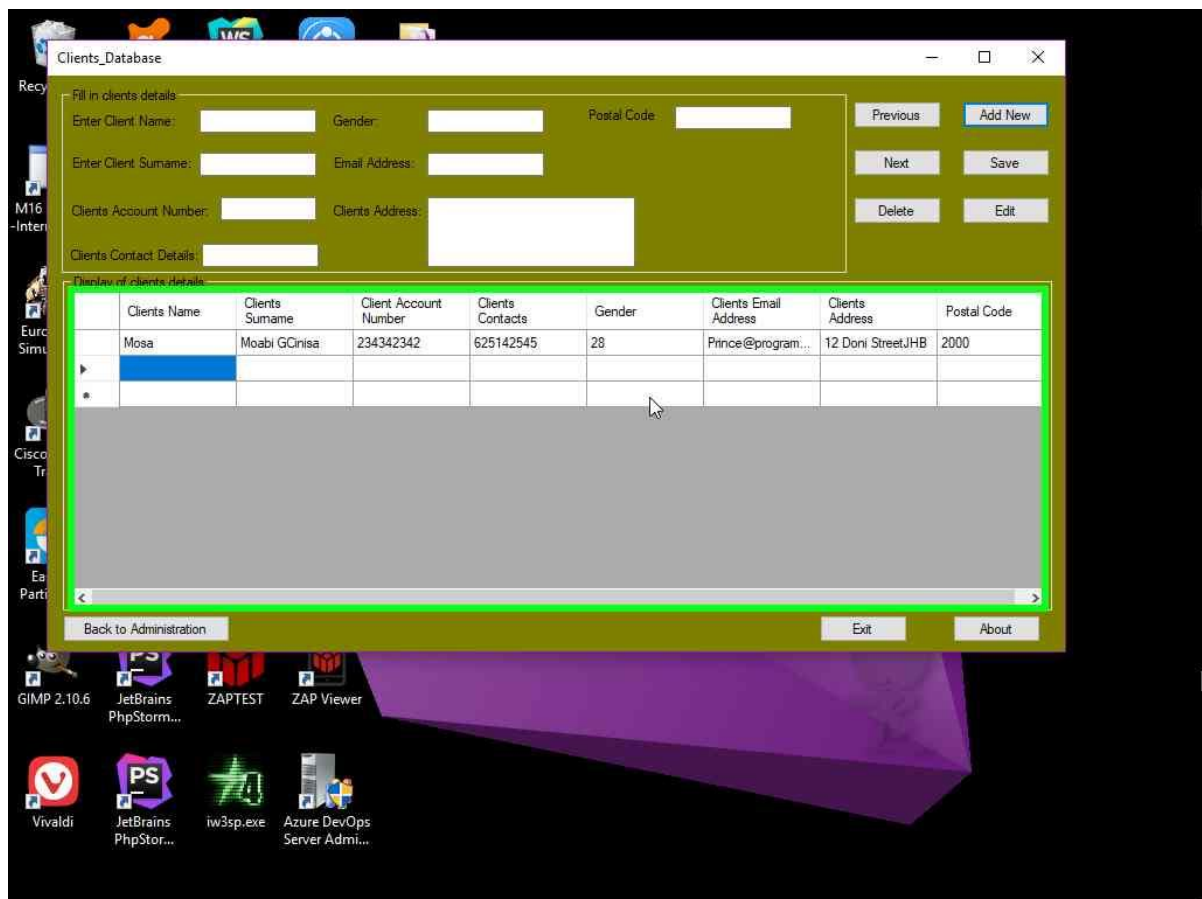
Step 107: (2019/04/11 00:25:16) User left click on "Add New (button)" in "Clients_Database"



Step 107 screenshot.

[Previous](#) [Next](#)

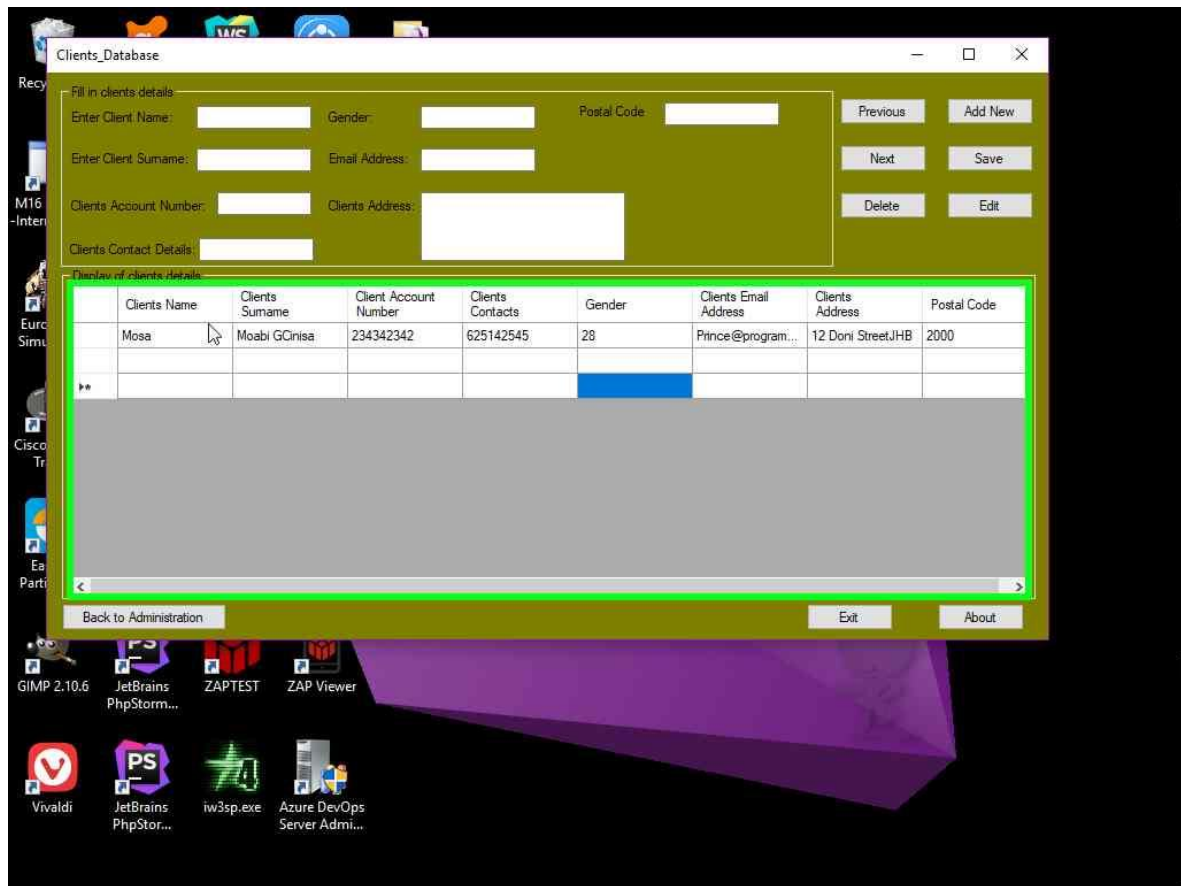
Step 108: (2019/04/11 00:25:20) User left click on "Gender Row 2 (item)" in "Clients_Database"



Step 108 screenshot.

[Previous](#) [Next](#)

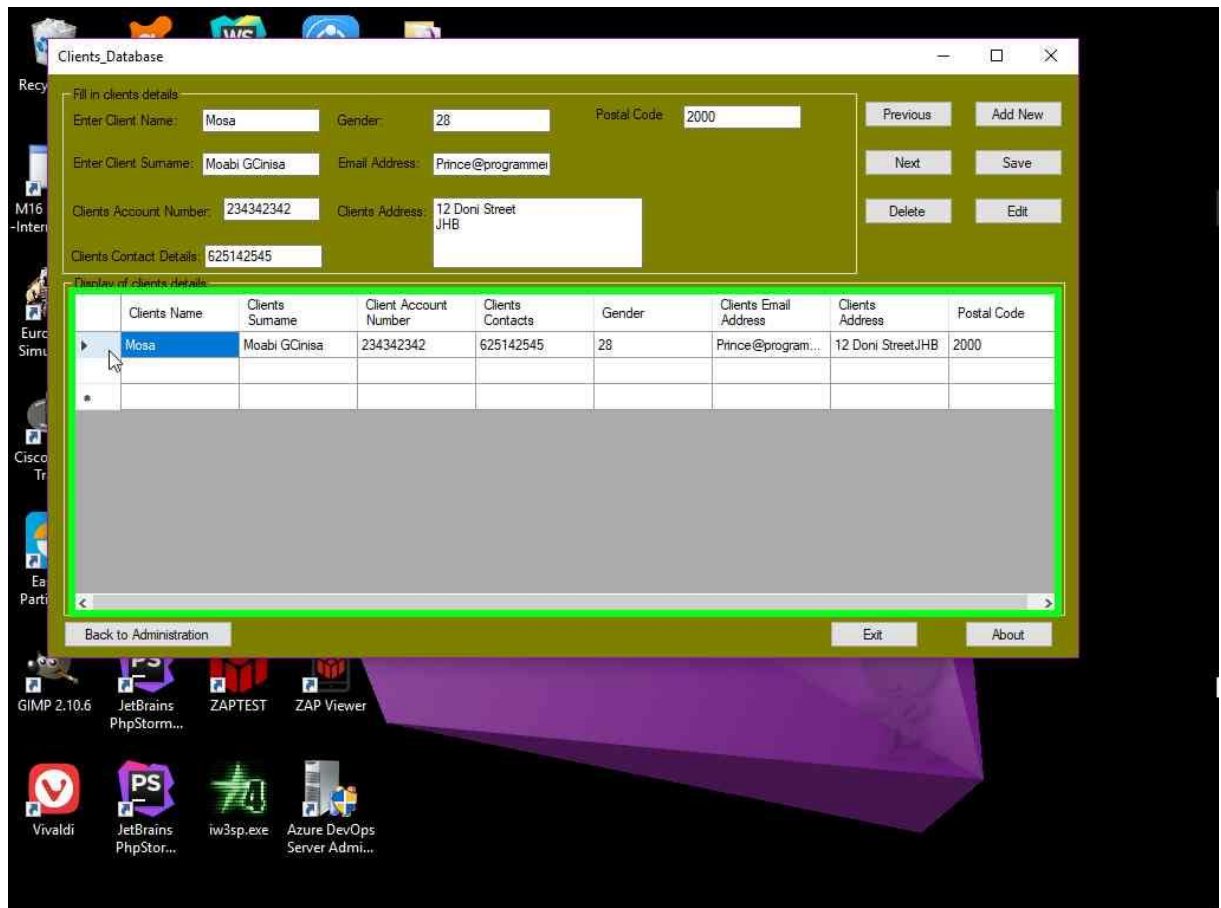
Step 109: (2019/04/11 00:25:23) User left click on "Clients Name Row 0 (item)" in "Clients_Database"



Step 109 screenshot.

[Previous](#) [Next](#)

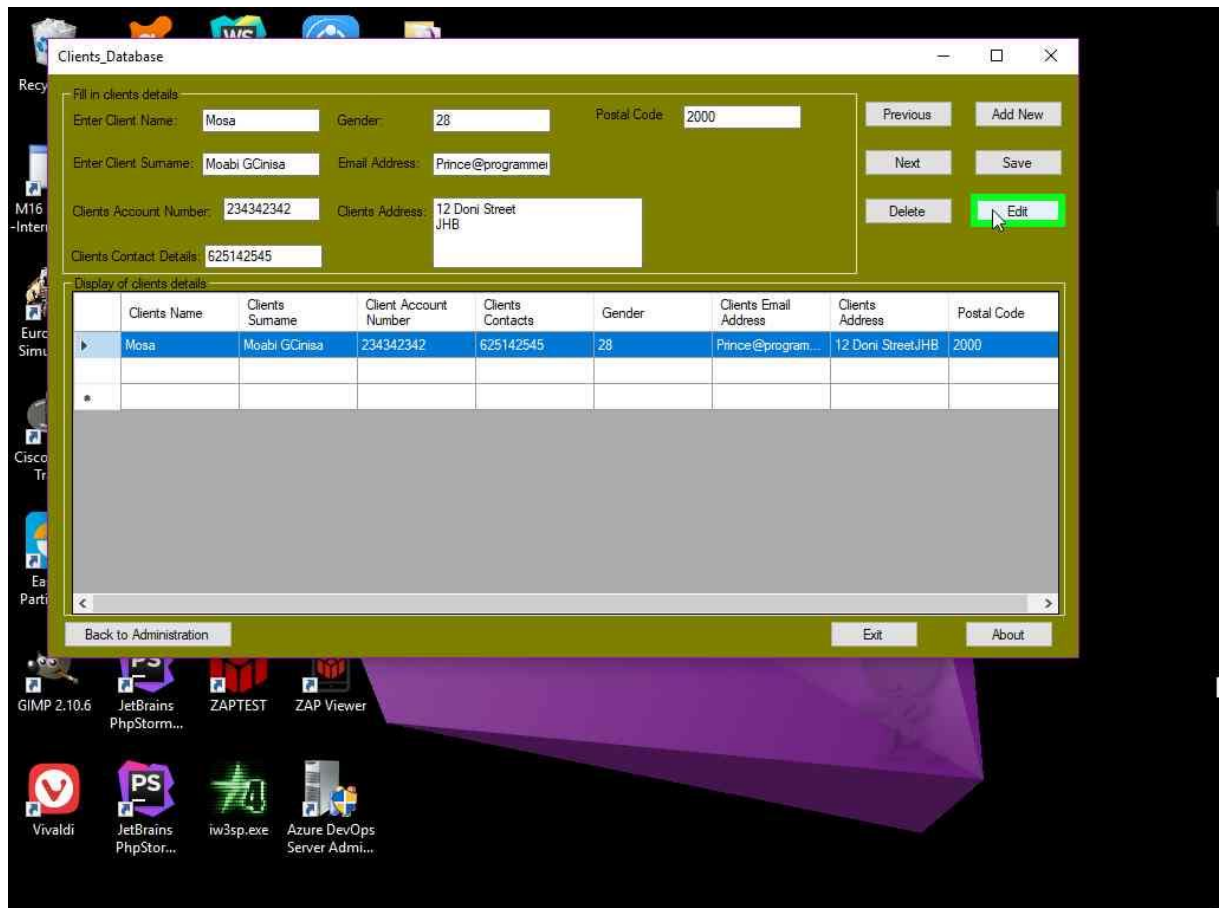
Step 110: (2019/04/11 00:25:25) User left click on "Row 0 (header)" in "Clients_Database"



Step 110 screenshot.

[Previous](#) [Next](#)

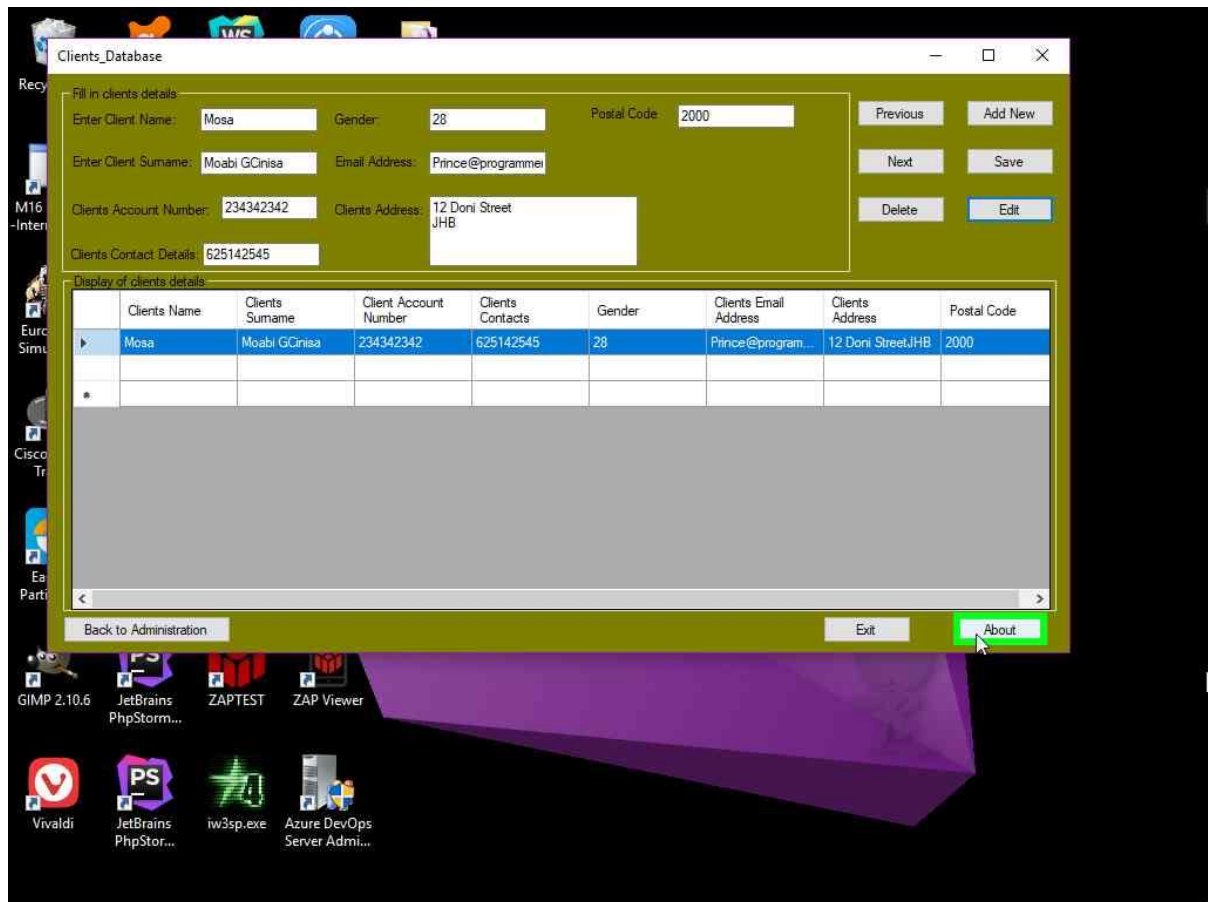
Step 111: (2019/04/11 00:25:31) User left click on "Edit (button)" in "Clients_Database"



Step 111 screenshot.

[Previous](#) [Next](#)

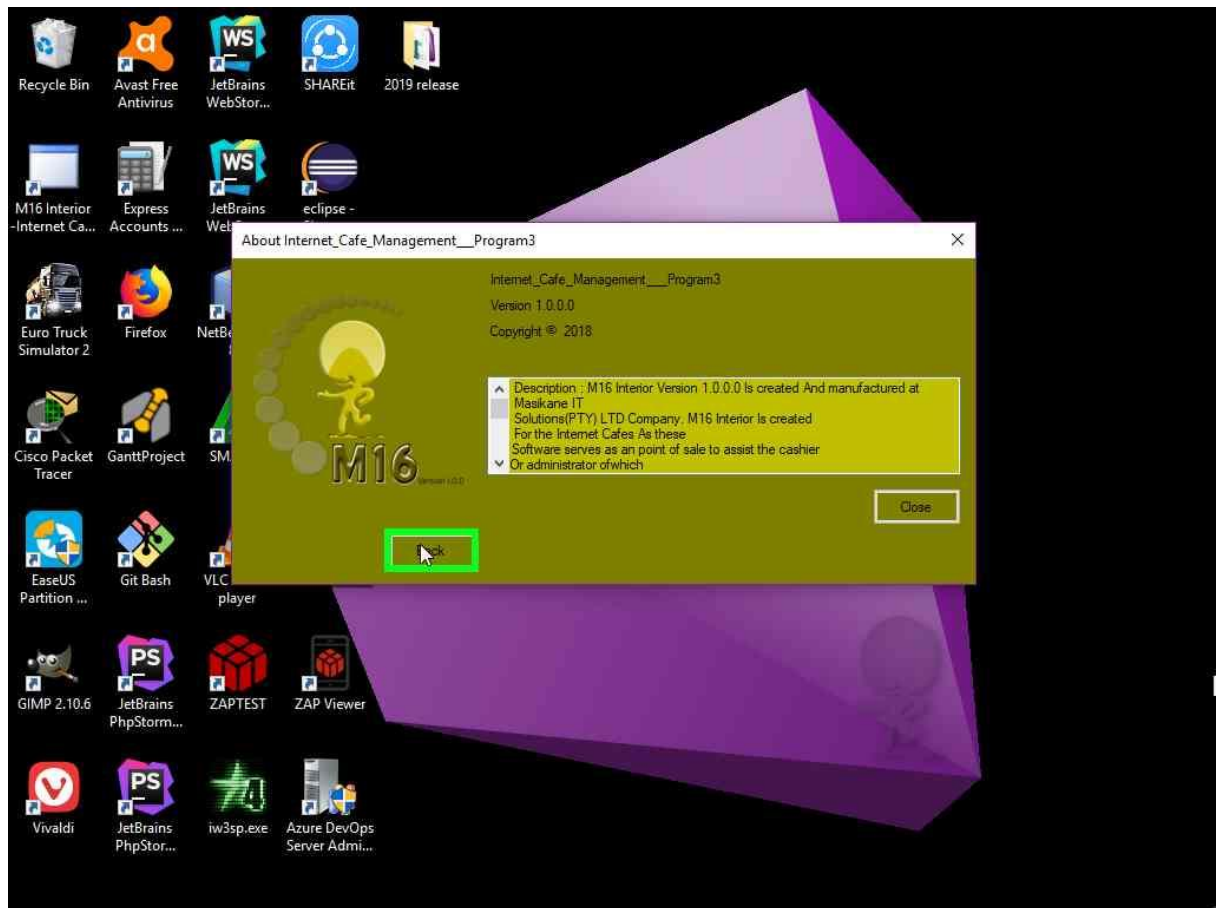
Step 112: (2019/04/11 00:25:41) User left click on "About (button)" in "Clients_Database"



Step 112 screenshot.

[Previous](#) [Next](#)

Step 113: (2019/04/11 00:25:43) User left click on "Back (button)" in "About Internet_Cafe_Management__Program3"



Step 113 screenshot.

[Previous](#) [Next](#)

Step 114: (2019/04/11 00:25:47) User left click on "Exit (button)" in "Main Administration"



Step 114 screenshot.

[Previous](#) [Next](#)

Step 115: (2019/04/11 00:25:58) User left click on "Column right (button)"



Step 115 screenshot.

[Previous](#) [Next](#)

Step 116: (2019/04/11 00:26:00) User left click on "Steps Recorder - 1 running window (button)"



Step 116 screenshot.

[Return to top of page...](#)

Additional Details

The following section contains the additional details that were recorded. These details help accurately identify the programs and UI you used in this recording. This section may contain text that is internal to programs that only very advanced users or programmers may understand.

Please review these details to ensure that they do not contain any information that you would not like others to see.

Recording Session: 2019/04/11 00:18:07 - 00:26:02

Recorded Steps: 116, Missed Steps: 0, Other Errors: 0

Operating System: 15063.0.amd64fre.rs2_release.170317-1834 10.0.0.0.2.48

[Return to top of page...](#)

