

# Superstore Dashboard



01-01-2017 - 30-12-2017



## View Selector

Sales

## Region

All

## Segment

- Consumer
- Corporate
- Home Office

## EXPORT



## SALES

\$ 733K  
▲ 20.4% Vs PY



## PROFIT

\$93K  
▲ 14.2% Vs PY



## # ORDERS

1,687  
▲ 28.3% Vs PY

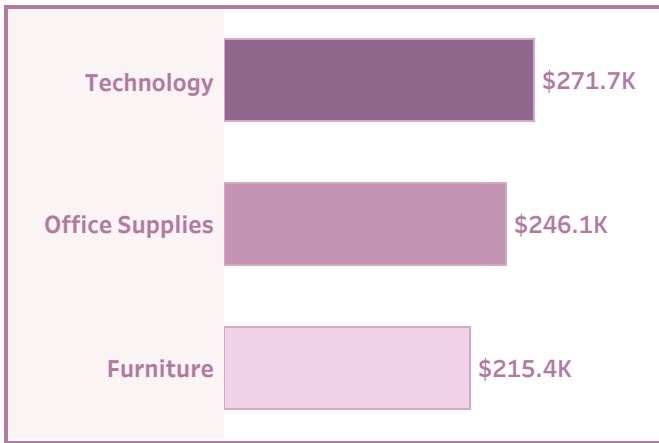


## # CUSTOMERS

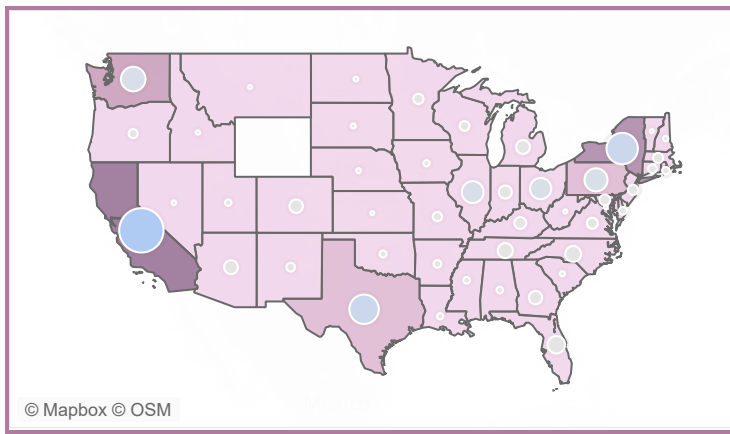
693  
▲ 8.6% Vs PY



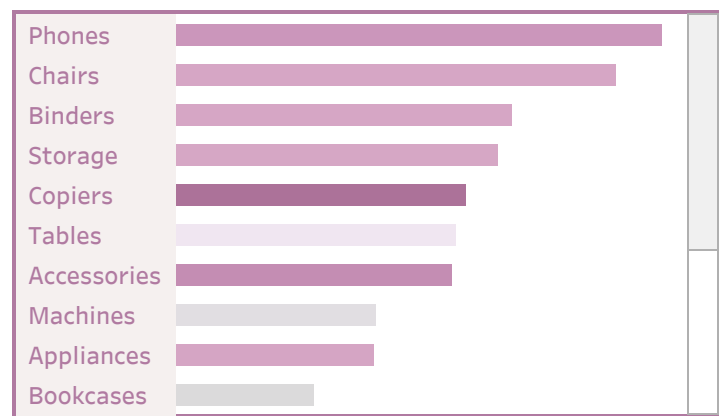
## Categories By Sales



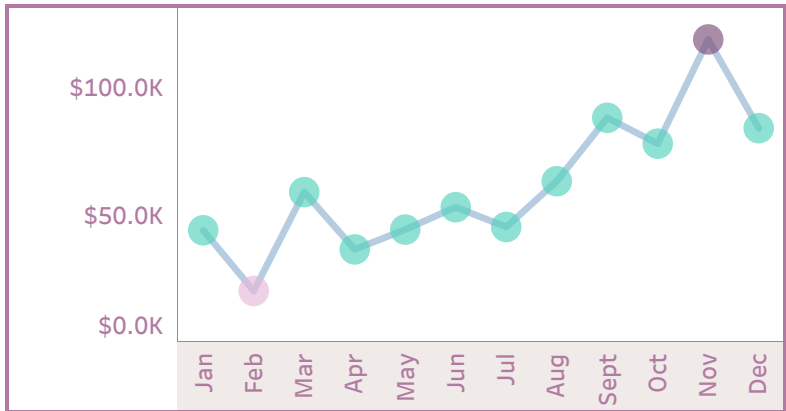
## Sales & Quantity Distribution By State



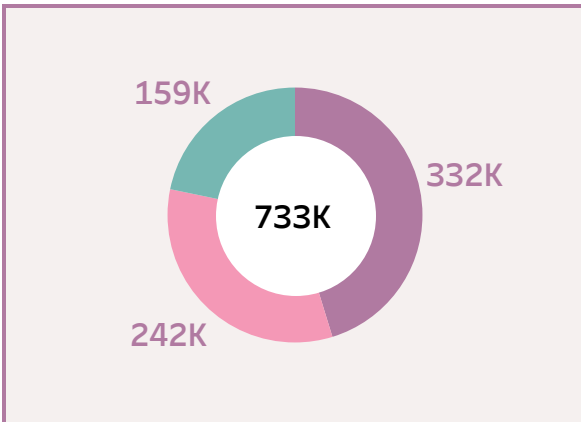
## Sub-Categories By Sales



## Sales By Month



## Segment Wise Sales



## Top 10 Customers

Rank	Customer Name	Sales
#1	Raymond Buch	\$14.2K
#2	Tom Ashbrook	\$13.7K
#3	Hunter Lopez	\$10.5K
#4	Seth Vernon	\$8.5K
#5	Grant Thornton	\$8.2K
#6	Helen Wasserman	\$8.2K
#7	Todd Sumrall	\$6.7K
#8	Rick Wilson	\$6.2K
#9	Pete Kriz	\$6.0K
#10	Karen Ferguson	\$5.8K