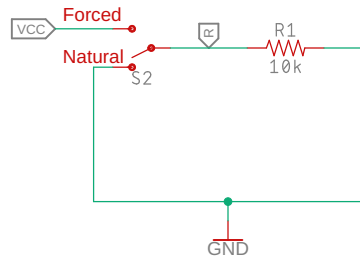
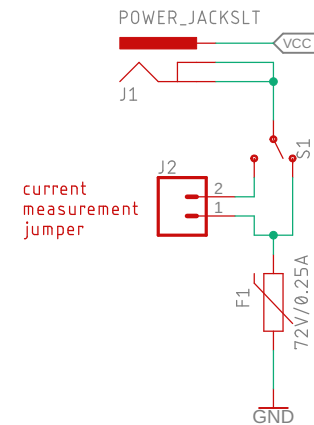


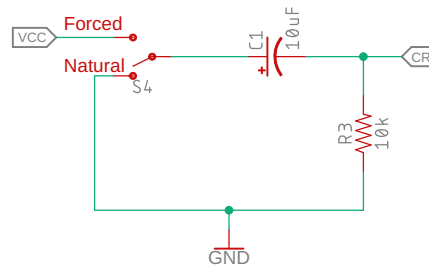
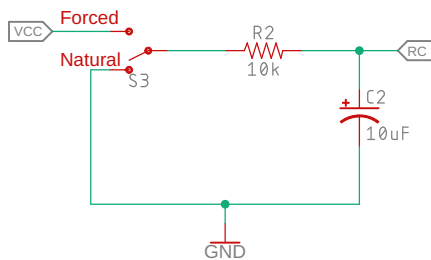
Resistor



Battery

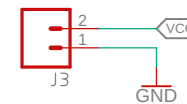


Capacitor

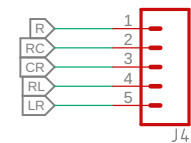


Test Points

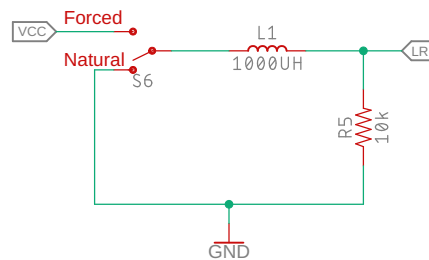
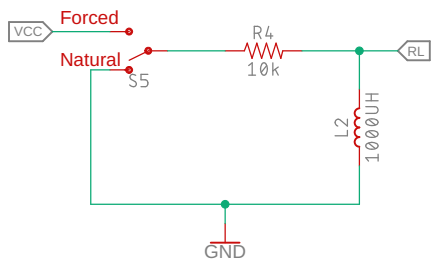
voltage measurement jumper



Signal Behavior Test Points



Inductor



Released under the Creative Commons
Attribution Share-Alike 4.0 License
<https://creativecommons.org/licenses/by-sa/4.0/>

TITLE: RLC Demonstration

Design by: Kenny Hora

REV:
>REV

Date: 9/8/2020 5:49 PM

Sheet: 1/1