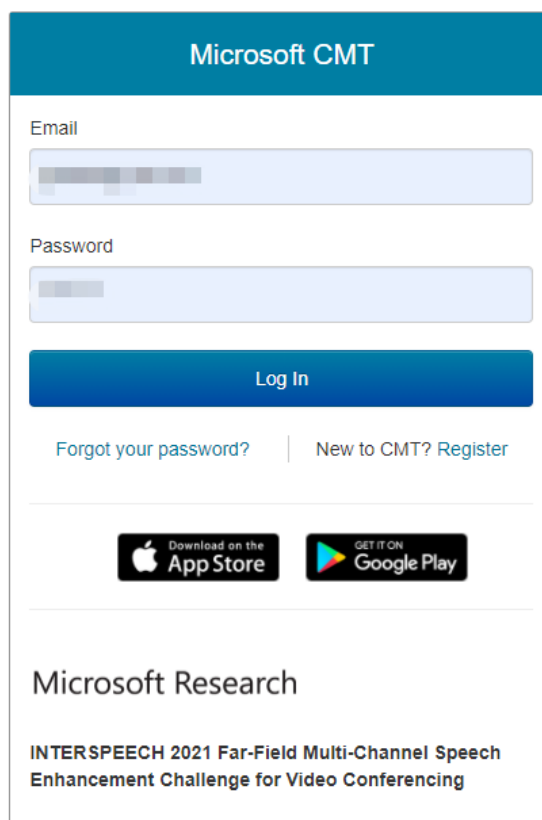


## Instruction of submission

### Step 1:

Please enter the following link and login with your CMT account. If you do not have the CMT account, please register with your email.

<https://cmt3.research.microsoft.com/CONFSPEECH2021>

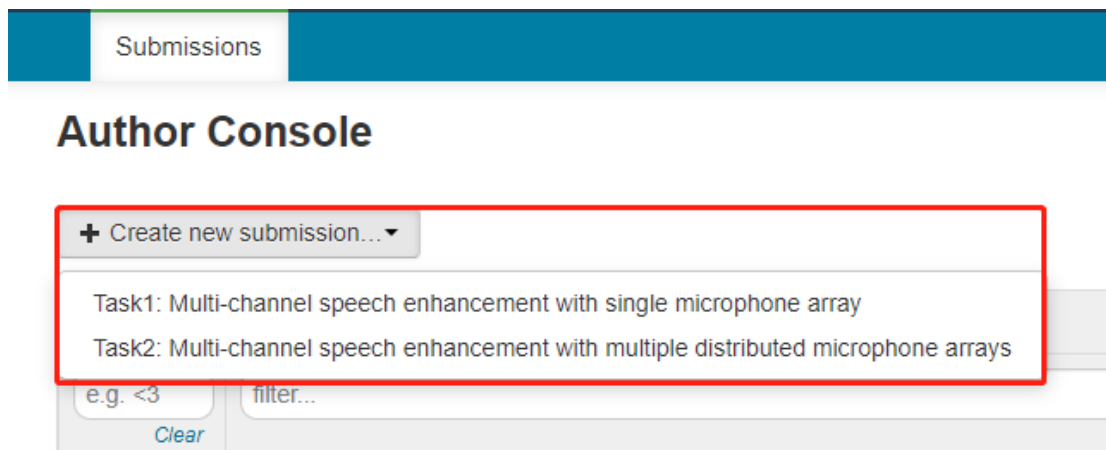


The image shows the Microsoft CMT login and registration page. It features a blue header with the text "Microsoft CMT". Below the header, there are two input fields: "Email" and "Password". A blue "Log In" button is positioned below the password field. Underneath the button, there are two links: "Forgot your password?" and "New to CMT? Register". At the bottom of the login section, there are two app store logos: "Download on the App Store" and "GET IT ON Google Play". Below these logos, the text "Microsoft Research" is displayed, followed by the challenge name: "INTERSPEECH 2021 Far-Field Multi-Channel Speech Enhancement Challenge for Video Conferencing".

Fig.1

### Step 2:

Please click "create new submission" and select your participated tasks.



The image shows the "Author Console" interface. At the top, there is a blue header with the word "Submissions". Below the header, the title "Author Console" is displayed. A red box highlights a dropdown menu labeled "+ Create new submission...". The dropdown menu is open, showing two options: "Task1: Multi-channel speech enhancement with single microphone array" and "Task2: Multi-channel speech enhancement with multiple distributed microphone arrays". Below the dropdown menu, there is a search bar with the text "e.g. <3" and a "filter..." button. A "Clear" button is also visible at the bottom of the search bar.

Fig.2

### Step 3:

Task Task1 as example, please look at the Fig. 4 and pay attention to the following items:

- 1) Please input the title with your team name and participated task. E.g. TencentEtherealAudioLab\_Task1
- 2) Please add the email address of your team members.
- 3) Please upload your system description with your team name, task, and full affiliation name.  
E.g. TencentEtherealAudioLab\_Task1\_Tencent.pdf



Fig.3

Fig.4

#### Step 4:


After clicking the “submit”, you will get the following information. Please click “Done”.

Fig.5

#### Step 5:

Please click “Back to Author Console” to submit your enhanced evaluation test audio set.

## Submission Summary

Conference Name	INTERSPEECH 2021 Far-Field Multi-Channel Speech Enhancement Challenge for Video Conferencing
Track Name	Task1: Multi-channel speech enhancement with single microphone array
Paper ID	8
Paper Title	TencentEtherealAudioLab_Task1
Created on	2021/3/8上午11:16:17
Last Modified	2021/3/8上午11:16:17
Authors	
Submission Files	<a href="#">TencentEtherealAudioLab_Task1_Tencent.pdf</a> (526.7 Kb, 2021/3/8上午11:16:11)

[Edit Submission](#)
[Back to Author Console](#)

Fig.6

**Step 6:** Please click “Upload Supplementary Material” in Author Console.


## Author Console

Create new submission

1 - 1 of 1


Show 25 50 100 All

Clear All Filters

Paper ID	Title	Track	Files	Actions
8	TencentEtherealAudioLab_Task1	Task1: Multi-channel speech enhancement with single microphone array	<b>Submission files:</b>  TencentEtherealAudioLab_Task1_Tencent.pdf <b>Supplementary File Not Uploaded</b>	<b>Submission:</b> <a href="#">Edit Submission</a> <a href="#">Edit Conflicts</a> <a href="#">Delete Submission</a> <b>Supplementary Material:</b> <a href="#">Upload Supplementary Material</a>

Files

Submission files:

 TencentEtherealAudioLab\_Task1\_Tencent.pdf  
**Supplementary File Not Uploaded**

Actions

Submission:

[Edit Submission](#) [Edit Conflicts](#) [Delete Submission](#)  
**Supplementary Material:**  
[Upload Supplementary Material](#)

Fig.7

**Step 7:** Please upload your enhanced evaluation test audio set in “zip” format with your team name and participated task. E.g. TencentEtherealAudioLab\_Task1.zip. And click “save”.


## Upload Supplementary Material

Paper ID: 8

Title: TencentEtherealAudioLab\_Task1

Track: Task1: Multi-channel speech enhancement with single microphone array

## FILES

You can upload from 1 to 1 files. Maximum file size is 700 Mb. We accept zip,  formats.

Drop files here  
-or-

[Upload from Computer](#)
[Save](#)
[Cancel](#)

Fig.8

Submissions

## Upload Supplementary Material

**Paper ID:** 8

**Title:** TencentEtherealAudioLab\_Task1

**Track:** Task1: Multi-channel speech enhancement with single microphone array

FILES

You can upload from 1 to 1 files. Maximum file size is 700 Mb. We accept zip, tar formats.

TencentEtherealAudioLab\_Task1.zip (226 Kb, 2021/3/8上午11:27:47) ✕

Save

Cancel

Fig.9

**Step 8:** Then the submission is completed. You can edit your submission before the deadline.

Submissions

## Submission Summary

Conference Name	INTERSPEECH 2021 Far-Field Multi-Channel Speech Enhancement Challenge for Video Conferencing
Track Name	Task1: Multi-channel speech enhancement with single microphone array
Paper ID	8
Paper Title	TencentEtherealAudioLab_Task1
Created on	2021/3/8上午11:16:17
Last Modified	2021/3/8上午11:16:17
Authors	
Submission Files	TencentEtherealAudioLab_Task1_Tencent.pdf (526.7 Kb, 2021/3/8上午11:16:11)
Supplementary Files	TencentEtherealAudioLab_Task1.zip (226 Kb, 2021/3/8上午11:27:47)

Edit Submission

Back to Author Console

Fig.10