DATA STANDARDS BODY

Standards Assessment Framework

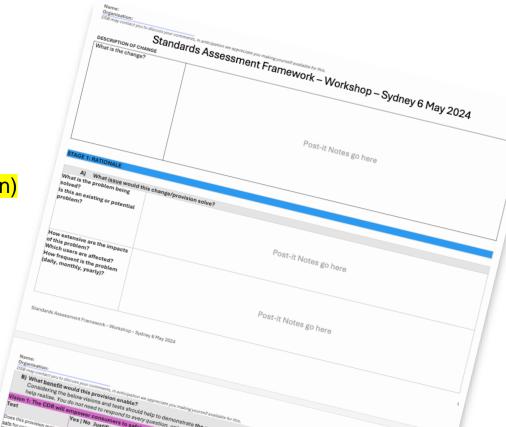
Workshop Activity Instructions

ACTIVITIES

OVERVIEW

The activities

- 1. Activity 1: Individual Assessment (30 min)
- 2. Activity 2: Pitch and Critique (40 min)
- 3. Activity 3: Group Presentation Prep (15 min)
- 4. Activity 4: Group Presentations (30 min)



ACTIVITIES

OVERVIEW

Our asks

- Write your name and organisation on your templates
- Wear multiple hats consider things from consumer, data holder, and data recipient perspectives
- Work quickly we have tight timeframes for each activity
- Push a change through the framework
- Critique assessments and <u>the framework</u>
- Present (as a group) your changes, pass/fail rationale, and framework feedback



Activities

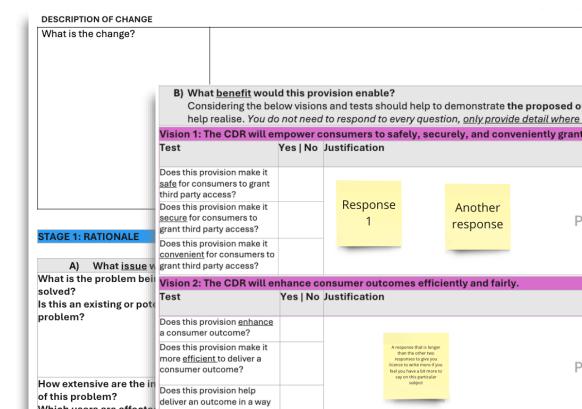
Activity 1: Individual assessment



Instructions

On your own:

- Scan the framework (pages 1 5 of the Activity Pack)
- Respond based on your use case (pages 2 5 of the Activity Pack)
- Note any issues and gaps with the framework
- 10 minutes per stage
- Does the use case pass or fail?



Next activity: Pitch and critique



Activities

Activity 2: Pitch and Critique



Instructions

Per person

5 min Pitch:

- Pitch your use case to your group
- Did it pass or fail the framework test?
- What framework issues and gaps exist?

5 min Critique:

 Using post-its, give group feedback on individual assessments





Activities

Activity 3: Group Presentation Prep




Instructions

As a group, on the butcher's paper:

- Describe each use case
- Include pass/fail rationale for each use case
- Outline key points of framework feedback
- Select the presenter(s)
- · When finished, put it on the wall

(Template to transcribe onto butcher's paper on page 6 of the Activity Pack)







Activity 4: Group Presentations



Instructions

Group presenter(s) to share their:

- Use cases
- Pass/fail rationale
- Framework feedback



Data Standards Body

t +61 2 6263 4611

e contact@consumerdatastandards.gov.au

w consumerdatastandards.gov.au

