

---

# LILLIAN KING

---

M. 0430 431 583 / E. LILLIAN\_KING@LIVE.COM.AU



LOGO HERE

## CALCULATORS

We have a huge range of free calculators to help you work out your mortgage repayments, find out your borrowing power, check your stamp duty charges and more.

### BORROWING POWER



Your borrowing power is a critical number to know because it tells you exactly how much you can spend on a property.

CALCULATE

### EXTRA REPAYMENTS



There are several factors that determine what repayments will be and our loan repayment calculator can help you estimate your repayments.

CALCULATE

### STAMP DUTY



Find out how much you need to set aside for Stamp Duty and what the requirements are in your state or territory using our stamp duty calculator.

CALCULATE

LOGO HERE

# CALCULATOR TITLE

BANNER ADVERTS HERE

HANDY  
HINT  
MAKE REPAYMENTS  
AT A HIGHER RATE



## CALCULATORS

> BORROWING POWER

REPAYMENTS

EXTRA REPAYMENTS

INCOME TAX

STAMP DUTY

EQUIPMENT FINANCE

LOAN COMPARISON

RETIREMENT PLANNER

LIFE INSURANCE

## HOW MUCH CAN I BORROW?

### PROPOSED LOAN

INTEREST RATE

LOAN LENGTH (YEARS)

### INCOME

APPLICANT 1

GROSS

APPLICANT 2

GROSS

OTHER INCOME 1

GROSS

OTHER INCOME 2

GROSS

GROSS RENT

### MONTHLY EXPENSES

SINGLE/COUPLE

LIVING EXPENSES

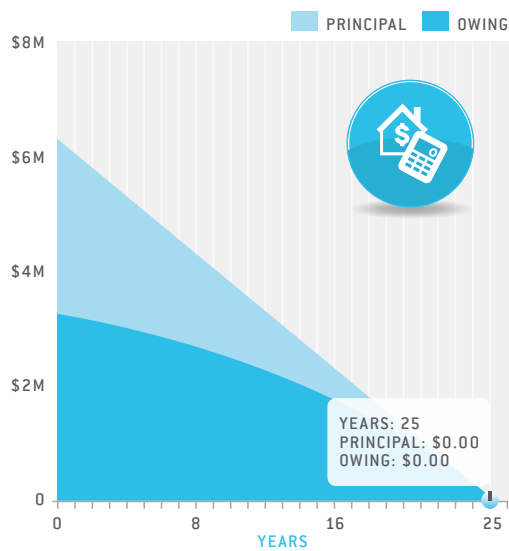
OTHER LOAN REPAYMENTS

TOTAL CREDIT CARD LIMIT

DEPENDANTS

## GRAPH

LOAN SCHEDULE



BORROW UP TO  
\$3,170,000

MONTHLY REPAYMENTS  
\$20,911.52

## CONTACT AN EXPERT

FULL NAME:

EMAIL:

PHONE:

SUBURB/POSTCODE:

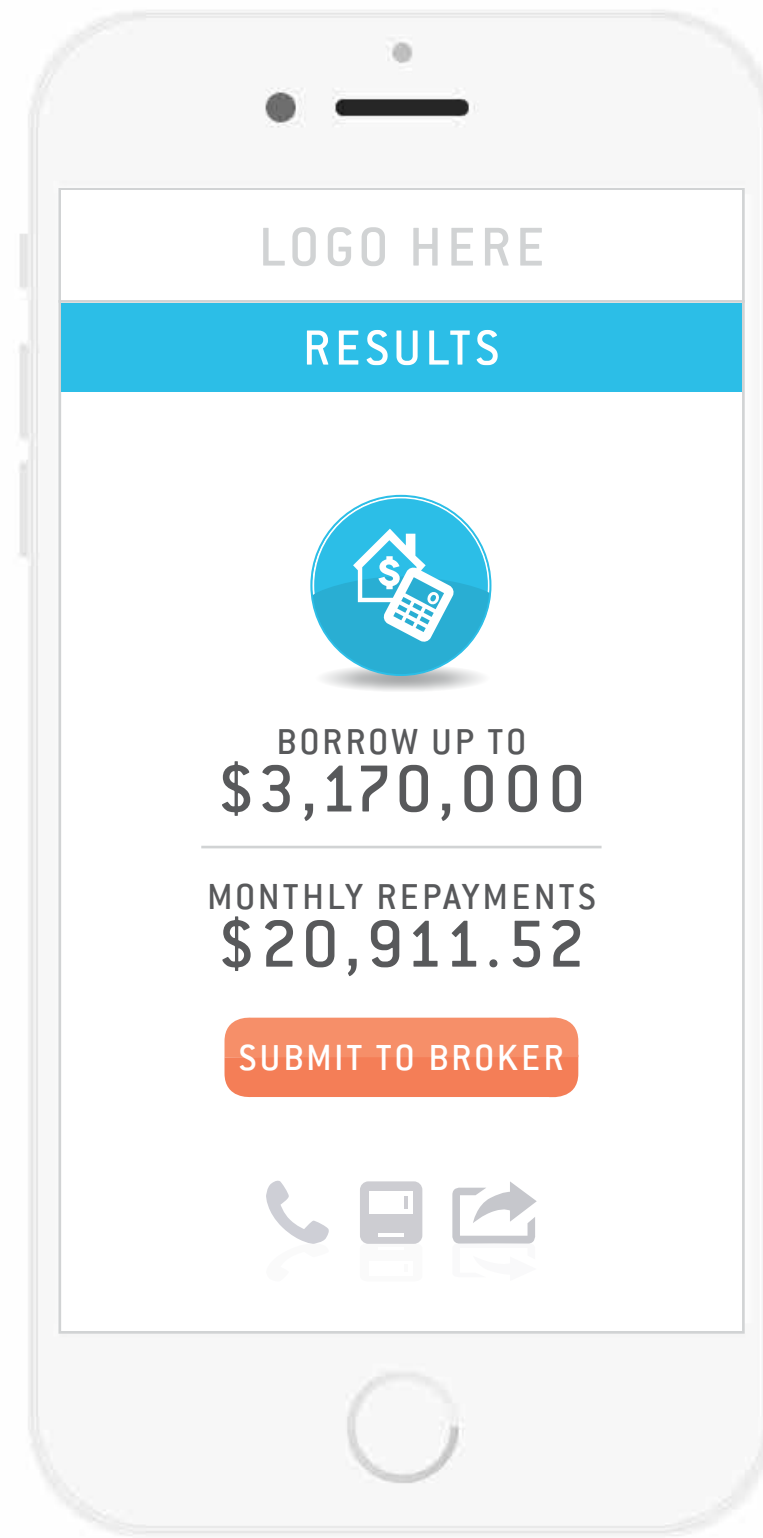
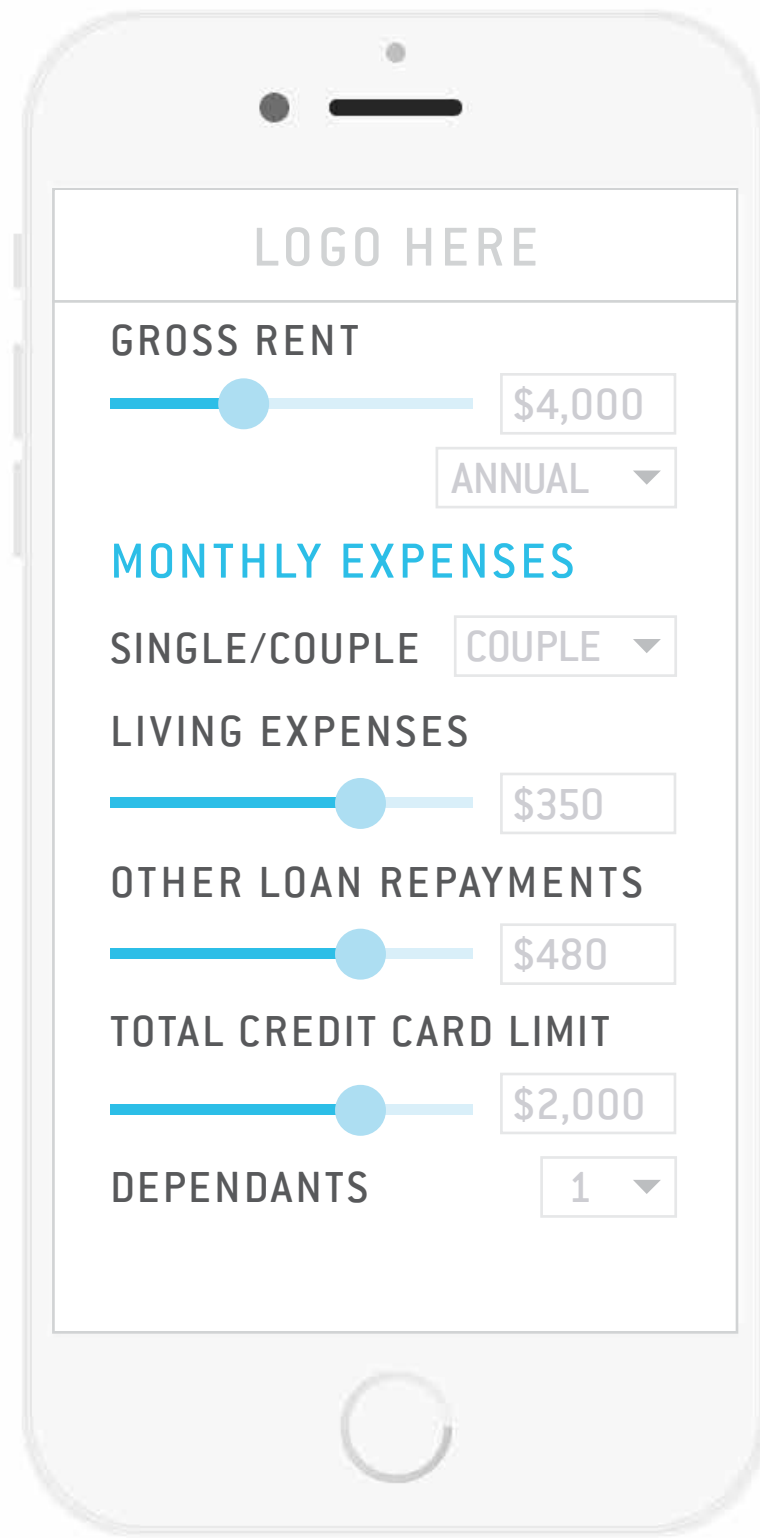
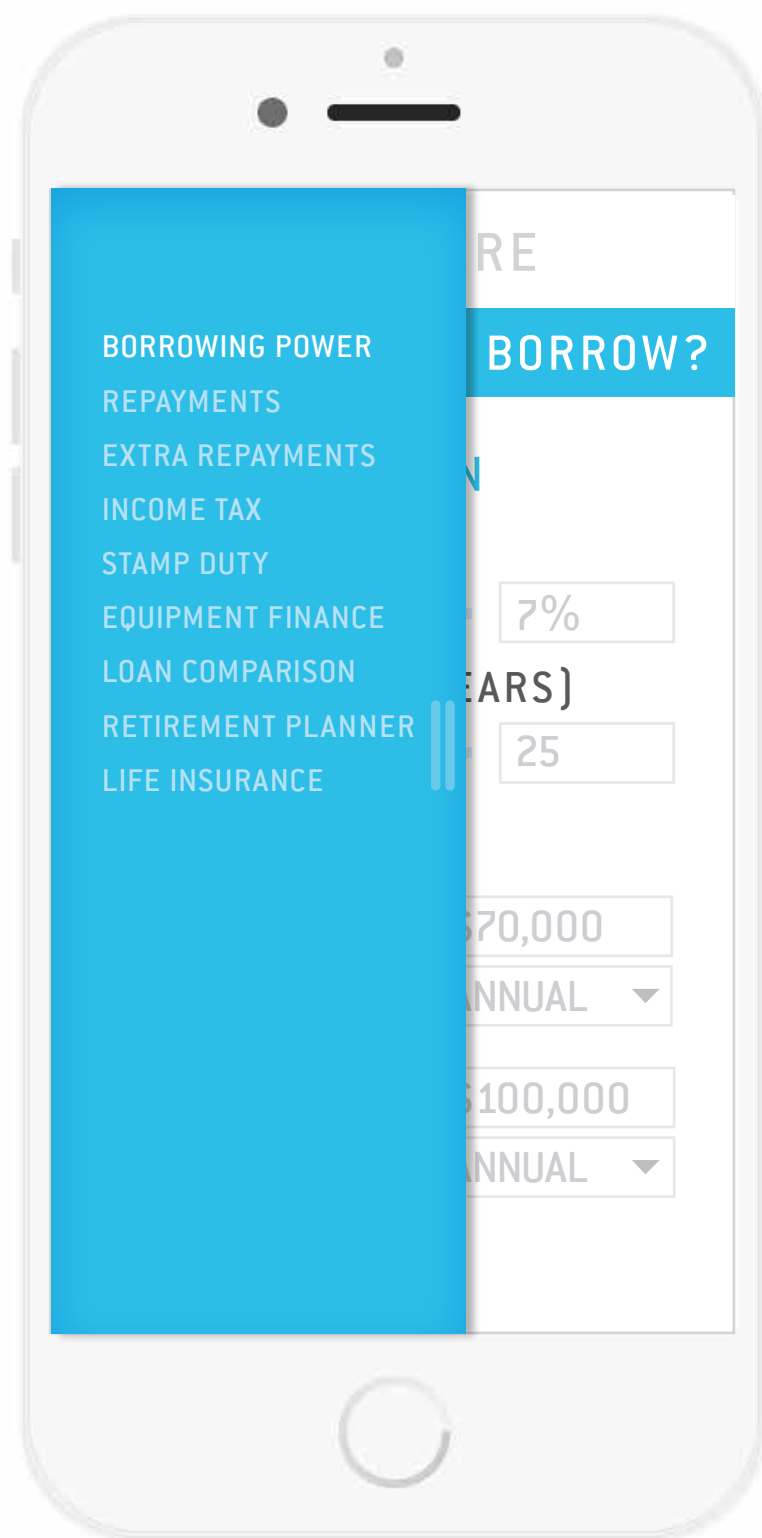
LOAN AMOUNT:

LOAN TYPE:

COMMENTS

SUBMIT TO BROKER

DISCLAIMER | ASSUMPTIONS



## CALCULATE YOUR REPAYMENTS

LOGO  
HERE

◀ \$340,000 ▶

◀ 6.00% ▶

CALCULATE REPAYMENTS

## COMPARE YOUR LOAN

◀ \$340,000 ▶

◀ 6.00% ▶

COMPARE MY LOAN

CALCULATE YOUR REPAYMENTS

LOGO  
HERE

\$340,000

6.00%

CALCULATE REPAYMENTS

COMPARE YOUR LOAN

\$340,000

6.00%

COMPARE MY LOAN

## CALCULATE YOUR REPAYMENTS

LOGO  
HERE

\$340,000

6.00%

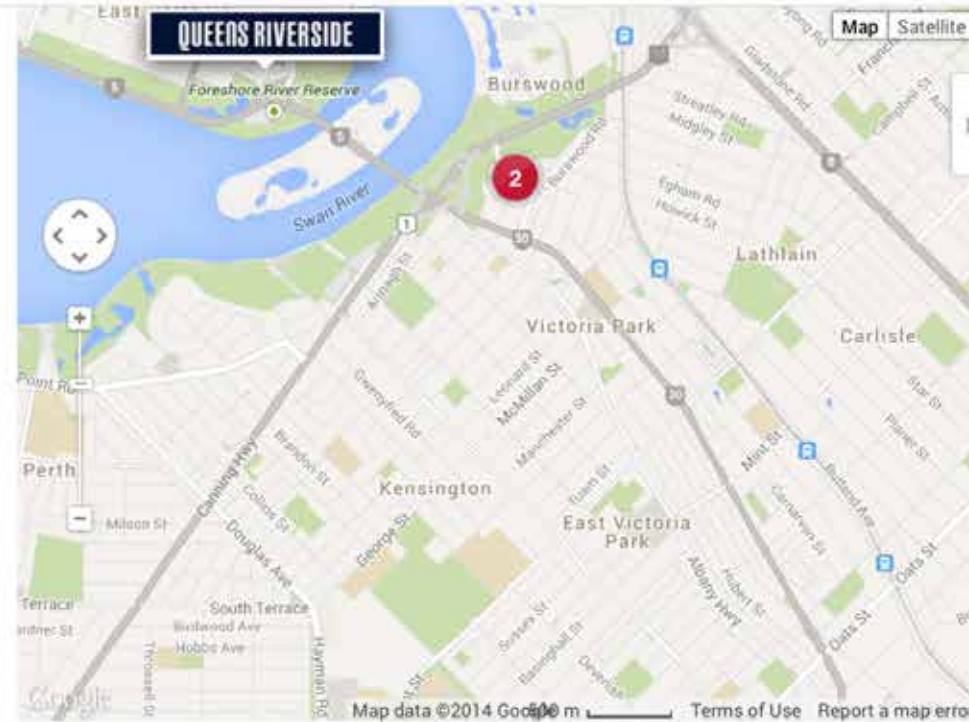
CALCULATE REPAYMENTS

## COMPARE YOUR LOAN

\$340,000

6.00%

COMPARE MY LOAN



Find new apartments and off the plan investment properties on Australia's no. 1 property site

Victoria Park, WA 6100



Perth City

East Perth

Fremantle

Northern Region

COMPARE YOUR LOAN

\$340,000

6.00%

COMPARE MY LOAN



**WARNING:** THIS EXAMPLE IS FOR ILLUSTRATIVE PURPOSES ONLY. WE ARE NOT SUGGESTING THAT REALESTATE.COM.AU WILL ALLOW YOU TO ADVERTISE ON THEIR SITE WITH A LEAD-GRABBER WIDGET OR IN A LOCATION LIKE THIS. BUT IF THEY WANTED TO, THIS IS AN EXAMPLE OF THE TYPE OF PLACE THEY MIGHT ALLOW YOU TO PLACE IT.





---

M. 0430 431 583 / E. [LILLIAN\\_KING@LIVE.COM.AU](mailto:LILLIAN_KING@LIVE.COM.AU)

---