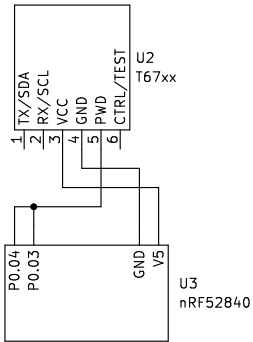
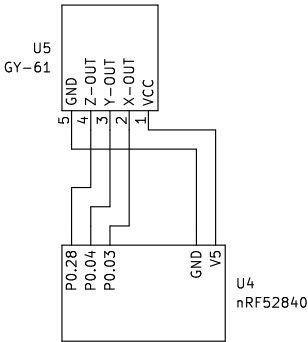


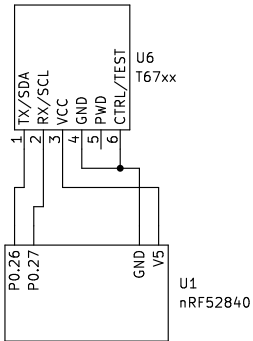
PWM Connection



Analog Connection



I2C Connection



|                                   |       |         |
|-----------------------------------|-------|---------|
| Sheet: /                          |       |         |
| File: nRF52840_diagrams.kicad_sch |       |         |
| Title:                            |       |         |
| Size: A4                          | Date: | Rev:    |
| KiCad E.D.A. kicad 7.0.9          |       | Id: 1/1 |