



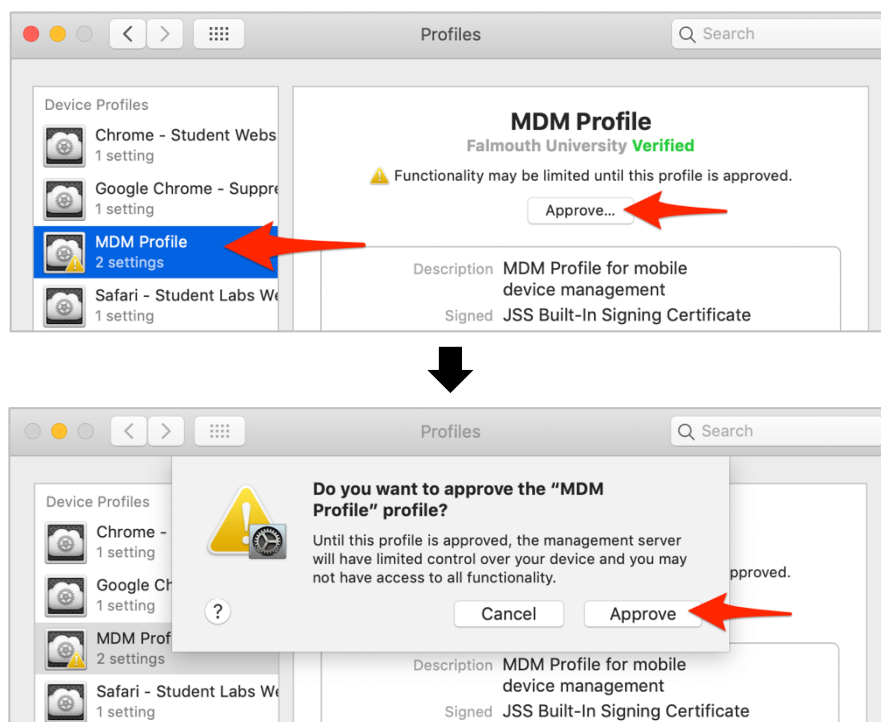
Jamf Pro – MDM Profile Approval

If you are using macOS High Sierra, Mojave or Catalina, you must approve your Jamf Pro enrolment to manage security-sensitive settings.

1. Locate and open:



2. In the **Profiles** dialog box, locate the **MDM profile** it will have a  badge if it requires **Approval**.
3. Select the **MDM profile**, click the **Approve** button on the right, and follow the prompts.



4. Once approved the **MDM Profile** will display **Verified**.

