




**BIT**REGION

Getting Started - Manual

## 1. Have a Bitcoin wallet from any of these providers.



**BLOCKCHAIN** : [www.blockchain.info/wallet/new](http://www.blockchain.info/wallet/new)


**BITX** : [www.bitx.co/in/global/en/signup](http://www.bitx.co/in/global/en/signup)

**ECOIN** : [www.e-coin.io/sign-up](http://www.e-coin.io/sign-up)

- i. Register your email to get your wallet address
- ii. Buy at least BTC0.2 into your wallet

Income in Bitregion will be directly debited to this Bitcoin wallet. Please link this Bitcoin wallet to your debit/credit card, or bank account to ensure you can use it for daily use (similar to PayPal, Skrill, Neteller and etc.)

Note: If you are an existing Bitcoin user, you can use your existing Bitcoin wallet from your preferred exchanger



## 2. Register your account with Bitregion

i. [www.bitregion.com/signup](http://www.bitregion.com/signup)



The image shows a screenshot of the BitRegion website's sign-up page. The background is dark with a faint pattern of Bitcoin coins. The BitRegion logo is prominently displayed at the top. Below the logo, the text "Sign Up New Account" is centered. There are three input fields for "Email", "Password", and "Confirm Password". Below these fields is a yellow "Sign Up" button. Underneath the button is a link that says "Already a member? Login Now!". At the bottom of the form, it says "Sponsored by : trump". In the bottom left corner, there is a link "Back to Website". In the bottom right corner, there is a language selector showing a flag and the word "English" with a dropdown arrow.

**BITREGION**

**Sign Up New Account**

Email

Password


Confirm Password

**Sign Up**

[Already a member? Login Now!](#)

Sponsored by : trump


[Back to Website](#)

 English ▼



## 2. Register your account with Bitregion

ii. Verify your email address




## 2. Register your account with Bitregion

iii. Update your profile details

*\* Username is for referral ID affiliate system*

Please complete the information below to continue



Profile Picture


Upload Photo

**Username**


**Firstname**

**Lastname**

**Country**

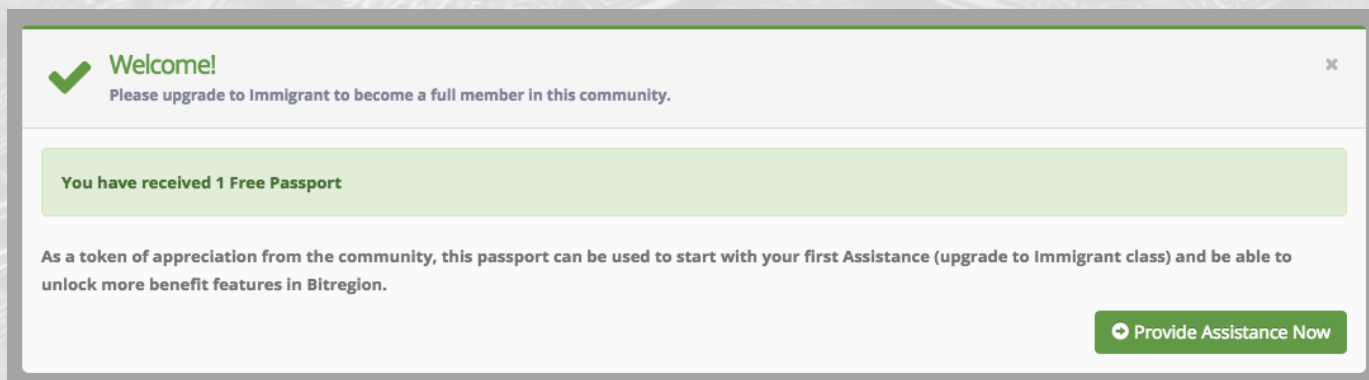
 Australia ▼

Continue

 English ▼

### 3. Provide Assistance to become our member

i. You need to become a member to enjoy all the benefits. Click on Provide Assistance to start tracking your Assistance and Give Back process



NOTE: You received 1 FREE PASSPORT as an incentive from the community to become our member. Every transaction in Bitregion requires a Passport to progress.

### 3. Provide Assistance to become our member

ii. Click on Upgrade to Immigrant to start sending Assistance to existing member (your 1<sup>st</sup> Generation Line upline)

#### Assistance & Give Back

abuyazid  
Non-Member

Upgrade to Immigrant

Potential Member Assistant	3
Potential Assistant Earning	฿ 0.45
Amount To Assist	฿ 0.15000000
Wallet Address	<a href="#">Update Wallet</a>

### 3. Provide Assistance to become our member

iii. Once you click “Accept”, the FREE Passport will be utilized to process your Upgrade class

You are about to Upgrade your account. ×

By agreeing to accept, your Passport will be automatically deducted for this upgrade. You have ONE hour to make the payment in bitcoin before the upgrade expires. Please ensure you have sufficient BTC to upgrade as there is no refund for passport allowed.



### 3. Provide Assistance to become our member

iv. Please update your Bitcoin wallet.

*\* This is to ensure that Assistance received in Bitregion will directly be debited into your Bitcoin wallet.*

**Bitcoin Wallet**

- Please update your bitcoin wallet address

**Bitcoin Wallet**

Configure your Bitcoin Wallet to receive assistance & request GH

Wallet Address

Please do not exchange the private keys with anyone else.

Update Bitcoin Wallet

Update Bitcoin Wallet

### 3. Provide Assistance to become our member


v. Please send Bitcoin (from your registered wallet in Step 1.i) to the address mentioned on your Upgrade process page.

*\* The wallet is belong to your 1<sup>st</sup> Generation upline. Your Bitcoin is sent directly to his/her wallet (Member-to-Member direct Assistance)*

**Upgrade**

To upgrade your account, you must provide assistant to qualified member. Please make your payment using Bitcoin as the following information below. You have 1 hour to complete this transaction.

Bitcoin QR



Address

Amount

NOTE: Your position in the Bitregion hierarchy is reserved during this process. Please complete this transaction within 60 minutes, otherwise your position will be re-open to other members and the FREE Passport given is forfeited.

### 3. Provide Assistance to become our member

vi. Wait until your Upgrade class transaction is cleared. This may take a while as this requires propagation from Bitcoin system. Once it is cleared, your status will be changed to “Immigrant”.

Home

1.00

0.75

0.50


0.25

0.00

**₺0.00000000**  
Assistant Given

**₺0.00000000**  
Assistant Received


**1**  
Members




turk  
Immigrant

Upgrade To Visa Holder

Assistance & Give Back



turk  
Immigrant

**Upgrade to Visa Holder** 

Potential Member Assistant	9
Potential Assistant Earning	<b>₺ 4.05</b>
Amount To Assist	<b>₺ 0.45000000</b>
Wallet Address	<b>1KWQDThh7azkhqivqnKbu3RgV2mnLvsRZE</b> <a href="#">Update Wallet</a>

NOTE: Every class has different benefits on the eligibility to get Assistance and other bonuses. You are advised to upgrade to the highest class soonest possible to maximize your earnings in Bitregion

## 4. Receiving Assistance and expanding your affiliate network

Once you are a member (Immigrant), you can start receiving Assistance of up to BTC0.45 from 3 new members.

- i. You can promote your URL (username) to your social network to earn Assistance from them. You can invite as many members as you can to get referral bonuses (for 10% direct sponsor bonus, up to 5% overriding unilevel bonus and up to 10% flexi-pairing bonus of their PH and Passport Fees).

**Referral Setting**

**Referral Setting**  
Configure your referral link attribute.

Referral Link	http://bitregion.com/ <b>Your Username</b>
Change Username	<input type="text" value="turk"/>
Update Setting	<b>Update Setting</b>




## 4. Receiving Assistance and expanding your affiliate network

ii. You can also register new member manually if you have their details.

*\* This is suitable if you act as their account manager*

**Register New Member**

**Register a new member**  
You will become this member direct's referral. You may choose his/her position under your network.

Username	<input type="text"/>
Minimum 5 character and maximum 12 character. Only letters and numbers are allowed.	
Firstname	<input type="text"/>
Lastname	<input type="text"/>
Country	 Australia ▼
This user must verify his/her email to complete this registration	
New Email	<input type="text"/>
New Password	<input type="password"/>

## 4. Receiving Assistance and expanding your affiliate network

- iii. You can manage your referral accounts to act on behalf of them. You can upgrade their class, and PH for them by using your Passport.

**Manage Account**1BR 0.00000000

Member(s)

Non-Member(s)

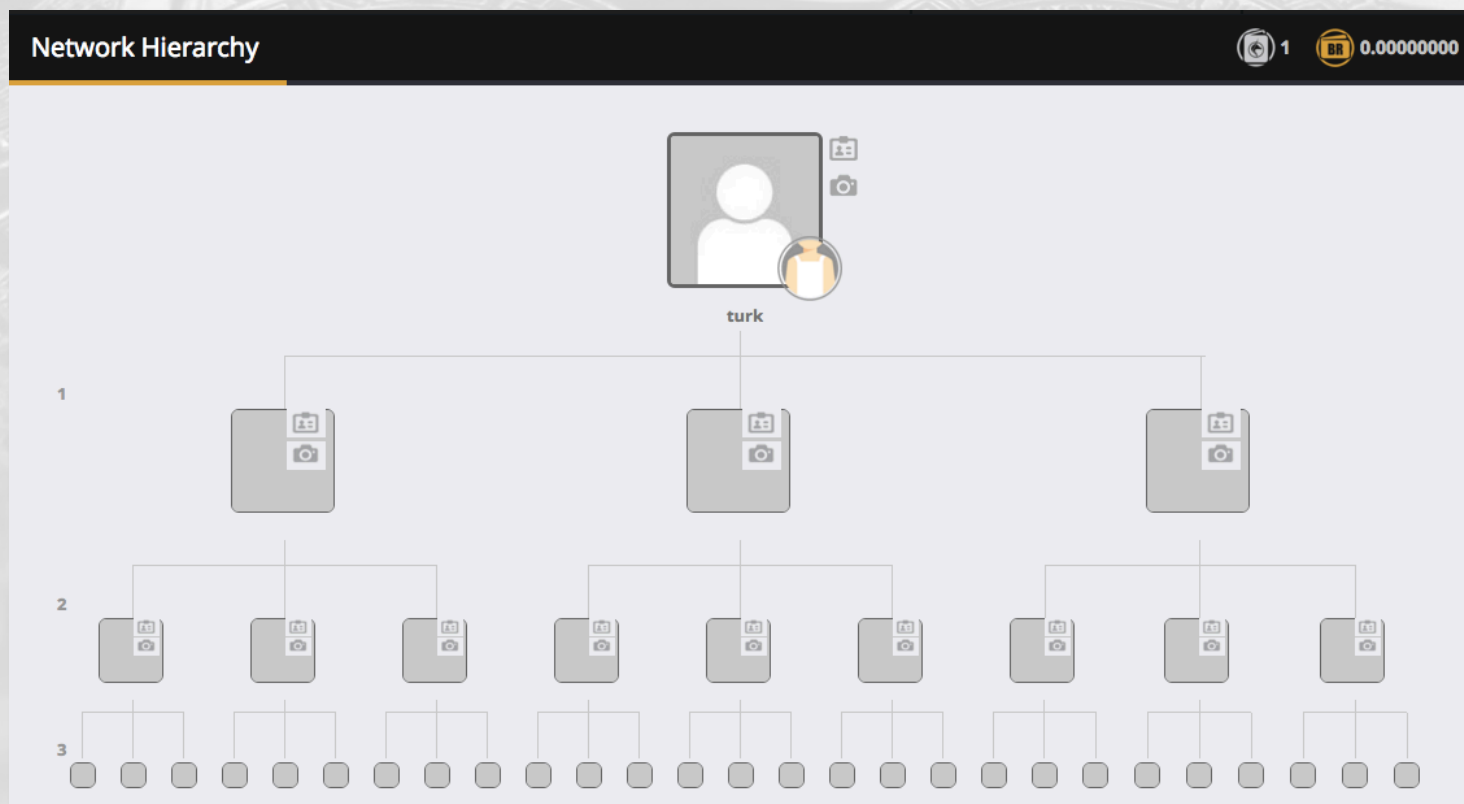
Username	Class	Email	Country	Action
----------	-------	-------	---------	--------

## 4. Receiving Assistance and expanding your affiliate network

iv. You can check for any members in your hierarchy in “Network Hierarchy”.

*\* This is to check on when will you get Assistance from them*

*\*You can follow up with them to progress in Bitregion through their contact details here.*



## 4. Receiving Assistance and expanding your affiliate network

v. You can check for any new member sponsored by you in “Referral Hierarchy”.

*\*This is to check on your bonus entitlement from them.*

*\*You can follow up with them to progress in Bitregion through their contact details here.*

**Referral**

1
 0.00000000

Referral Hierarchy

turk 0

Referrals

10 records per page

Search

Username ▲	User Type ◆	User Class ◆	Upline Username ◆	Position ◆	Referrals ◆	◆
No data available in table						

Showing 0 to 0 of 0 entries

<

>



## 5. Pledge PH to get 1% daily dividend

- i. To maximize your income, you can Pledge PH from BTC0.1 up to BTC30 to get the dividend.

\*0.5% daily dividend for queuing to PH

\*1% daily dividend for active PH

Provide Help (PH)

1
 0.00000000

Active PH

Pledge New Provide Help (PH)

	Date	PH	Filled	Day	%	Dividen	Released	Status	Action



Ended PH


	Date	PH	Filled	Day	%	Profit	Taken	Status	Action

## 5. Pledge PH to get 1% daily dividend

ii. Once the PH is matured, you can withdraw the fund (GH) here to get the Bitcoin deposited to your Bitcoin wallet back.

GET Help (GH)

 1
 0.00000000


**Verification Required**  
Account verification is required to Get Help (GH). To verify your account, please [Click Here!](#)

Pending GH

Date	Type	GH	Status	Notes	Action
-	-	-	-	-	-

Complete GH


Date	Type	GH	Status	Notes	Action
-	-	-	-	-	-

## 5. Pledge PH to get 1% daily dividend

iii. You can monitor your other bonuses in your BR Shares:

- 10% of direct sponsor bonus for your referral's PH and Passport Fees
- up to 5% of overriding bonus for your unilevel referral's PH and Passport Fees
- up to 10% monthly flexi-pairing of total PH amount in your network

BR Shares




BR Shares  
0.00000000

Passport Referral (PR)	0.00000000
Passport Overriding (PO)	0.00000000
PH Capital (PHC)	0.00000000
PH Dividend (PHD)	0.00000000
PH Referral (PHR)	0.00000000
PH Overriding (PHO)	0.00000000
Flex Pairing (FP)	0.00000000

Your Bitcoin Wallet information

Wallet Address
Update Wallet

1KWQDThh7azkhqivqnKbu3RgV2mnLvsRZE

Get Help (GH)


Every transaction in Bitregion requires a Passport which you can purchase it from the community here.

### Purchase Passport

#### Purchase Passport

In order to commit transactions in BitRegion, you are required to use a passport.

Balance Passport 1

Passport Price 1 = ₪ 0.05000000

Quantity To  
Purchase

Total Passport Price ₪ 0.05000000

Discount % 0

Total Discount ₪ 0.00000000

Total After Discount ₪ 0.05000000

Purchase Passport