

PORTFOLIO PROJECT 2017/2018

AFORMAC

1. Presentation of the website.

This new project, this time a Portfolio, will allow us to create a site that will be a bit like a business card for our future professional life. It is therefore destined to evolve in the future.

In order to be able to easily realize this evolution to come, it is better to build it according to dynamic content thanks to Php.

According to our specifications, which will be attached to the project, we must find our personal information, our training and our skills for this beautiful world of the web. By putting them in the form of tables of data, we will be able to modify them as we progress.

The projects realized during our training at Aformac will be in the form of an illustration, with its title, the month and the year of realization, and a description of 3 lines. A contact form will accompany the project so that the visitor can reach us and we will also store in a table of data, the collected information.

Finally to finish our figures imposed by the specifications, we will detail the Mockup of the front part and the back part. These, we will help build our MVC (Controllers Views Models) which will facilitate the writing of our site and its use in this new discovery of the Server Framework: Laravel.

2. LE MOCKUP

The Front office

The Portfolio site will have 3 pages:

Home page

The visitor will be welcomed on a homepage, where he will find various creations, and a menu that will allow him to navigate the site.

Profile Page

The visitor can find on this page: my civil information, formation, and competences : a link to a CV, a summary of the training followed and finally the skills acquired.

Contact page

The visitor will be able to get in touch thanks to this form

CREASOEVA,



[Home](#) [About me](#) [Contact](#)



PORTFOLIO

[Mentions Légales](#)

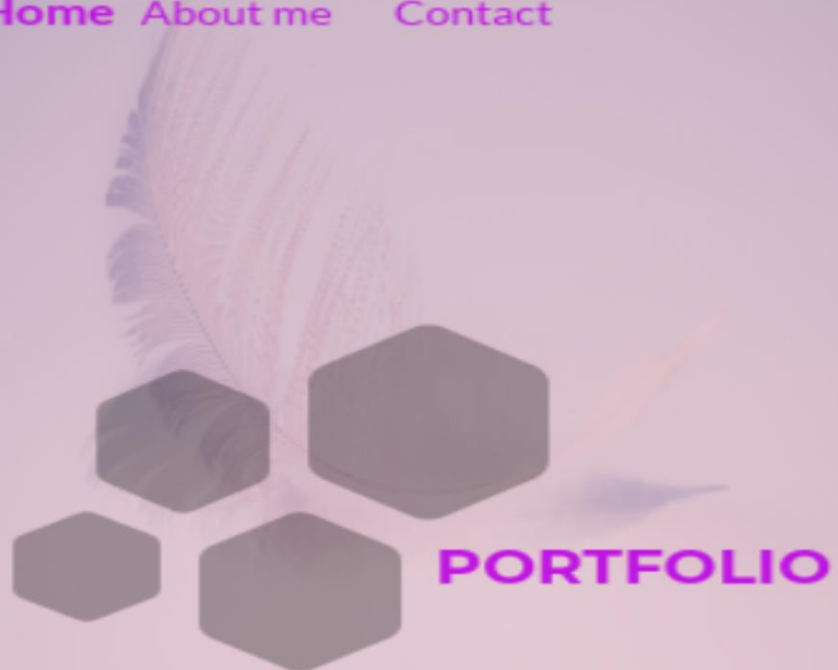


HOME PAGE

CREASOEVA,

XX
--

Home About me Contact




Mentions Légales



CREASOEVA,

XX
--



Mentions Légales



Home

About
me

Contact
me

Formation

A -----

B -----

C -----

D -----

E -----

F -----

Competences

A

B

C

D

E

F

@creasoeva03@gmail.fr

📞 06.20.21.53.16

03800 Gannat

Mentions Légales



PROFIL PAGE

CREASOEVA,

XX
--

Home About me Contact

Formation

A -----
B -----
C -----
D -----
E -----
F -----

Competences

A
B
C
D
E
F

De faible (1) à fort (5)

@creasoeva03@gmail.fr



06.20.21.53.16

03800 Gannat

Mentions Légales



CREASOEVA,

XX
--

Formation

A -----
B -----
C -----
D -----
E -----
F -----

@creasoeva03@gmail.fr



06.20.21.53.16

03800 Gannat

Competences

A
B
C
D
E
F

Mentions Légales



CREASOEVA,



Home

About me

Contact

Nom

Prénom

Email

Message

Si vous avez des questions,
ou si vous voulez juste dire
bonjour, n'hésitez pas à me
contacter à mon adresse
email
creasoeva03@gmail.com ou
via le formulaire ici

Envoyer

Mentions Légales



CONTACT PAGE

CREASOEVA,

XX
--

[Home](#) [About me](#) **Contact**

Nom

Prénom

Email

Si vous avez des questions, ou si vous voulez juste dire bonjour, n'hésitez pas à me contacter à mon adresse email creasoeva03@gmail.com ou via le formulaire ici

Message

Envoyer

Mentions Légales



CREASOEVA,

XX
--



Si vous avez des questions, ou si vous voulez juste dire bonjour, n'hésitez pas à me contacter à mon adresse email creasoeva03@gmail.com ou via le formulaire ici

Nom

Prénom

Email

Message

Envoyer

Mentions Légales



The front office

Actions

Toutes les pages



Envoi vers la page de connexion de l'administrateur

Home

About me

Contact

Barre de Navigation grâce à des liens

Mise en relief de la page sélectionnée

Page Home



Photos des projets avec petits descriptifs quand on passe dessus

Page Contact:

Envoyer

Envoi le mail et ses données vers la base de données

The back office

This administration space generated by the authentication system will allow to manage the content of the site as well as the content of its pages.



Creating an administrator on the User template to manage the back office part



Administration mode will allow the management of updates or new introductions in the studies and skills tables as well as the contact form and the possibility to delete them

CREASOEVA,

Connexion of Administrator

× × _

Disconnect

Identification by email

Password

SUBMITT

Mentions Légales



BACK OFFICE LOGIN ADMINISTRATOR

CREASOEVA,



Disconnect

Skills (liste)

Name: Javascript

Type : Langages de programmation Client

Level : De faible (1) à fort (5)

Crée le : XX.XX.XX

Modifié le : XX.XX.XX

Mentions Légales



BACK OFFICE

CREASOEVA,



Disconnect

Studies (liste)

Name: Manager Metier

Description : Stage de Management en grande distribution

Organisme: Carrefour

Date d'entrée : 2001

Date de sortie: 2002

Crée le : XX.XX.XX

Modifié le : XX.XX.XX

Mentions Légales



BACK OFFICE

CREASOEVA,



Disconnect


Contacts (liste)

Name: Ruisseau
Prénom: Pierre
Mail: pierrerruisseau@gmail.com

Message: Lorem Ipsum is simply dummy text of the printing and typesetting industry. Lorem Ipsum has been the industry's standard dummy text ever since the 1500s, when an unknown printer took a galley of type and scrambled it to make a type specimen book.

Suppression

Mentions Légales



BACK OFFICE CONTACT

The back office

Actions

Vue Skill

Affichage ligne d'une compétence grâce à l'id en vue d'une évolution vers une création directe

Vue Study

Affichage ligne d'une formation grâce à l'id en vue d'une évolution vers une création directe

Vue Contact

Affichage ligne d'un contact grâce à l'id
Suppression ligne d'un contact grâce à l'id



Disconnect

Connexion et deconnexion de l'administrateur

Retour vers la Home page après la connexion

The database

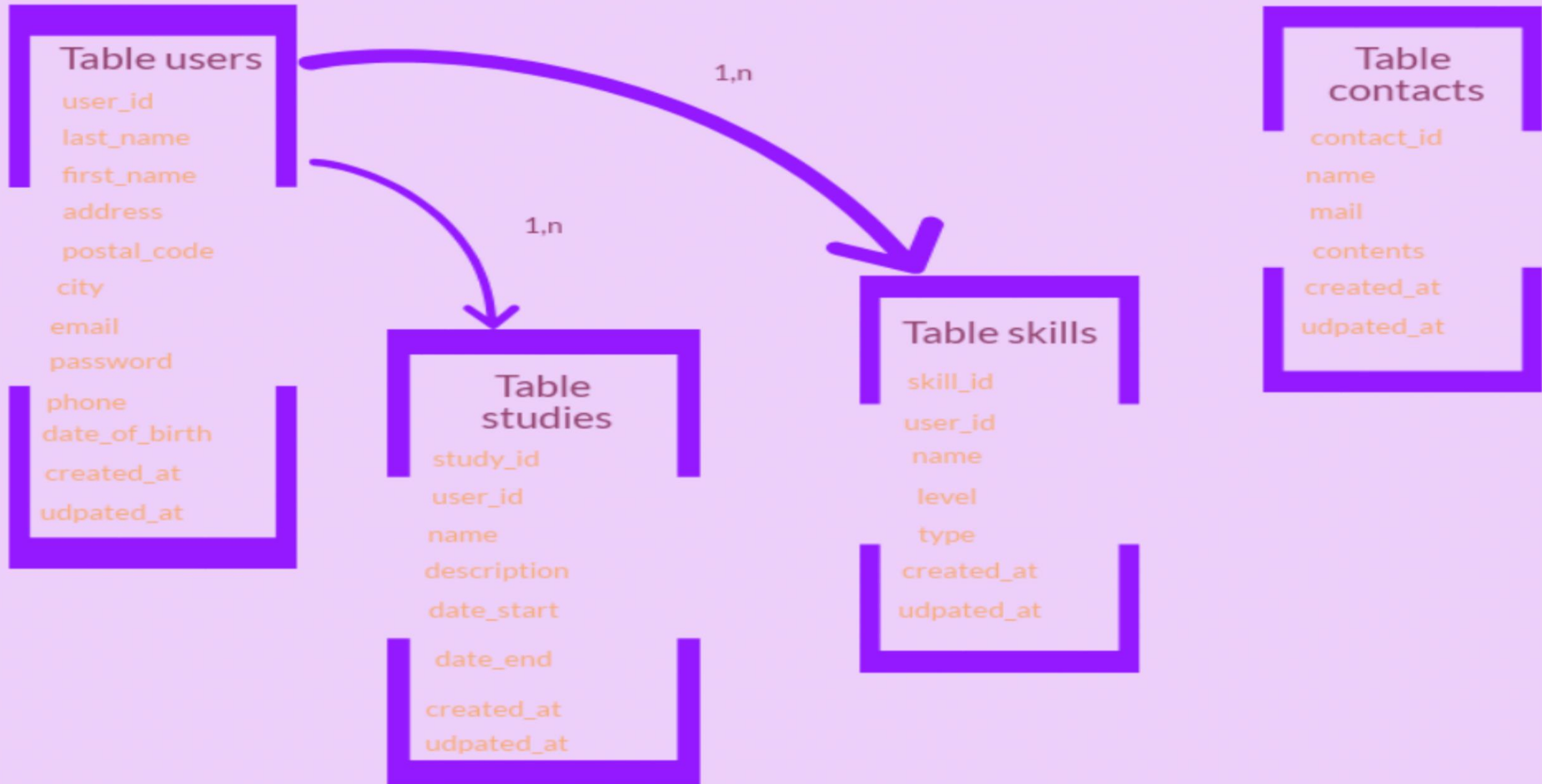
4 Tables will be needed to the database for this portfolio

In order to manage our 3 pages, we will need the following tables:

- A table of my civil information. His name: users.
User_id, Name, First Name, Address, Postal Code, City, Mail, Phone, Date of Birth, Created_at, Udpate_at
- A table of technical skills. His name: skills
Skill_id, Name, Level, Type, Created_at, Udpate_at
- At the table for formation. His name: studies
Study_id, Name, Description, Date-start, Date-end, Organisme, Created_at, Udpate_at
- Table for collecting data from the contact form. His name: contacts
Contact_id, Name, Mail, Contents, Created_at, Udpate_at

Details of the database

MCD



**THANK
YOU**

for your attention

RIVIERE Sophie

AFORMAC