

Style Tiles - SDU Patient Data Gathering Tool

- COLOR SCHEME -



#993399

(From SDU)
Indicates the
Active elements
and adds contrast
in graphics




#666666




#52E7B5

- The "clinical"
color.
Used for cta
buttons



#F5F5F5

Tinted
Background color



#E6E6E6

Light Grey

- FONTS -

Segoe UI Regular

Segoe UI Italic

Segoe UI Semibold

Segoe UI Bold

- UI ELEMENTS -

[Input field]

[START button]

[GUIDE button]

Menu button
HOME (active)



Menu button
TRAINING



Menu button
Q/A



Yes/No picker

No ☐ Yes

Close button



Back button




Picker w/input

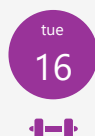
01 ▾ Paracetamol

- NON-CLICKABLE GRAPHICAL ELEMENTS -

Current
state
indicator



Traning ACTIVE



Traning DONE



Traning SKIPPED



Weight in KG



Icon for
new symptoms



Icon for
feeling fatigue



Icon for
pain killers



Icon for
pain level

