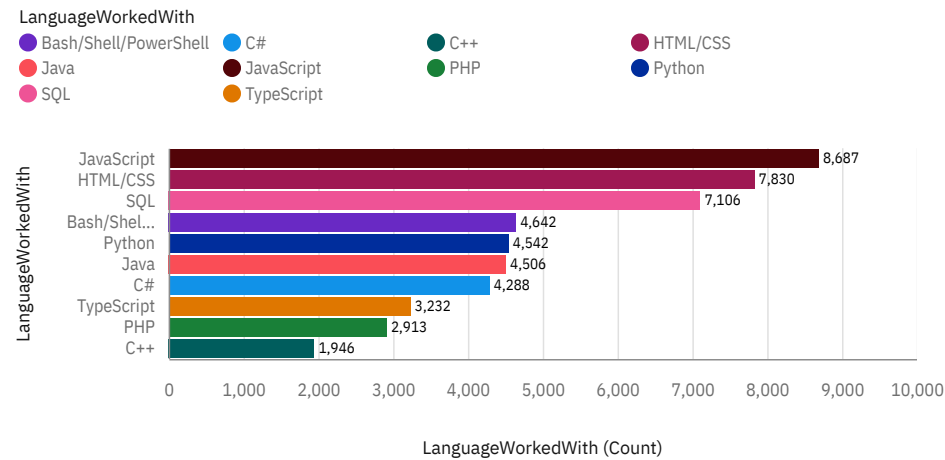
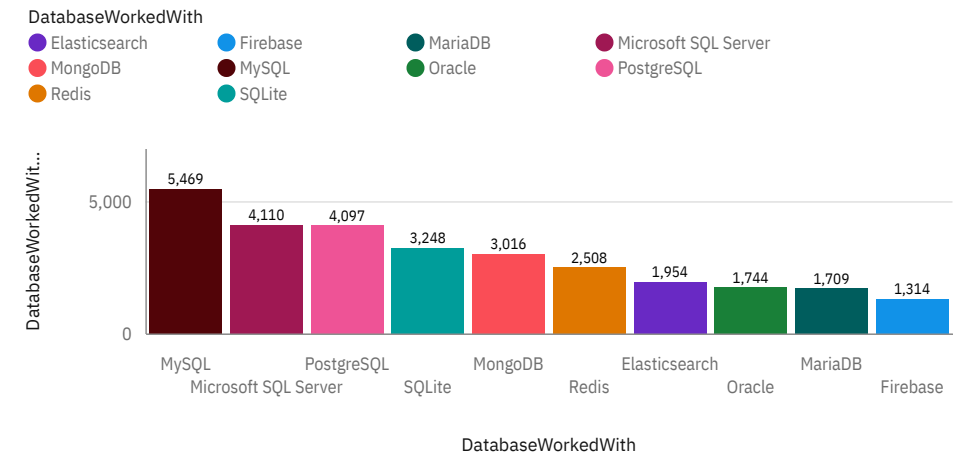


## Current Technology Usage


## Top 10 Languages Worked With



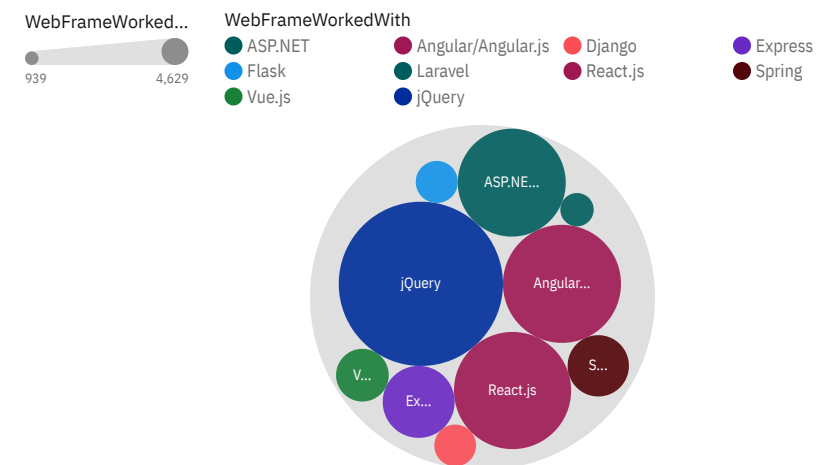
## Top 10 Databases Worked With



## Platforms Worked With

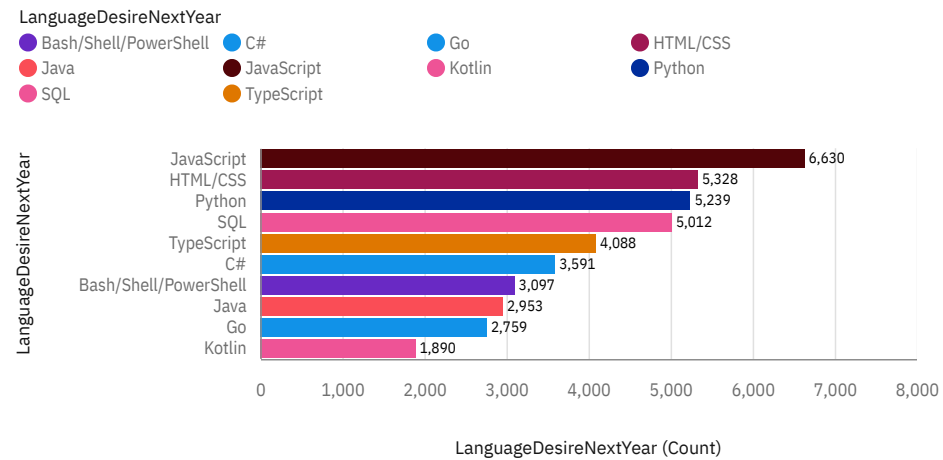


## Top 10 Web Frames Worked With

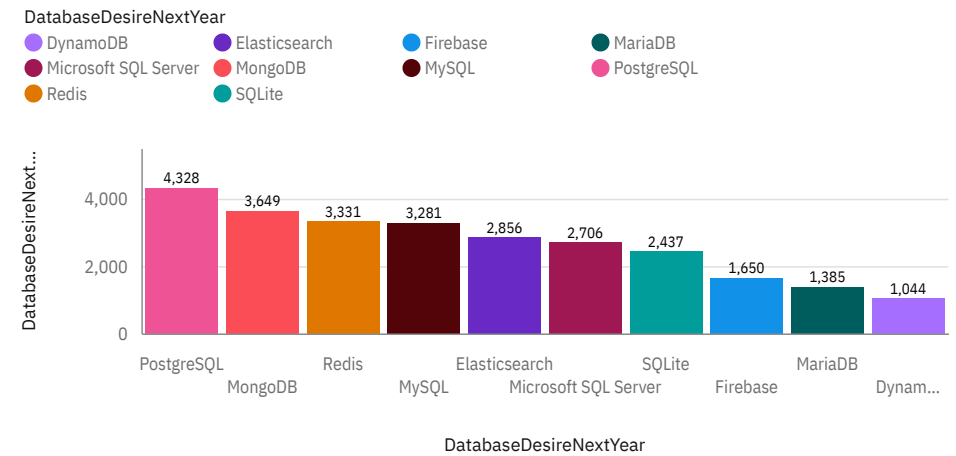


## Future Technology Trend

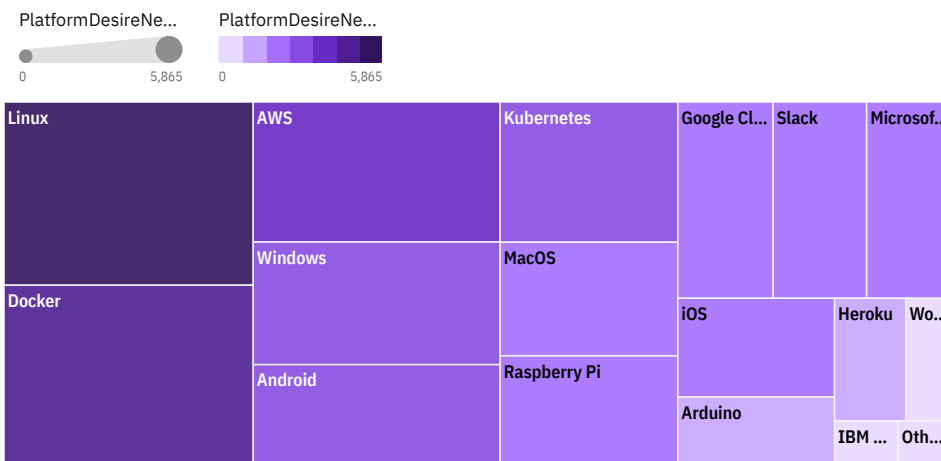
### Top 10 Languages Desired To Worked With Next Year



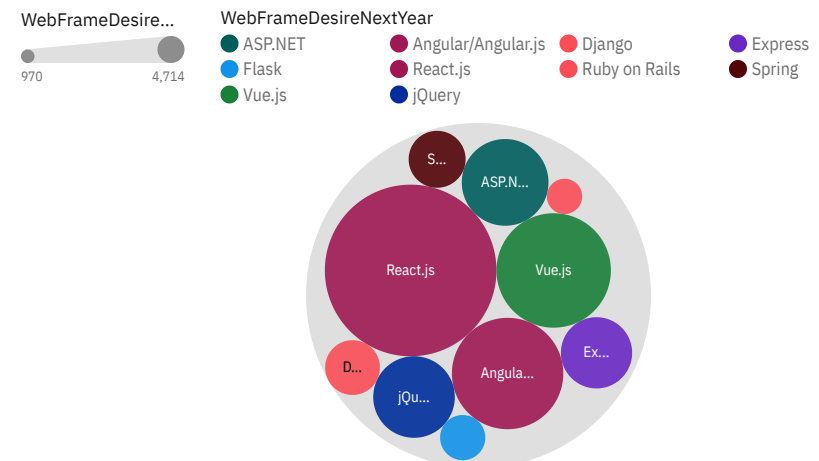
### Top 10 Databases Desired To Worked With Next Year



### Desired Platforms To Work With Next Year



### Top 10 Web Frames Desired To Worked With Next Year

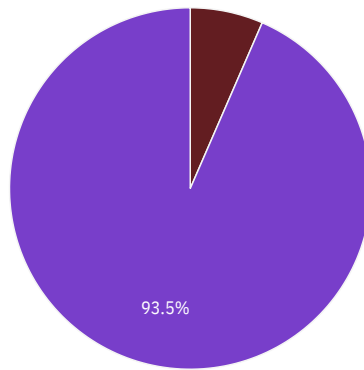


## Demographics

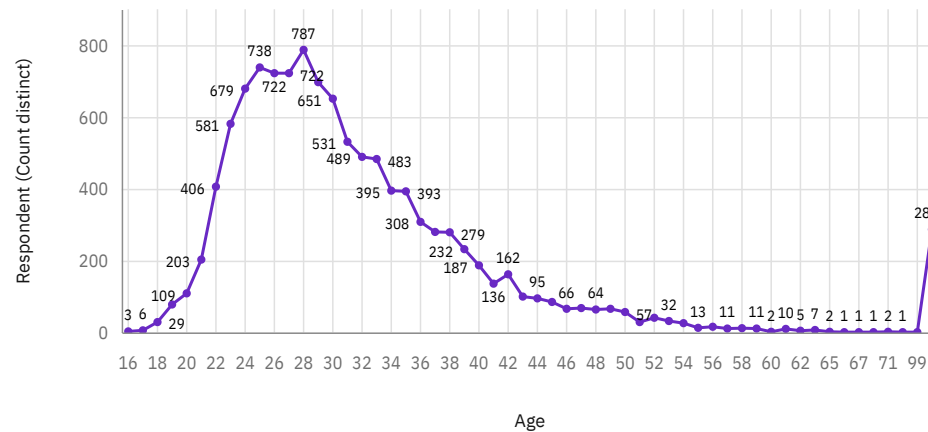
### Respondents by Gender

Gender

● Woman ● Man



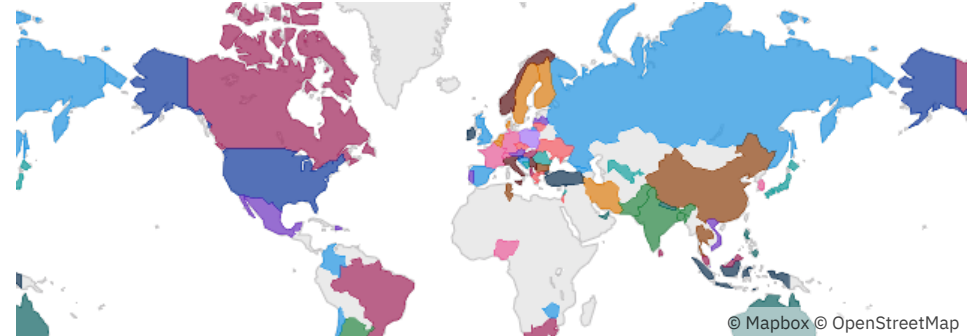
### Respondent Count by Age



### Respondent Count by Countries

Respondent

● 16 ● 17 ● 19 ● 24 ● 49 ● 50 ● 53 ● 57 ● 62 ● 67 ● 68 ● 86 ● 87 ● 92  
 ● 109 ● 111 ● 114 ● 117 ● 118 ● 119 ● 140 ● 144 ● 163 ● 174 ● 176 ● 188 ● 201 ● 211  
 ● 213 ● 217 ● 219 ● 224 ● 241 ● 246 ● 254 ● 259 ● 268 ● 279 ● 304 ● 305 ● 310 ● 326  
 ● 330 ● 332 ● 351 ● 373 ● 374 ● 383 ● 388 ● 400 ● 401 ● 402 ● 410 ● 416 ● 426 ● 427



### Respondent Count by Gender, classified by Formal Education Level

EdLevel

● Associate degree ● Bachelor's degree (BA, BS, B.Eng,...) ● Master's degree (MA, MS, M.Eng,...)  
 ● Other doctoral degree (Ph.D, Ed.D,...) ● Professional degree (JD, MD, etc.)

