







Bridge	Span	Beam	Point	Side	Dir		0.05
16D	01	03	08	L	BK		
Bridge	Span	Beam	Point	Side	Dir		0.05
16D	01	03	07	L	BK		
Bridge	Span	Beam	Point	Side	Dir		0.05
16D	01	03	06	L	BK		
Bridge	Span	Beam	Point	Side	Dir		0.05
16D	01	03	05	L	BK		
Bridge	Span	Beam	Point	Side	Dir		0.05
16D	01	03	04	L	BK		
Bridge	Span	Beam	Point	Side	Dir		0.05
16D	01	03	03	L	BK		
Bridge	Span	Beam	Point	Side	Dir		0.05
16D	01	03	02	L	BK		