

**[PC-97] [PIM tab] Employee List tab is not working properly**

Created: 04/Aug/22 8:40 AM - Updated: 04/Aug/22 10:23 AM - Resolved: 04/Aug/22 8:42 AM

Status: Done
Project: Project Cristiana
Component/s: None
Affects Version/s: Testing the functionality of the Admin section of the OrangeHRM web page, Version 2
Fix Version/s: Testing the functionality of the Admin section of the OrangeHRM web page, Version 2

Type: Bug **Priority:** Medium
Reporter: Testare Manuala **Assignee:** Testare Manuala
Resolution: Done **Votes:** 0
Labels: None
Original Estimate: Not Specified
Remaining Estimate: Not Specified
Time Spent: Not Specified

Environment

Chrome browser Version 102.0.5005.115

Description**Precondition :**

Login into the application using URL: <https://opensource-demo.orangehrmlive.com/> with the credentials: Username: Admin, Password: admin123.

Steps to reproduce:

1. Navigate to 'PIM' tab, select 'Configuration' then 'Optional Fields'/'Custom Fields'/'Reporting Methods'/'Termination Reasons'.
2. Navigate to 'PIM' tab, select 'Add Employee'.
3. Verify which section is displayed in the 'PIM' tab.

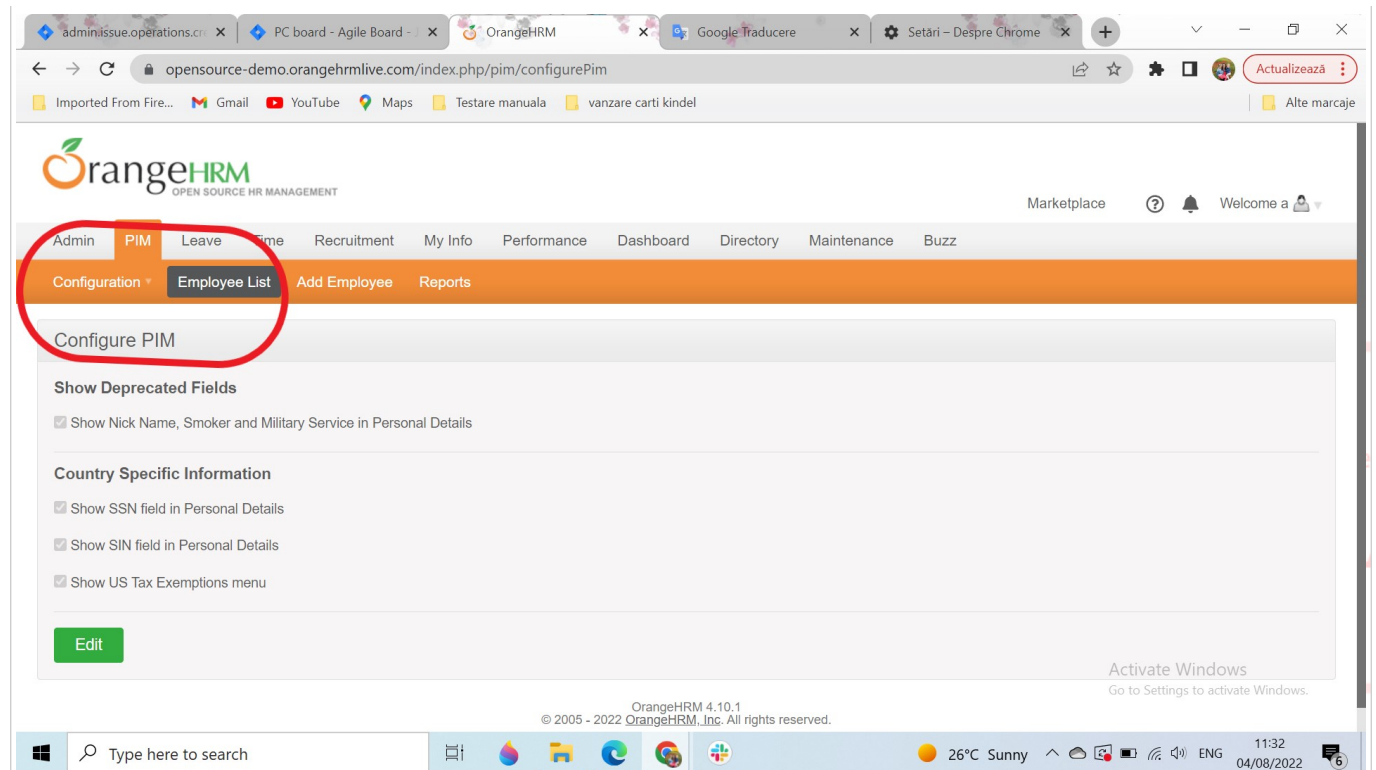
Actual result:

In the 'PIM' tab, 'Employee List' is displayed regardless of which section was selected.

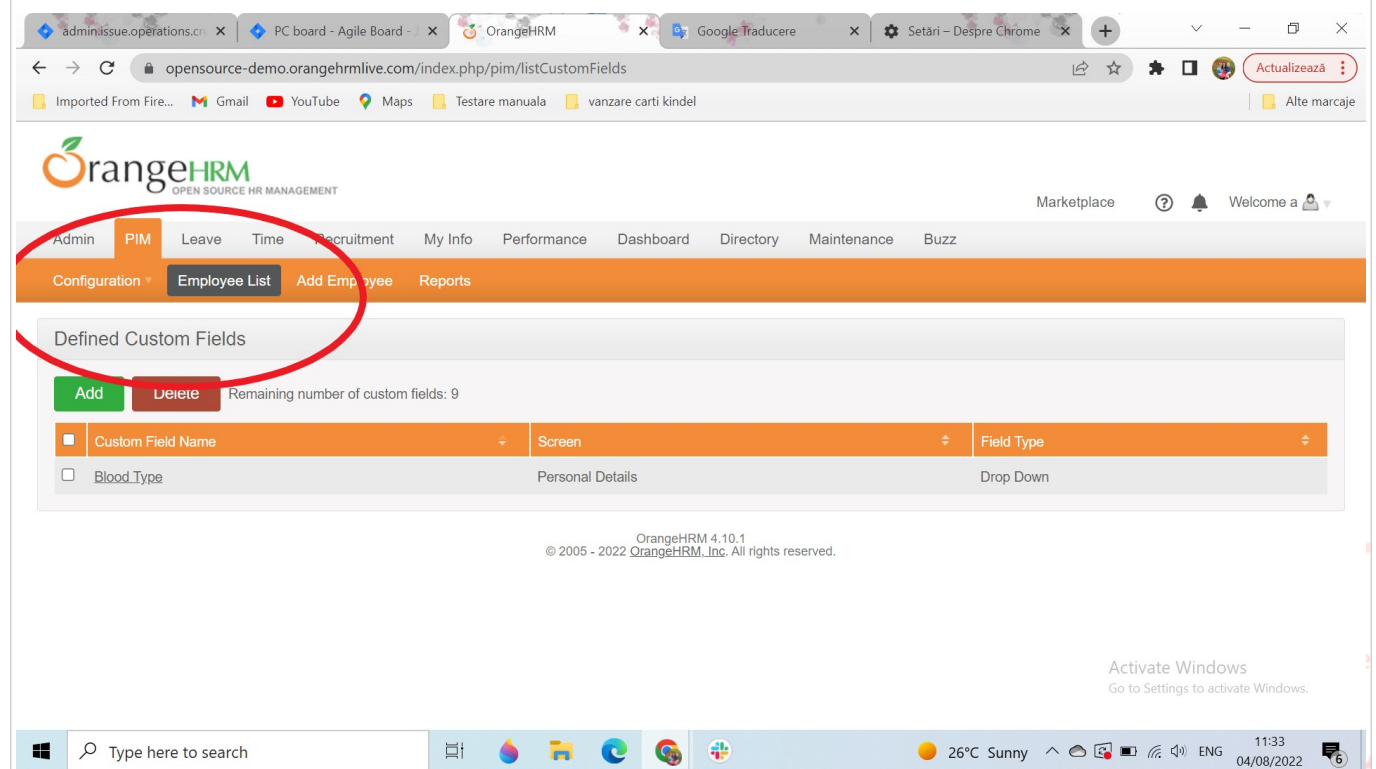
Expected result:

In the 'PIM' each section is displayed when it is selected.

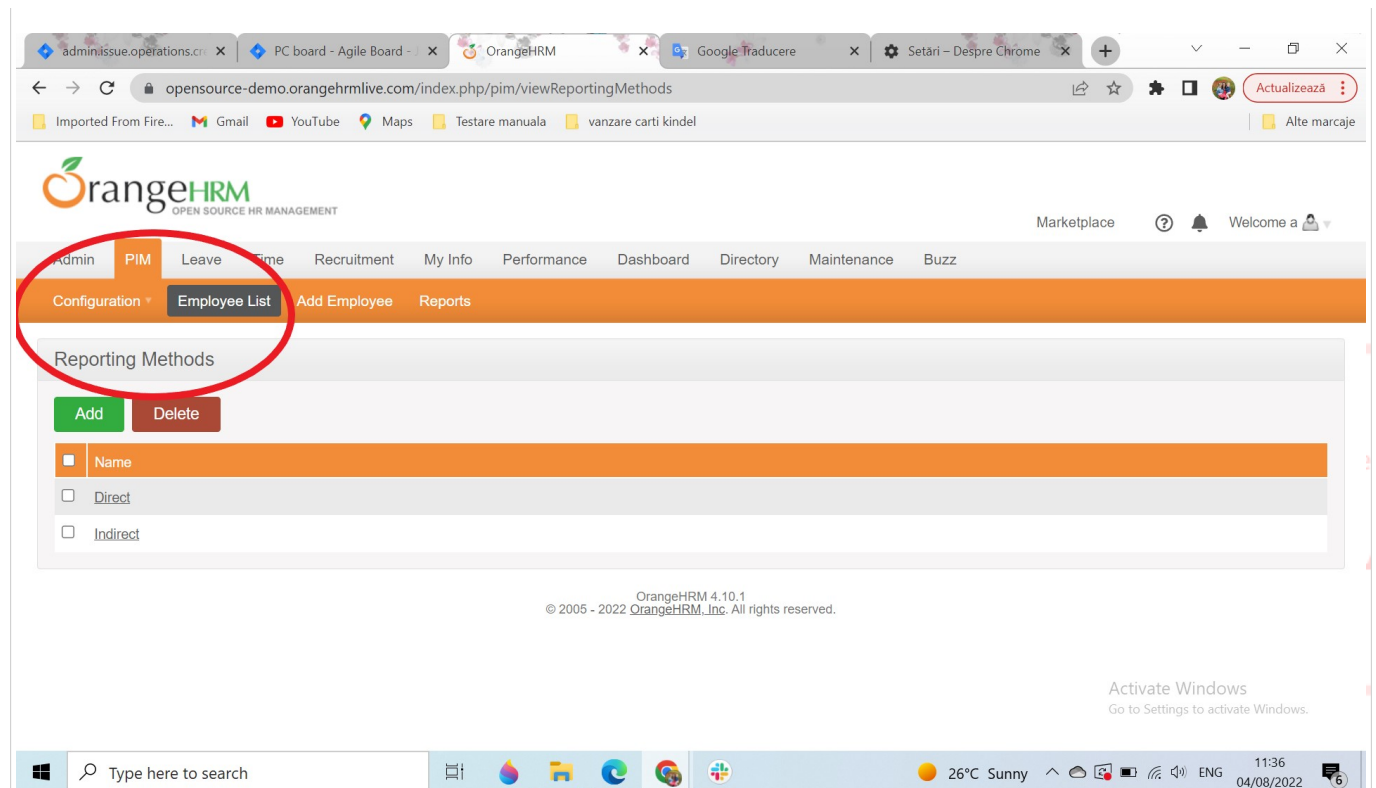
Attachments



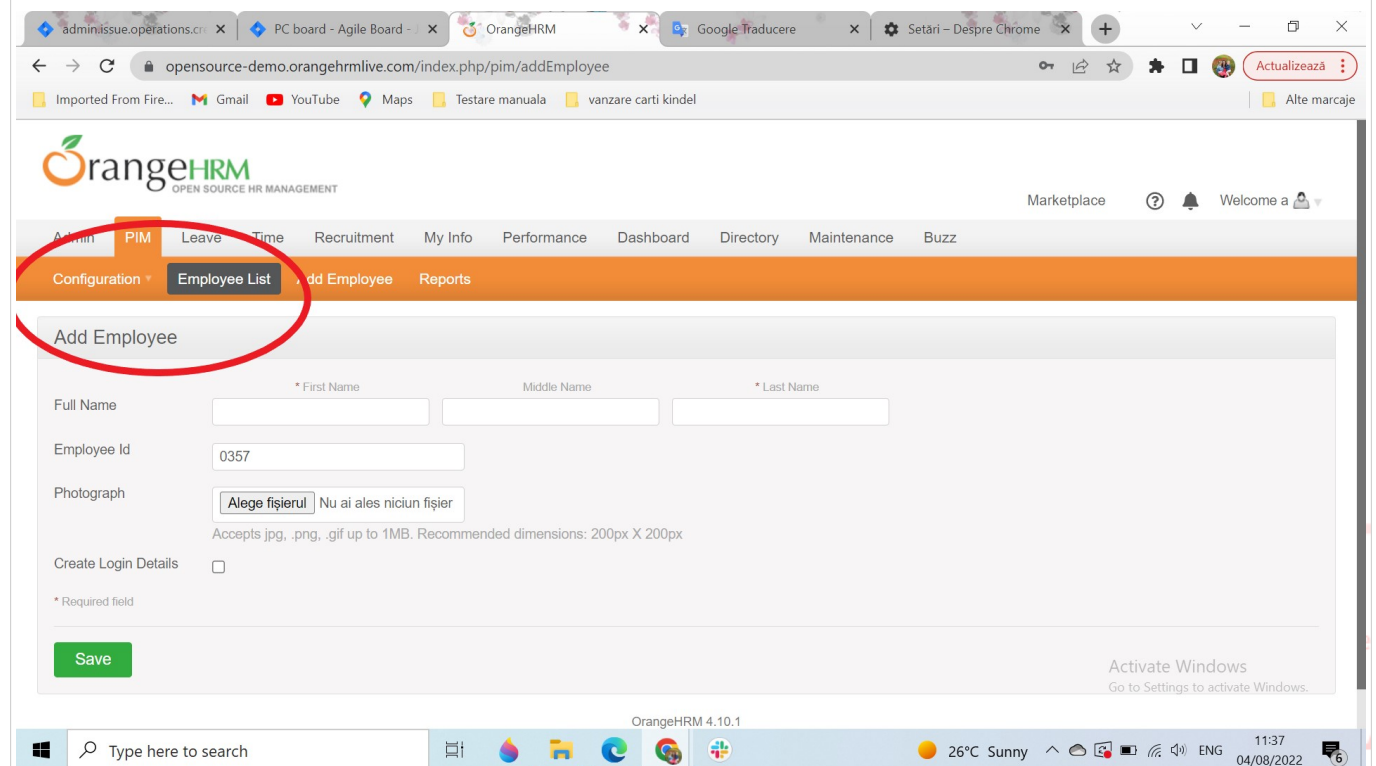
bug tab.jpg (228 kB)



bug tab 1.jpg (230 kB)



bug tab 2.jpg (220 kB)



bug tab 3.jpg (222 kB)

Links

Relates			
<i>relates to</i>	PC-61	Testing the functionality of creating a user login in the PIM Module	Done
Web Link			
<i>Affects test execution of</i>	PC-61	https://testaremanuala15.atlassian.net/plugins/servlet/ac/com.thed.zephyr.je/general-search-test-executions?project.id=10004&issue.id=10199&execution.id=53fbeb7f-d36f-4c99-9f04-2d0601a94944	



**[PC-74] [User Management] 'ESS Employee' and 'ESS Supervisor' are missing from 'User role' dropdown in 'Add user' window.**

Created: 23/Jul/22 6:52 AM - Updated: 21/Aug/22 4:10 PM - Resolved: 04/Aug/22 10:24 AM

Status:	Done
Project:	Project Cristiana
Parent:	PC-56 As a HR Admin i want to be able to administrate users, module 5.1 User Management (Epic)
Component/s:	None
Affects Version/s:	Testing the functionality of the Admin section of the OrangeHRM web page, Version 2
Fix Version/s:	Testing the functionality of the Admin section of the OrangeHRM web page, Version 2

Type:	Bug	Priority:	Highest
Reporter:	Testare Manuala	Assignee:	Testare Manuala
Resolution:	Done	Votes:	0
Labels:	None		
Original Estimate:	Not Specified		
Remaining Estimate:	Not Specified		
Time Spent:	Not Specified		

*Agile***Epic Link:** As HR Admin i want to be able to control the system, create logins for general users through ESS Users.**Environment**

Chrome browser Version 102.0.5005.115

Description**Preconditions :**

- I am logged in to <https://opensource-demo.orangehrmlive.com> with user credentials: Username : Admin, password: admin123.
- a user was created in PIM module

Steps to reproduce:

1. Navigate to Admin > User Management > Users
2. Click 'Add' button
3. Verify the values displayed in the 'user role' dropdown list.

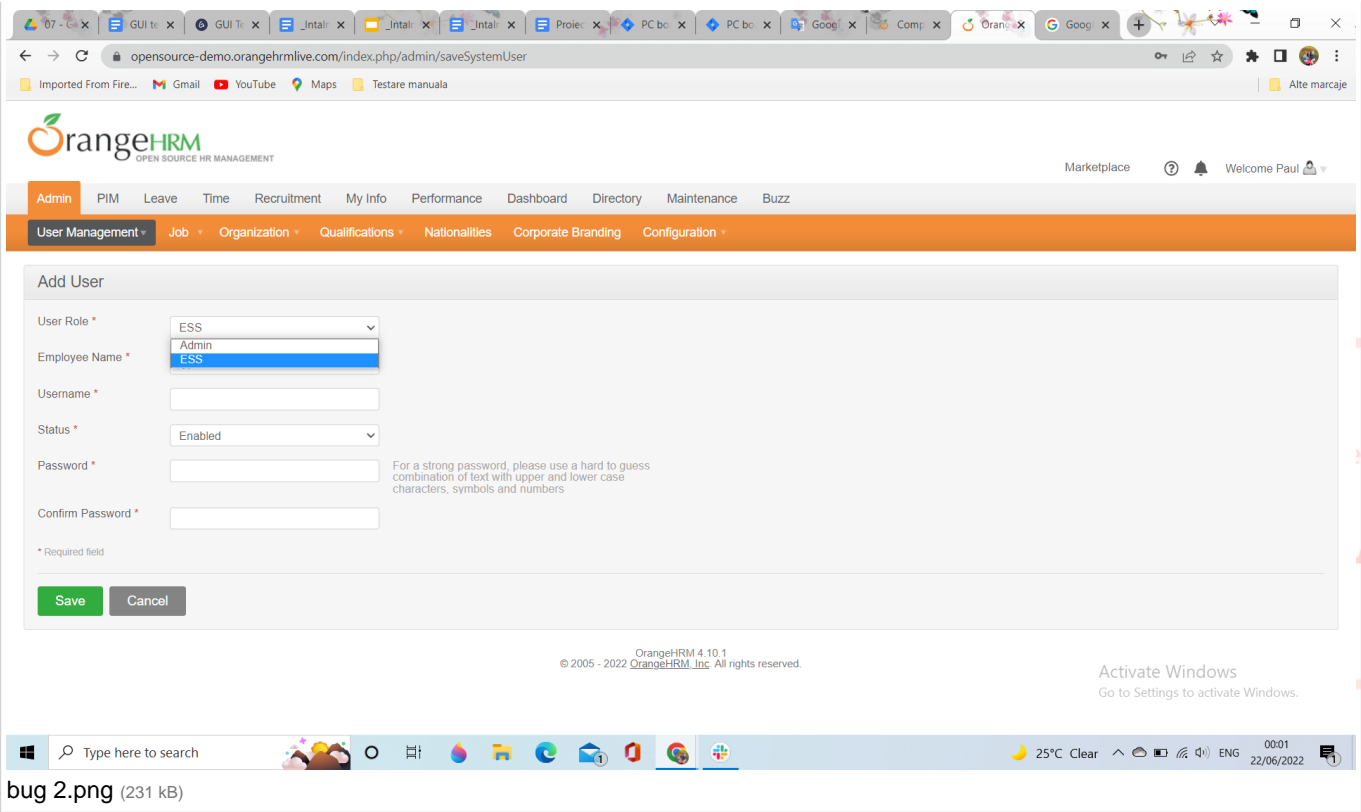
Actual result:

In the 'User role' dropdown only the following 2 values are displayed: 'Admin' and 'ESS'.

Expected result:

In the 'User role' dropdown the following values to be displayed: 'Admin', 'ESS Employee' and 'ESS Supervisor'.

Attachments



Links

Relates

relates to	PC-72	Testing the functionality to add an ESS-Employee	Done
relates to	PC-73	Testing the functionality to add a ESS-Supervisor	Done

Blocks

blocks	PC-72	Testing the functionality to add an ESS-Employee	Done
blocks	PC-73	Testing the functionality to add a ESS-Supervisor	Done
blocks	PC-69	As an Admin i want to be able to add ESS-Supervisor/ESS-Employee	Done
blocks	PC-71	Execute test cases for story PC-69	Done

Web Link

Affects test execution of	PC-73	https://testaremanuala15.atlassian.net/plugins/servlet/ac/com.thed.zephyr.je/general-search-test-executions?project.id=10004&issue.id=10211&execution.id=038bf9aa-ff5e-4757-897a-5bf092e5cbe3
Affects test execution of	PC-72	https://testaremanuala15.atlassian.net/plugins/servlet/ac/com.thed.zephyr.je/general-search-test-executions?project.id=10004&issue.id=10210&execution.id=dc61bf70-5226-40c7-9189-a7b61e3d8f04



[PC-67] Added users are not saved in the website database after logging out

Created: 22/Jul/22 11:25 PM - Updated: 21/Aug/22 4:11 PM - Resolved: 04/Aug/22 10:13 AM

Status:	Done
Project:	Project Cristiana
Parent:	PC-56 As a HR Admin i want to be able to administrate users, module 5.1 User Management (Epic)
Component/s:	None
Affects Version/s:	Testing the functionality of the Admin section of the OrangeHRM web page, Version 2
Fix Version/s:	Testing the functionality of the Admin section of the OrangeHRM web page, Version 2

Type:	Bug	Priority:	High
Reporter:	Testare Manuala	Assignee:	Testare Manuala
Resolution:	Done	Votes:	0
Labels:	None		
Original Estimate:	Not Specified		
Remaining Estimate:	Not Specified		
Time Spent:	Not Specified		

Agile

Epic Link: As HR Admin i want to be able to control the system, create logins for general users through ESS Users.

Environment

Chrome browser Version 102.0.5005.115

Description

The website does not save user logins from one Admin account access to another.

Steps to reproduce:

1. Access the site at OrangeHRM and login with credentials: "Admin/admin123"
2. Create a user with username in PIM module.
3. Navigate to PIM>>Add Employee
4. Fill in the values for the all mandatory fields in the page : First Name : Andreea, Last Name : Ion.
5. Click on "Save" button.
6. Navigate to 'PIM' tab, select 'Employee List'
7. Search "Employee Name" in the employee list. Employee is added in the system.
8. Navigate to Admin>> User Management>> Users
9. Click ok "Add" button
10. Fill in the values for the all mandatory fields in the page.
11. Click 'Save' button.
12. Search username in the 'System users' list. User is displayed in the list. The 'System user' page is displayed.
13. In the "System Users" section search the default username: "andreeaion"
14. Observe that the user "andreeaion" is displayed in the list.
15. Logout from OrangeHRM
16. Login again with credentials: "Admin/admin123"
17. Navigate to Admin>> User Management>> Users
18. In the "System Users" section search again the username: "andreeaion" (created in the above steps)

Actual result:

After the search action is performed the user "andreeaion" is not displayed in the list of users logins. The message "No Records Found" is returned. See attachments.

Expected result:
After the search action is performed the user "andreeaion" is successfully displayed in the list of users logins and it can be selected.

Attachments

bug 1.png (207 kB)

Links			
Relates			
relates to	PC-68	Verify the new added employee is available in the application also after logout.	Done
relates to	PC-63	As an Admin i want to be able to delete users from the system	Done
relates to	PC-64	Create test cases for story PC-63	Done
Blocks			
blocks	PC-68	Verify the new added employee is available in the application also after logout.	Done
Web Link			
Affects test execution of	PC-68	https://testaremanuala15.atlassian.net/plugins/servlet/ac/com.thed.zephyr.je/general-search-test-executions?project.id=10004&issue.id=10206&execution.id=b163a5ed-af5b-4937-b782-2b3a4e5ed384	