



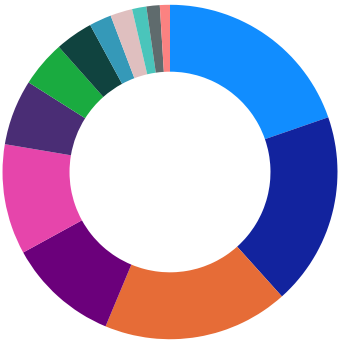
Big Tech Stocks Dashboard

Company

All

Max Open Price By Year

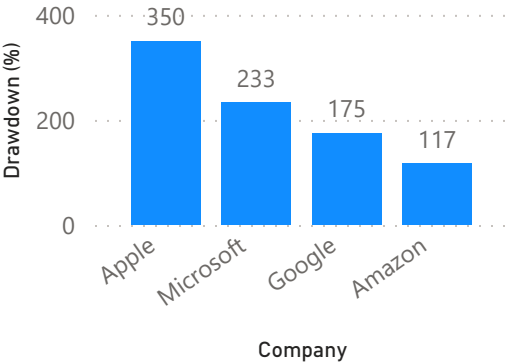
Year 2021 2020 2022 2018 2019 2017



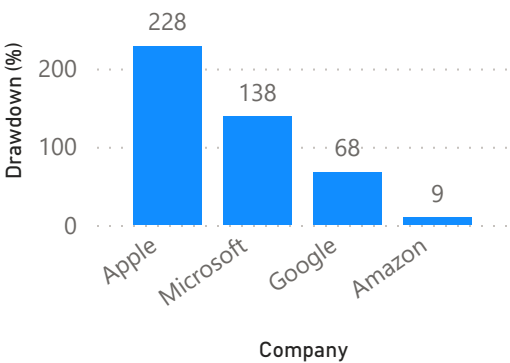
CAGR (%)

Amazon	21.51
Apple	24.34
Google	14.24
Microsoft	17.11

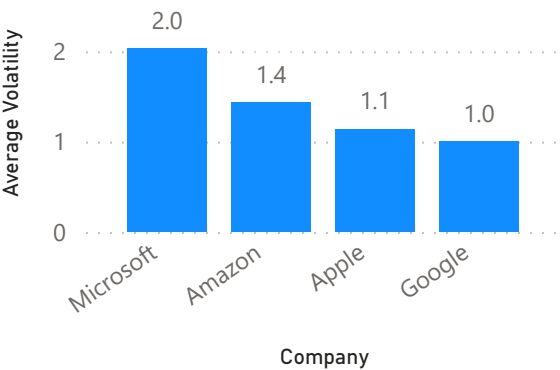
Drawdown (%) by Company
2019-2021



Drawdown (%) by Company
2021-2022



Average Volatility

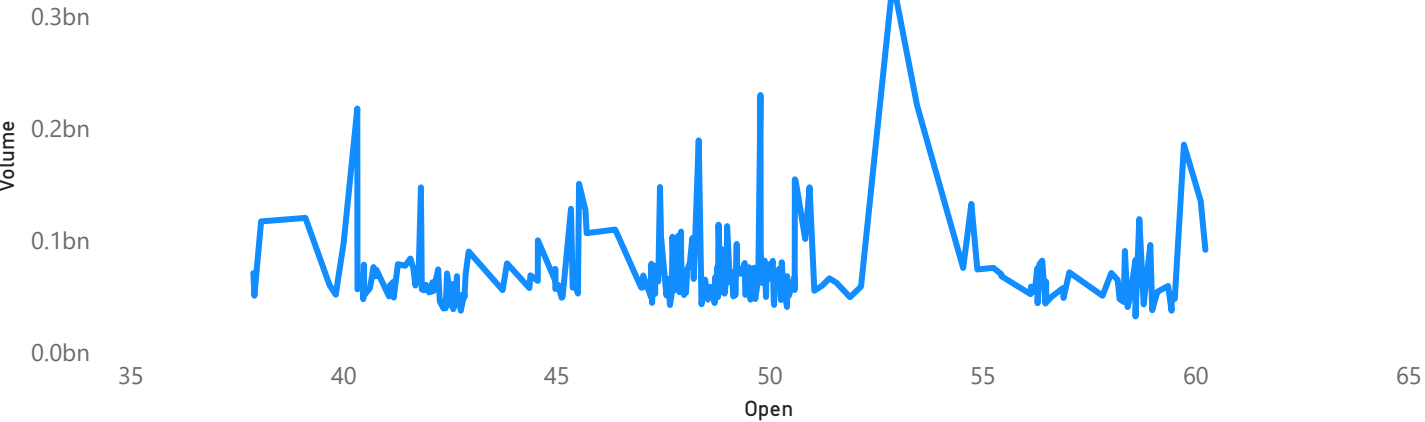


Max Volume for Companies

Compnay	Volume	Month	Year
Microsoft	319317900	April	2011
Apple	1880998000	January	2011
Amazon	848422000	July	2010
Google	592399008	October	2010

Volume by Open in 2017

Amazon



Total Volume By Year by Year and Company

