



# Sales Report



Sales

Profit

Report

118,73 Mi

Total de Vendas

1,13 Mi

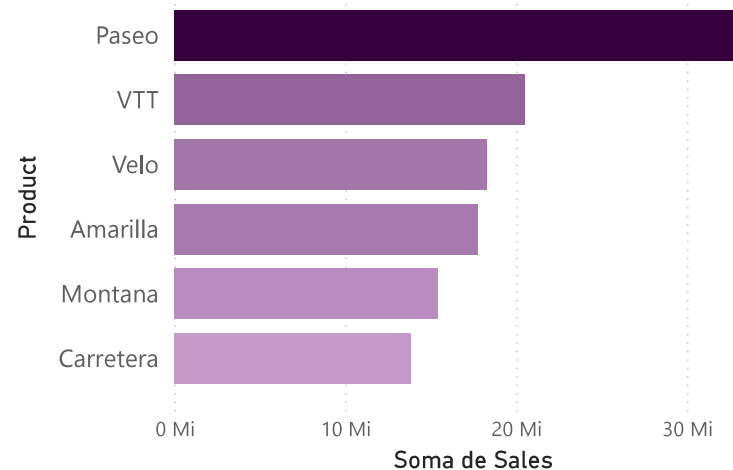
Unidades Vendidas

Visão Segmento

Visão Produto

## Sales x Produto

Soma de Sales 13,82 Mi 33,01 Mi



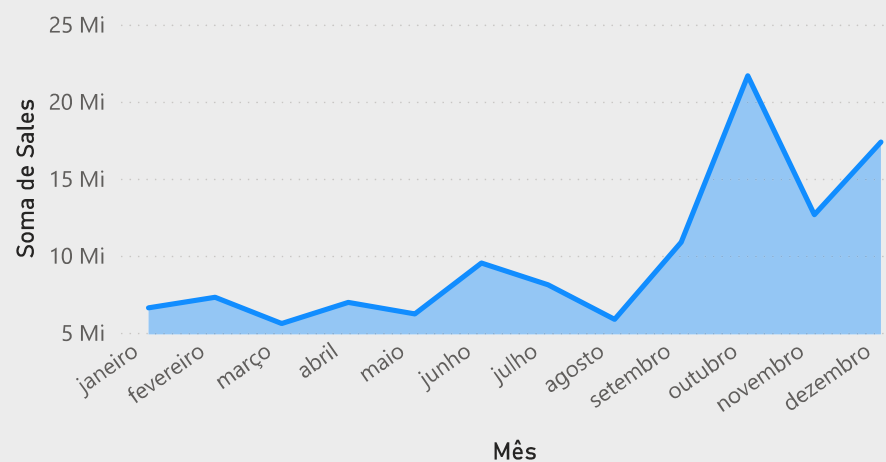
Selecione a

01/09/2013

01/12/2014



## Vendas por Período



Trimestre	2013	2014	Total
Trim 1		19.492.152,94	19.492.152,94
Trim 2		22.693.879,95	22.693.879,95
Trim 3	4.484.000,03	20.366.239,84	24.850.239,87
Trim 4	21.931.255,48	29.758.822,02	51.690.077,50
Total	26.415.255,51	92.311.094,75	118.726.350,26



Sales

Profit

Report



# Profit Report

2013

2014

Ano



2014

Country



**Soma de Profit**  
16.893.702,26

2013

3.878.464,51

2014

13.015.237,75

Canada  
2.725.557,11

France  
2.969.688,61

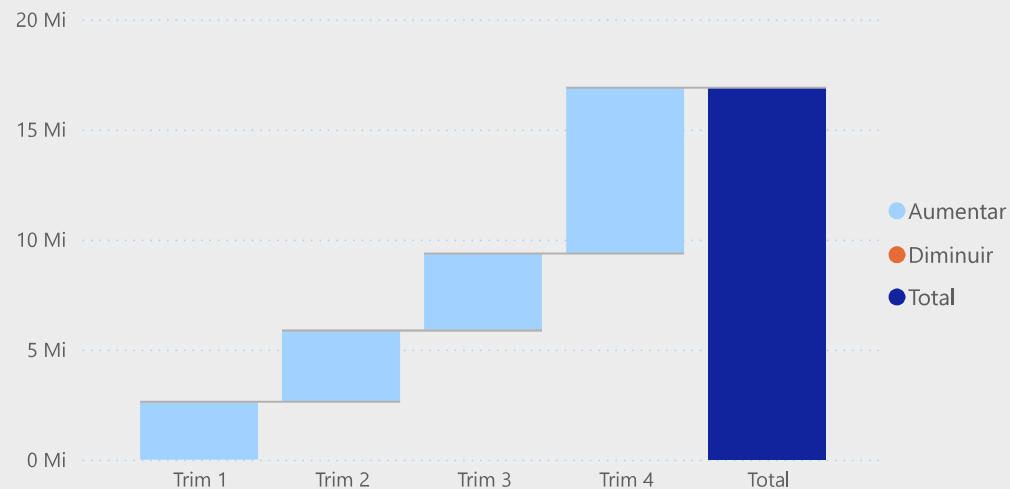
Germany  
2.562.169,35

Mexico  
2.314.852,85

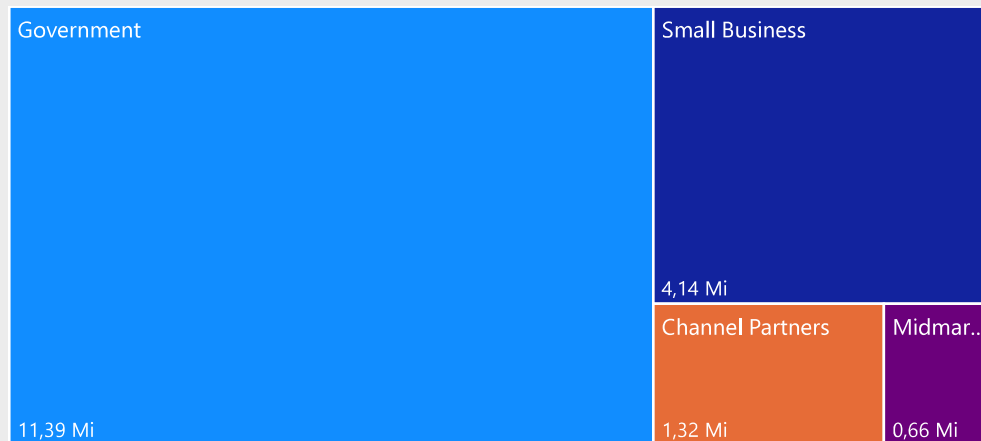
United States of ...  
2.442.969,84

Product	2013	2014	Total
Amarilla	781.949,53	2.032.154,53	<b>2.814.104,06</b>
Carretera	38.768,86	1.788.036,03	<b>1.826.804,89</b>
Montana	457.758,04	1.656.996,84	<b>2.114.754,88</b>
Paseo	1.099.853,09	3.697.584,86	<b>4.797.437,95</b>
Velo	621.949,76	1.684.042,71	<b>2.305.992,47</b>
VTT	878.185,23	2.156.422,79	<b>3.034.608,02</b>
<b>Total</b>	<b>3.878.464,51</b>	<b>13.015.237,75</b>	<b>16.893.702,26</b>

## Profit por Trimestre



## Profit por Segment





## Detailed Sales Report

Sales

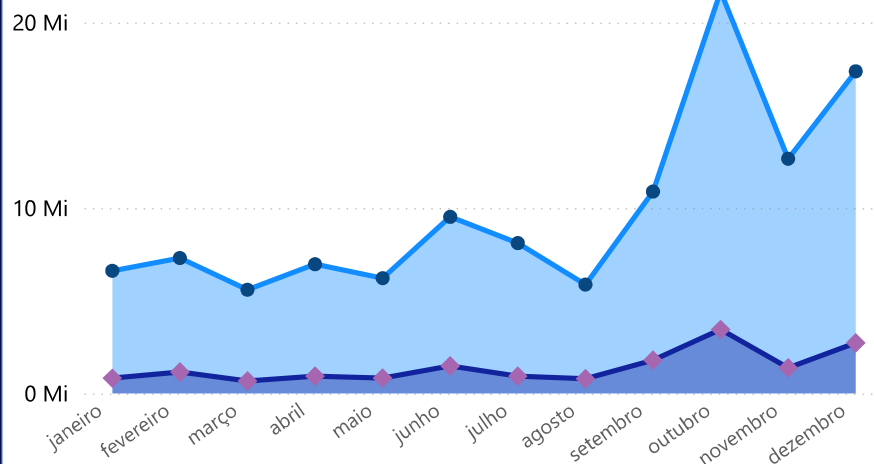
Profit

Report



### Vendas por Período

● Soma de Sales ◆ Soma de Profit



Trimestre	2013	2014	Total
Trim 1		2.632.442,94	2.632.442,94
Trim 2		3.232.378,45	3.232.378,45
Trim 3	763.603,03	2.738.064,34	3.501.667,37
Trim 4	3.114.861,48	4.412.352,02	7.527.213,50
Total	3.878.464,51	13.015.237,75	16.893.702,26

### Vendas e Gross x Período

● Soma de Sales ● Soma de Gross Sales

