

HR Analytics Dashboard

50

Total Employees

\$3.1M

Total Salary

487

Leave Taken

2.62

Avg Performance Rating



Department

Finance

HR

IT

Marketing

Operations

Insurance Details

Health

Health + Dental

None

Training Programs Attended

Excel Workshop

Leadership Training

None

Skills Breakdown

Communication

12

Design

11

Management

11

Python

9

Excel

7

Employee and their Work location

46%



Branch Office

38%



Remote

16%



Head Office

Top Earning Title

HR Specialist

\$9,59,266

Manager

\$7,31,170

Developer

\$6,33,594

Designer

\$6,13,842

Analyst

\$1,67,041

Employee and their Work location

14



Central

10



East

10



South

9



West

7



North

Total Employees by Age range and Gender


Female Male

6



18-25

7



26-35

6



36-45

5




46-55

4




56+

3



5



52%

48%

Leave Taken by Job Title

HR Specialist



123

Manager



122

Designer




110

Developer



104

Analyst



28

Employment Status Breakdown

17

Contract

20

Full-Time

13

Part-Time

