



SAMSUNG

\$14.53M

Total Revenue

19K

Total Units

\$783

Avg Price

11.91

MoM Growth %

\$1.13M

Revenue Prev Month

Country

Bangla...

India

Pakistan

Turkey

Quarter

Qtr 1

Qtr 2

Qtr 3

Qtr 4

Channel

Online

Partner

Retail ...

Navigation Pane



Executive  
Summary



Products

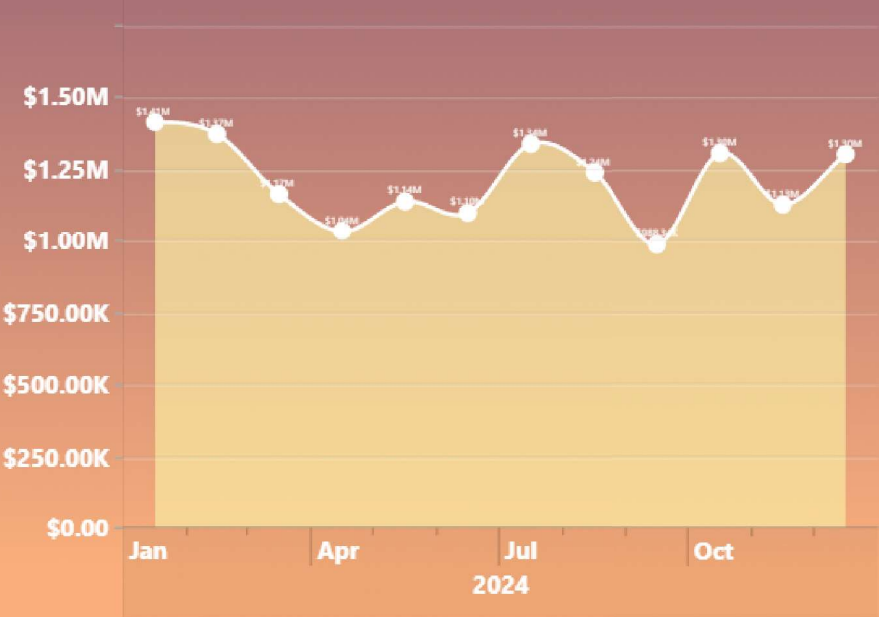


Customer &  
Geography



Crystal Andrea  
Dsouza

Monthly Revenue Trend



Total Revenue by Brand



# Mobile Sales Dataset | Product & Model Deep Dive



Operating\_System

Android

iOS

Brand

Apple

Google

OneP...

Sams...

Xiaomi

## Navigation Pane



Executive  
Summary



Products

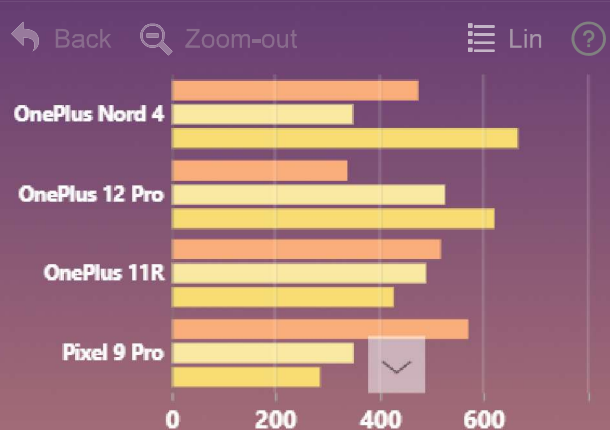


Customer &  
Geography

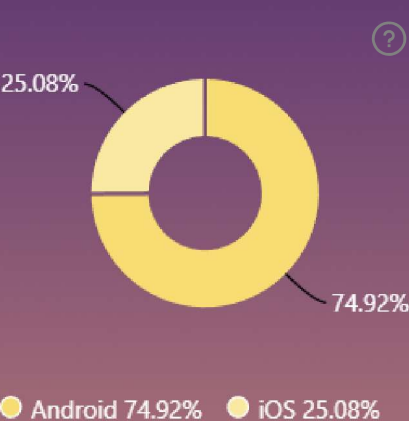


Crystal Andrea  
Dsouza

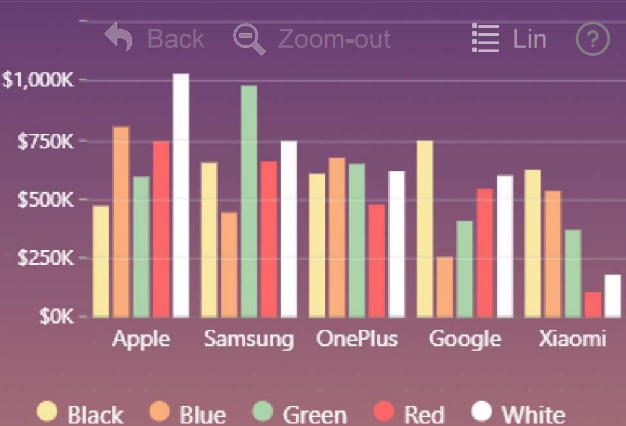
Units Sold by Model & Storage



Android vs. iOS Revenue Share



Color Variant Revenue Mix



Total Revenue (TR) and Total Units (TU) By Storage/Model

Storage_Size Mobile_Model	128GB		256GB		64GB	
	TR	TU	TR	TU	TR	TU
Galaxy A55	\$50,736	117	\$1,98,206	446	\$59,214	126
Galaxy M15	\$32,069	91	\$60,660	188	\$1,20,599	336
Galaxy S25 Ultra	\$3,31,188	263	\$6,20,942	503	\$3,25,490	264
iPhone 14	\$1,71,562	200	\$2,86,262	351	\$3,73,864	438
iPhone 14 Pro	\$1,49,739	143	\$2,71,279	262	\$3,22,667	305
iPhone 15	\$3,17,473	375	\$1,90,444	220	\$3,03,405	356
iPhone 15 Pro	\$1,36,148	116	\$2,12,824	185	\$5,54,631	492
iPhone SE	\$22,920	51	\$2,57,869	575	\$71,801	157
Mi 13T Pro	\$1,06,386	200	\$1,30,511	248	\$2,22,648	426
OnePlus 11R	\$3,51,396	516	\$3,22,729	488	\$2,73,888	426
OnePlus 12 Pro	\$2,89,881	337	\$4,47,957	524	\$5,17,524	619
Total	\$50,73,469	5,873	\$47,38,548	6,335	\$47,13,396	6,340

Top Model Generated Revenue

Z Fold 6



# Mobile Sales Dataset | Customer & Geo Insights



Age Group

18-25

26-33

34-41

42-49

50-57

58-65

Payment Type

Cash

Credit C...

EMI

UPI

Navigation Pane

Executive Summary

Products

Customer & Geography

Crystal Andrea Dsouza

Gender

All

Sales Channel

All

