



Overall Performance

Students Performance

Teachers Performance



EDUCATION PERFORMANCE ANALYTICS

OVERALL PERFORMANCE

50

Total students

70.47

AvgScore

8

Total Subjects

5

Total Teachers

44,392

Total Assessments

70.70

Final Weighted (%)

Top 10 Performing Students

Back Zoom-out

Lin ?

Louis Dubois	93.20
Kenta Kato	91.80
Lei Wang	89.90
Harper Johnson	89.60
Casey Robinson	89.20
Yu-jun Jung	88.40
Sophia Fischer	88.00
Lei Chen	86.50

Top Performing Subjects and Teachers

SubjectName	Full Name	Final Weighted (%)
English Language Arts	Prof. Michael Thompson	72.10
Art & Design	Prof. Emma Wilson	71.80
Science	Prof. Emma Wilson	70.80
History	Dr. David Brown	70.70
Mathematics	Dr. Sarah Mitchell	70.50
Computer Science	Prof. Michael Thompson	70.10
Foreign Language	Dr. Sarah Mitchell	70.00
Physical Education	Prof. Lisa Davis	69.40
Total		70.70

01-09-2022 15-07-2025

AssessmentType

All

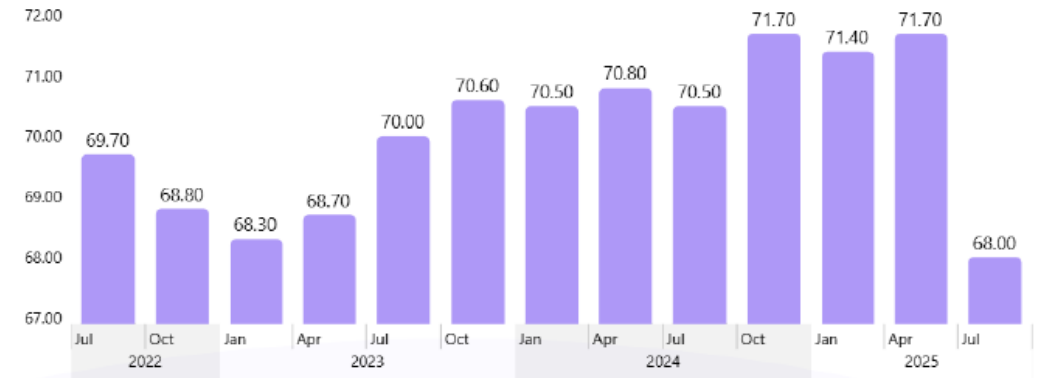
Category

All

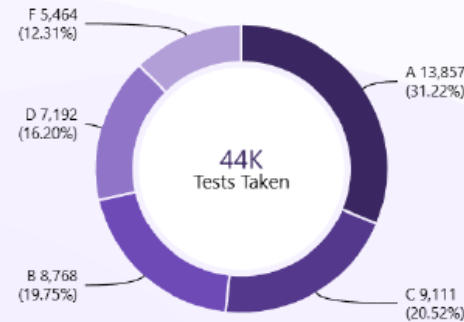
Performance Trend Over Time

Back Zoom-out

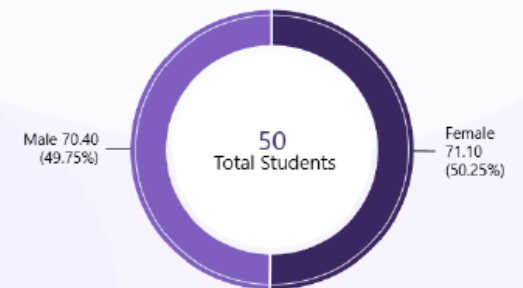
Lin All Data Quarter ?



Assesments Taken and their Grade



Weighted Student Performa by Gender and Age





Overall Performance

Students Performance

Teachers Performance



EDUCATION PERFORMANCE ANALYTICS

STUDENT PERFORMANCE

Fall

Spring

Summer

2022-2023

2023-2024

2024-2025

SubjectName

All

ID - Full Name

STU001 - Leon Schmidt



Leon Schmidt

Gender: Male

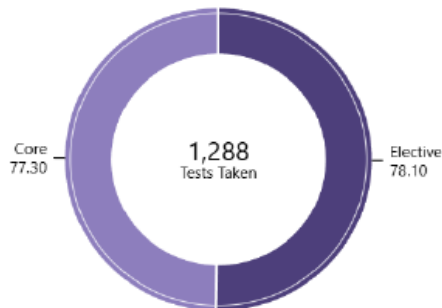
Age: 18

Nationality: German

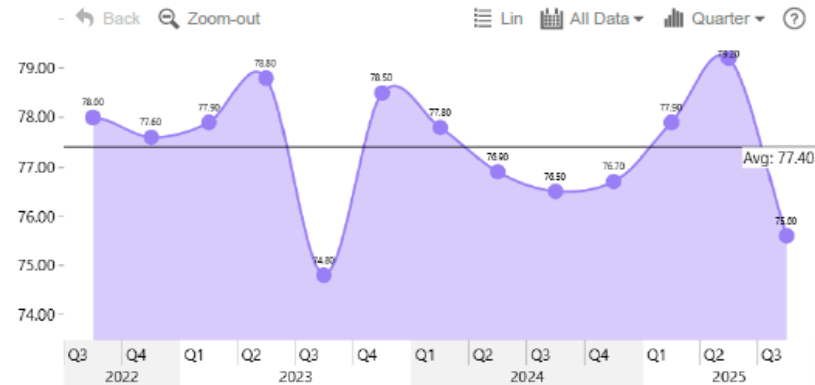
Student ID: STU001

Grade Level: Year 3

Assessment Performance by Subject Type



Student's Academic Timeline



Student Assessment Summary

Purpose: Show each student's performance across all assessments with weights and grades.

Date	SubjectName	AssessmentName	Category	MaxScore	Average of Score	Performance Category	Full Name
17-10-2022	Computer Science	Practice Test	Formative	100	71.15	🟡 Average (69.9%)	Prof. Michael Thompson
18-03-2024	Mathematics	Quiz	Formative	100	69.80	🟡 Average (69.9%)	Dr. Sarah Mitchell
06-01-2025	Computer Science	Practice Test	Formative	100	69.90	🟡 Average (69.9%)	Prof. Michael Thompson
24-02-2025	Foreign Language	Practice Test	Formative	100	69.90	🟡 Average (69.9%)	Dr. Sarah Mitchell
26-09-2022	Computer Science	Practice Test	Formative	100	69.80	🟡 Average (69.8%)	Prof. Michael Thompson
06-03-2023	English Language Arts	Practice Test	Formative	100	69.60	🟡 Average (69.7%)	Prof. Michael Thompson
15-03-2024	Mathematics	Practice Test	Formative	100	68.65	🟡 Average (69.7%)	Dr. Sarah Mitchell
14-10-2024	Science	Practice Test	Formative	100	69.70	🟡 Average (69.7%)	Prof. Emma Wilson
15-11-2024	History	Practice Test	Formative	100	69.70	🟡 Average (69.7%)	Dr. David Brown
20-01-2025	Science	Practice Test	Formative	100	69.70	🟡 Average (69.7%)	Prof. Emma Wilson
15-03-2025	Science	Research Assignment	Formative	100	69.70	🟡 Average (69.7%)	Prof. Emma Wilson
23-05-2025	English Language Arts	Practice Test	Formative	100	69.70	🟡 Average (69.7%)	Prof. Michael Thompson
04-07-2023	Foreign Language	Practical Assessment	Summative	100	69.60	🟡 Average (69.6%)	Dr. Sarah Mitchell
29-04-2024	Foreign Language	Practice Test	Formative	100	69.60	🟡 Average (69.6%)	Dr. Sarah Mitchell
15-05-2024	Computer Science	Practice Test	Formative	100	69.60	🟡 Average (69.6%)	Prof. Michael Thompson
15-01-2025	English Language Arts	Practice Test	Formative	100	69.60	🟡 Average (69.6%)	Prof. Michael Thompson
16-10-2023	English Language Arts	Practice Test	Formative	100	69.60	🟡 Average (69.5%)	Prof. Michael Thompson

Total

77.41 🟡 Good (77.6%)



EDUCATION PERFORMANCE ANALYTICS

TEACHERS PERFORMANCE

Full Name

Dr. David Brown



Dr. David Brown

Gender: Male
Sub specialty: History
Teacher ID: TCH004
Years of Experience: 10
Department: Humanities

50
Total students

5
Total Teachers

70.51
AvgScore

5,549
Total Assessments

8
Total Subjects

70.70
Final Weighted (%)

Fall

Spring

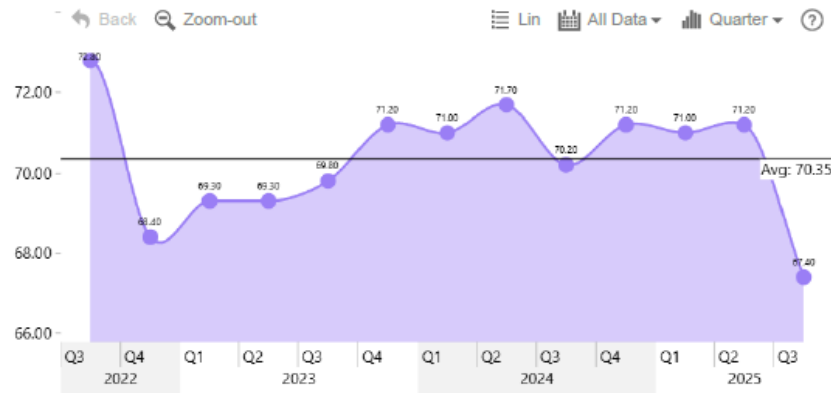
Summer

2022-2023

2023-2024

2024-2025

Earliest Date and Final Weighted (%) by Year, Quarter, Month and Day



Teacher Assessment Summary

Mapping student outcomes across score averages, performance categories, and grade labels

Teacher	AssessmentName	Student	GradeLevel	AvgScore	Performance Category	Grade Label
Dr. David Brown	Practice Test	Alice Martin	Year 1	65.32	👉 Average (65.8%)	C
Dr. David Brown	Practice Test	Archie Smith	Year 2	66.63	👉 Average (66.8%)	C
Dr. David Brown	Practice Test	Archie Williams	Year 2	77.74	👍 Good (78.3%)	B
Dr. David Brown	Practice Test	Ava Jones	Year 1	71.33	👍 Good (71.3%)	B
Dr. David Brown	Practice Test	Ben Becker	Year 3	60.95	👉 Average (61.1%)	C
Dr. David Brown	Practice Test	Casey Anderson	Year 2	58.54	👉 Average (58.5%)	D
Dr. David Brown	Practice Test	Casey Robinson	Year 1	79.33	👍 Good (79.8%)	B
Dr. David Brown	Practice Test	Casey Robinson	Year 3	93.42	👍👍 Excellent (93.4%)	A
Dr. David Brown	Practice Test	Chloe Johnson	Year 1	56.23	👉 Average (56.4%)	D
Dr. David Brown	Practice Test	Emma Smith	Year 2	61.59	👉 Average (61.7%)	C
Dr. David Brown	Practice Test	Ethan Miller	Year 2	72.42	👍 Good (72.8%)	B
Dr. David Brown	Practice Test	George Davies	Year 3	65.29	👉 Average (65.4%)	C
Dr. David Brown	Practice Test	George Taylor	Year 1	56.32	👉 Average (56.5%)	D
Dr. David Brown	Practice Test	Harper Johnson	Year 2	91.45	👍👍 Excellent (91.6%)	A
Total				70.51	👍 Good (70.7%)	B



FLIP CARDS



Leon Schmidt

Gender:	Male
Age:	18
Nationality:	German
Student ID:	STU001
Grade Level:	Year 3



Dr. David Brown

Total Tests Taken: 5549 | Avg: 70.7%

Grade A		:	1,811
Grade B		:	998
Grade C		:	1,120
Grade D		:	883
Grade F		:	737