



# BANK LOAN REPORT | SUMMARY

## TOTAL LOAN APPLICATIONS

45

MTD

0.0K

MOM

25.0%

## TOTAL AMOUNT FUNDED

\$546.4K

MTD

\$57.6K

MOM

4.6%

## TOTAL AMOUNT RECEIVED

\$642.0K

MTD

\$69.7K

MOM

-0.2%

## AVERAGE INTEREST RATE

13.7%

MTD

13.9%

MOM

0.3%

## AVERAGE DTI Ratio

16.2%

MTD

11.9%

MOM

-26.0%

Summary

Overview

Details

STATE

AR

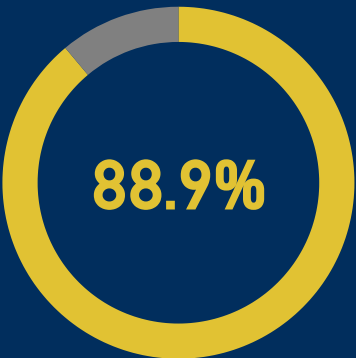
GRADE

C

PURPOSE

Multiple selections

### GOOD LOAN ISSUED



Good Loan Applications

40.0

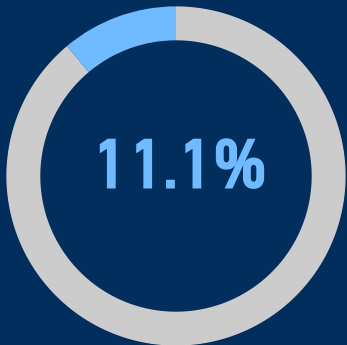
Good Loan Funded Amount

\$522.0K

Good Loan Received Amount

\$624.7K

### BAD LOAN ISSUED



Bad Loan Applications

5.0

Bad Loan Funded Amount

\$24.4K

Bad Loan Received Amount

\$17.3K

### LOAN STATUS

Loan Status	Total Loan Application	Total funded amount	Total amount Received	MTD Loan Funded	MTD Loan Received	Average interest	Average DTI Ratio
Charged Off	5	\$24,425	\$17,330			13.57%	18.20%
Current	3	\$59,550	\$75,537	\$34,550	\$42,623	13.71%	15.15%
Fully Paid	37	\$4,62,450	\$5,49,166	\$23,000	\$27,055	13.72%	16.04%
Grand Total	45	\$5,46,425	\$6,42,033	\$57,550	\$69,678	13.70%	16.22%



Summary

Overview

Details

SELECT MEASURE

Total funded amount

STATE

Multiple selections

GRADE

All

GOOD VS BAD

All

# BANK LOAN REPORT | OVERVIEW

TOTAL LOAN APPLICATIONS

38.5K

MTD

4.3K

MOM

6.8%

TOTAL AMOUNT FUNDED

\$434.7M

MTD

\$53.7M

MOM

12.8%

TOTAL AMOUNT RECEIVED

\$472.0M

MTD

\$57.8M

MOM

15.5%

AVERAGE INTEREST RATE

12.0%

MTD

12.4%

MOM

3.4%

AVERAGE DTI Ratio

13.3%

MTD

13.7%

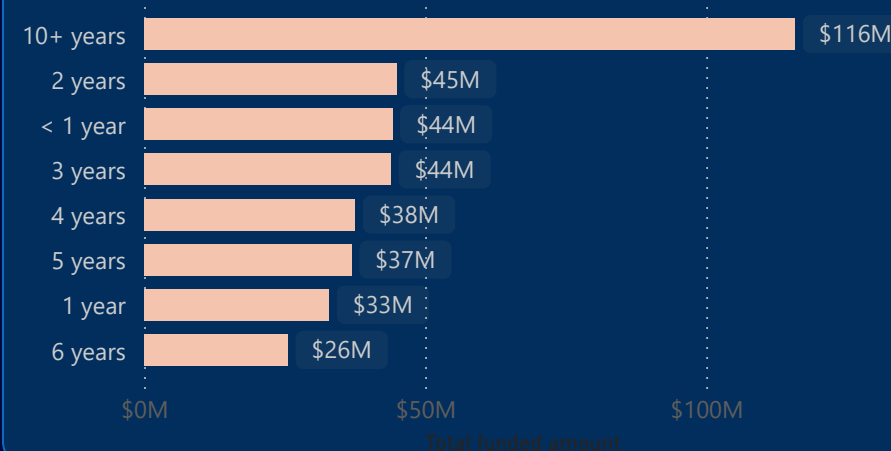
MOM

2.6%

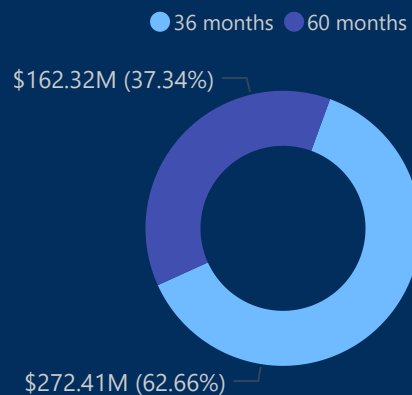
Total funded amount by Month



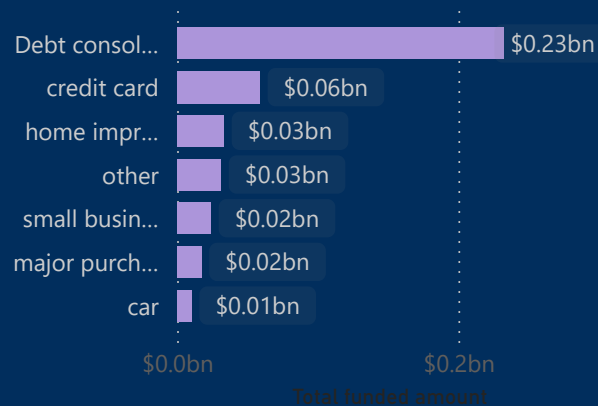
Total funded amount by emp\_length




Total funded amount by term



Total funded amount by purpose



Total funded amount by home\_ownership





# BANK LOAN REPORT | DETAILS

TOTAL LOAN APPLICATIONS

2687

MTD

0.4K

MOM

35.3%

TOTAL AMOUNT FUNDED

\$29.0M

MTD

\$4.6M

MOM

50.1%

TOTAL AMOUNT RECEIVED

\$16.6M

MTD

\$2.9M

MOM

89.9%

AVERAGE INTEREST RATE

13.9%

MTD

14.2%

MOM

-1.0%

AVERAGE DTI Ratio

13.9%

MTD

14.6%

MOM

3.1%

Summary

Overview

Details

STATE

All

GRADE

All

GOOD VS BAD

Bad Loan

ID	Purpose	Home Ownership	Grade	Sub Grade	Issue Date	Total Funded Amount	Interest Rate	Installment	Total Amount Received
774690	renewable_energy	RENT	G	G4	11 June 2021	\$12,000	0.24	348.01	\$4,778
976164	Debt consolidation	RENT	G	G5	11 October 2021	\$21,250	0.24	612.68	\$10,259
1034059	Debt consolidation	RENT	G	G4	11 December 2021	\$35,000	0.24	1,005.06	\$26,028
842083	Debt consolidation	RENT	G	G5	11 August 2021	\$13,650	0.24	389.45	\$15,463
896003	Debt consolidation	RENT	G	G3	11 December 2021	\$30,000	0.24	854.71	\$7,626
1019978	Debt consolidation	RENT	G	G3	11 November 2021	\$35,000	0.24	997.16	\$9,829
1031468	Debt consolidation	RENT	G	G3	11 November 2021	\$14,825	0.24	422.37	\$2,184
829308	Debt consolidation	RENT	G	G4	11 July 2021	\$10,000	0.23	283.18	\$10,038
1025574	Debt consolidation	RENT	G	G2	11 November 2021	\$30,000	0.23	847.96	\$7,811
1058624	other	RENT	G	G2	11 December 2021	\$12,375	0.23	349.79	\$8,530
741724	Debt consolidation	RENT	F	F5	11 June 2021	\$15,000	0.23	322.39	\$2,893
829918	car	RENT	G	G3	11 August 2021	\$4,800	0.23	134.91	\$4,867
871228	other	RENT	G	G3	11 September 2021	\$19,200	0.23	539.61	\$8,518
971827	Debt consolidation	RENT	G	G1	11 October 2021	\$35,000	0.23	981.45	\$39,129