

Credit Card Transaction Report

Summary

Overview

WEEK START DATE

All

QUARTER

Q4

Q3

Q2

Q1

INCOME

Medium

Low

High

GENDER

F

M

TOTAL REVENUE GENERATED

₹56.5M

TOTAL AMOUNT

₹45.5M

TOTAL INTEREST EARNED

₹8.0M

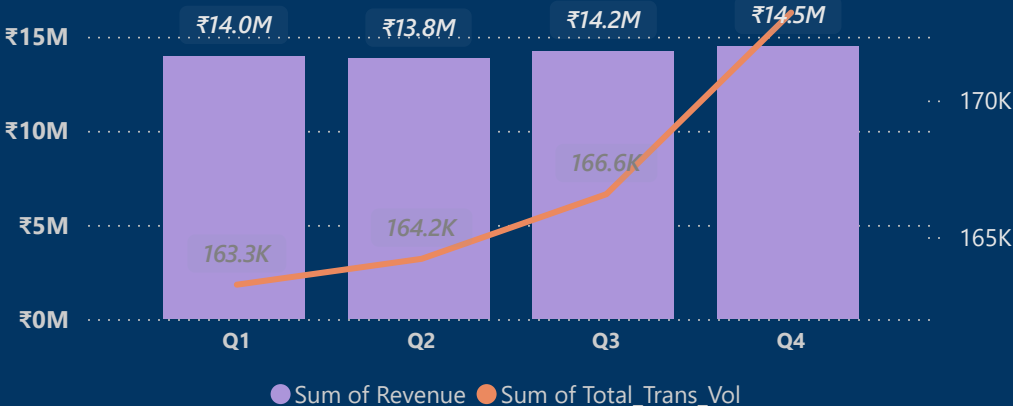
TOTAL TRANSACTIONS

667.2K

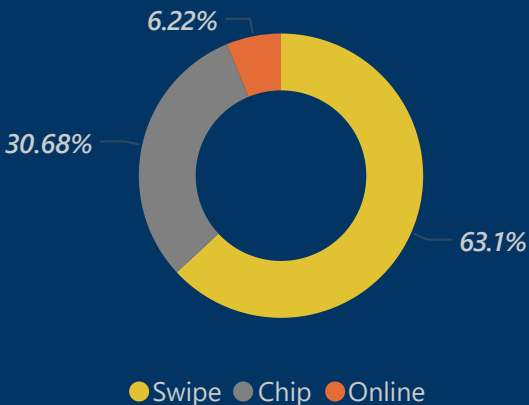
TOTAL OVERDUE

₹3.4M

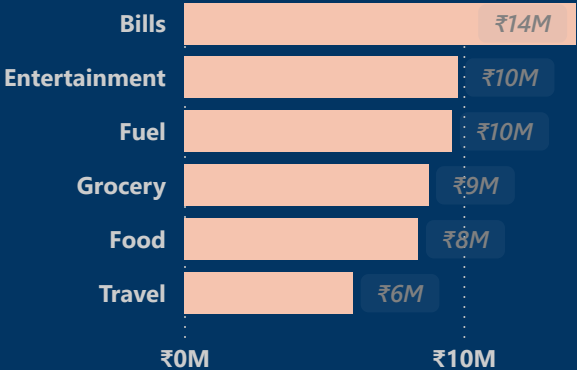
REVENUE AND TOTAL AMOUNT BY QUARTER



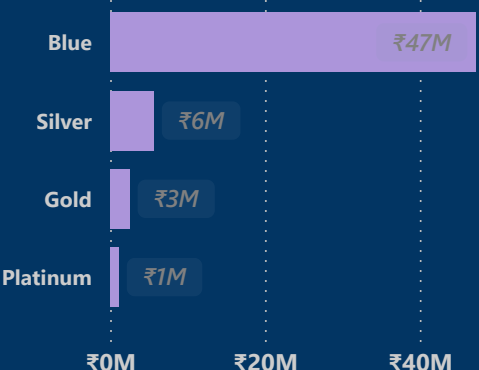
REVENUE BY USAGES OF CARD



REVENUE BY EXPENDITURE



REVENUE BY CARD TYPE




Card	Revenue	Total Amount	Interest Earned
Blue	₹4,71,88,529	₹3,78,40,749	₹66,14,090
Gold	₹25,33,680	₹20,91,362	₹3,84,753
Platinum	₹11,35,608	₹9,53,314	₹1,61,629
Silver	₹56,59,104	₹46,47,596	₹8,21,918
Total	₹5,65,16,921	₹4,55,33,021	₹79,82,390

Gold

Silver

Blue

Platinum



Credit Card Transaction Report

Summary

Overview

WEEK START DATE

All

QUARTER

Q4

Q3

Q2

Q1

INCOME

Medium

Low

High

GENDER

F

M

TOTAL REVENUE GENERATED

₹56.5M

TOTAL AMOUNT

₹45.5M

TOTAL INTEREST EARNED

₹8.0M

TOTAL TRANSACTIONS

667.2K

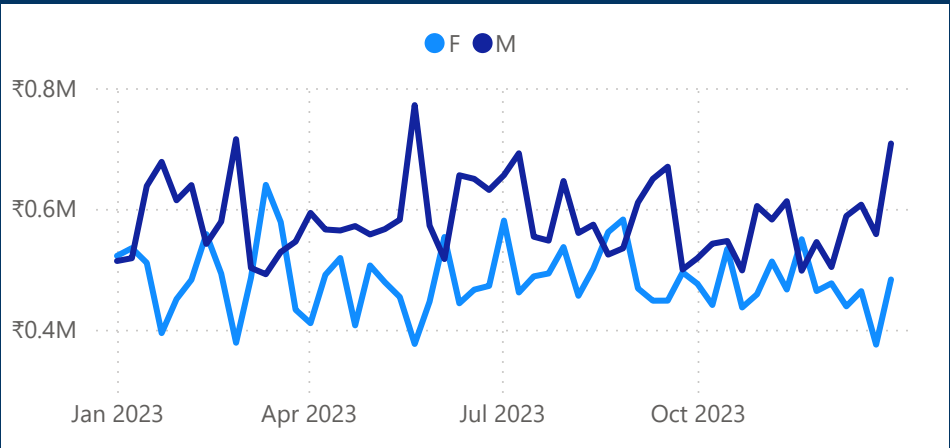
TOTAL OVERDUE

₹3.4M

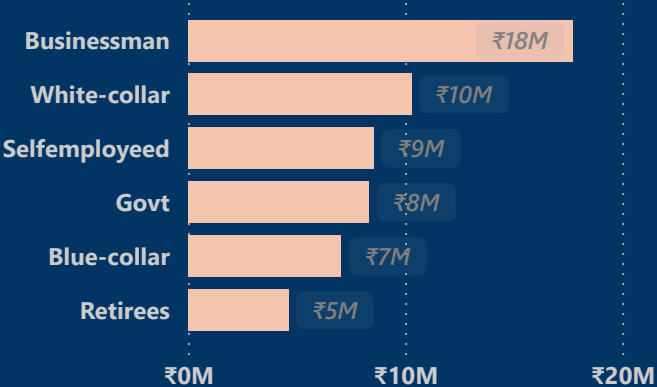
REVENUE SUMMARY BY WEEK

Week	PreviousWeek	CurrentWeek	WOW Revenue
53	9,33,134.43	12,01,511.00	28.76%
52	10,70,439.10	9,33,134.43	-12.83%
51	10,26,549.11	10,70,439.10	4.28%
50	9,80,152.37	10,26,549.11	4.73%
49	10,08,776.60	9,80,152.37	-2.84%
48	10,47,120.33	10,08,776.60	-3.66%
Total	9,33,134.43	12,01,511.00	28.76%

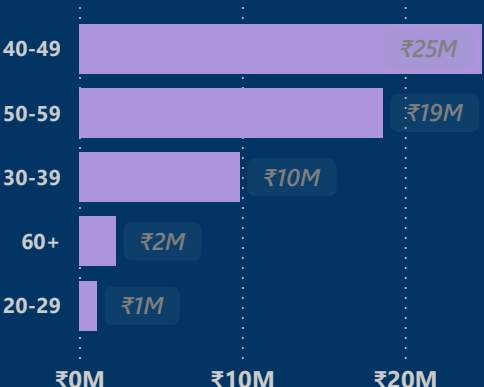
WEEKLY REVENUE REPORT BY GENDER



REVENUE BY EDUCATION



REVENUE BY AGE GROUP



REVENUE TO INCOME SUMMARY BY JOB

Job	Revenue	Income
Businessman	₹1,76,97,456	₹19,03,50,431.00
White-collar	₹1,02,83,113	₹10,56,18,475.00
Selfemployed	₹85,42,800	₹7,76,59,931.00
Govt	₹83,25,017	₹9,08,04,153.00
Blue-collar	₹70,40,595	₹7,35,16,911.00
Retirees	₹46,17,439	₹4,96,19,308.00
	₹10,501	
Total	₹5,65,16,921	₹58,75,69,209.00