

\$10.23M

Revenue

\$104.44

Average of adr

367.94K

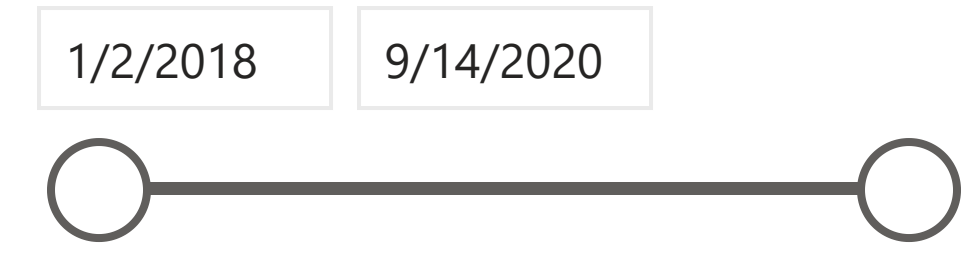
Total Nights

25.80%

Average of Discount

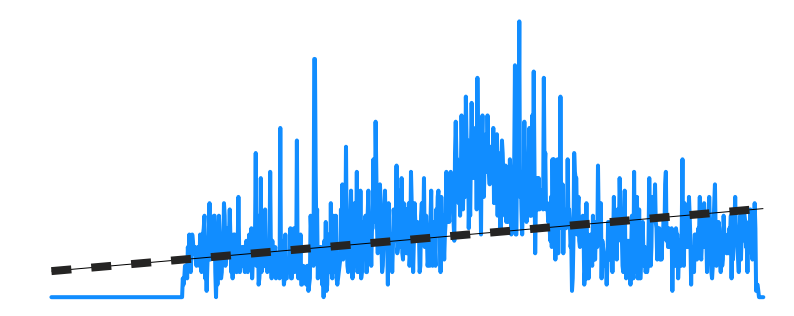
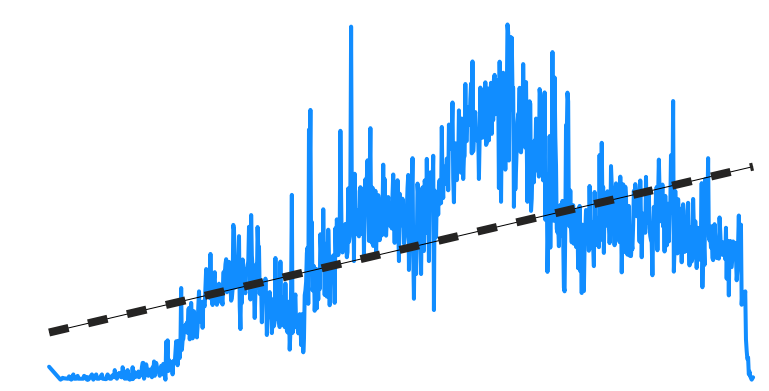
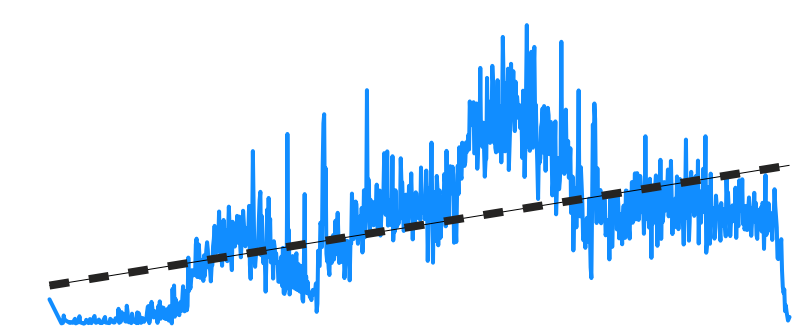
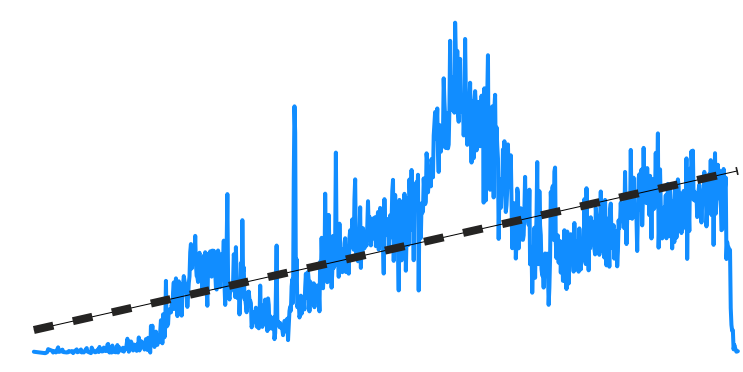
8.69K

Car spaces



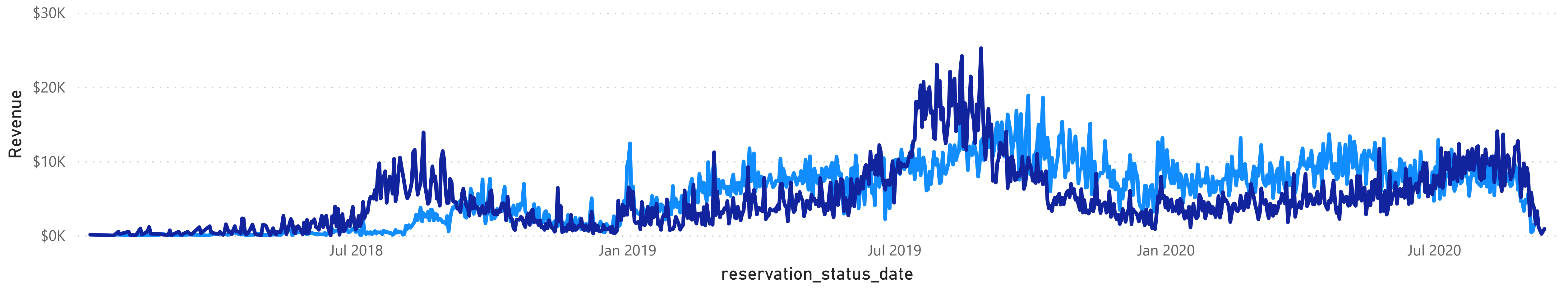
country

All



Revenue by reservation_status_date and hotel

hotel City Hotel Resort Hotel



Year	Revenue	required_car_parking_spaces	Parking Percentage
2020	\$3,512,222.1255	2,248.00	2.05%
Resort Hotel	\$1,488,463.842	1,716.00	3.51%
City Hotel	\$2,023,758.2835	532.00	0.88%
2019	\$5,490,161.4555	5,161.00	2.50%
Resort Hotel	\$2,454,212.442	3,777.00	3.80%
City Hotel	\$3,035,949.0135	1,384.00	1.29%
2018	\$1,227,653.5115	1,283.00	2.49%
Resort Hotel	\$802,370.4565	1,098.00	3.43%
City Hotel	\$425,283.055	185.00	0.95%
Total	\$10,230,037.092500001	8,692.00	2.36%

Revenue by hotel

