

Cucumber Report

Dec 30, 2022 8:40:32 AM

Start : Dec 30, 8:32:45.717 AM

End : Dec 30, 8:40:31.964 AM

Duration : 7 m 46.247 s

Features

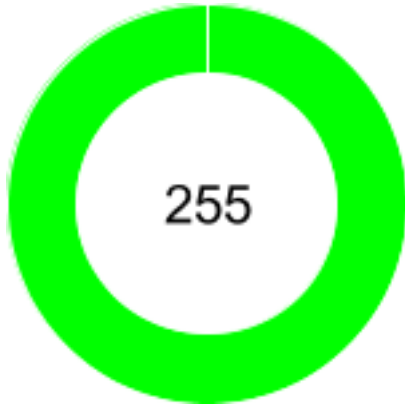
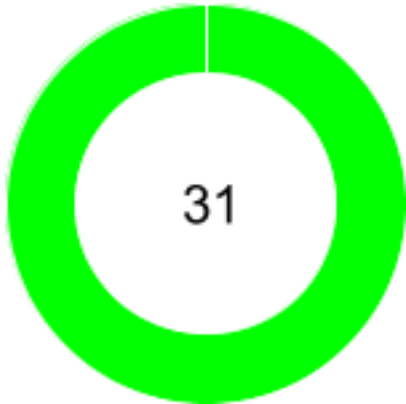
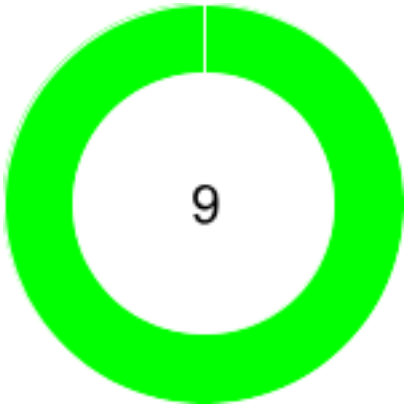
Scenarios

Steps

PASSED - 9
FAILED - 0
SKIPPED - 0

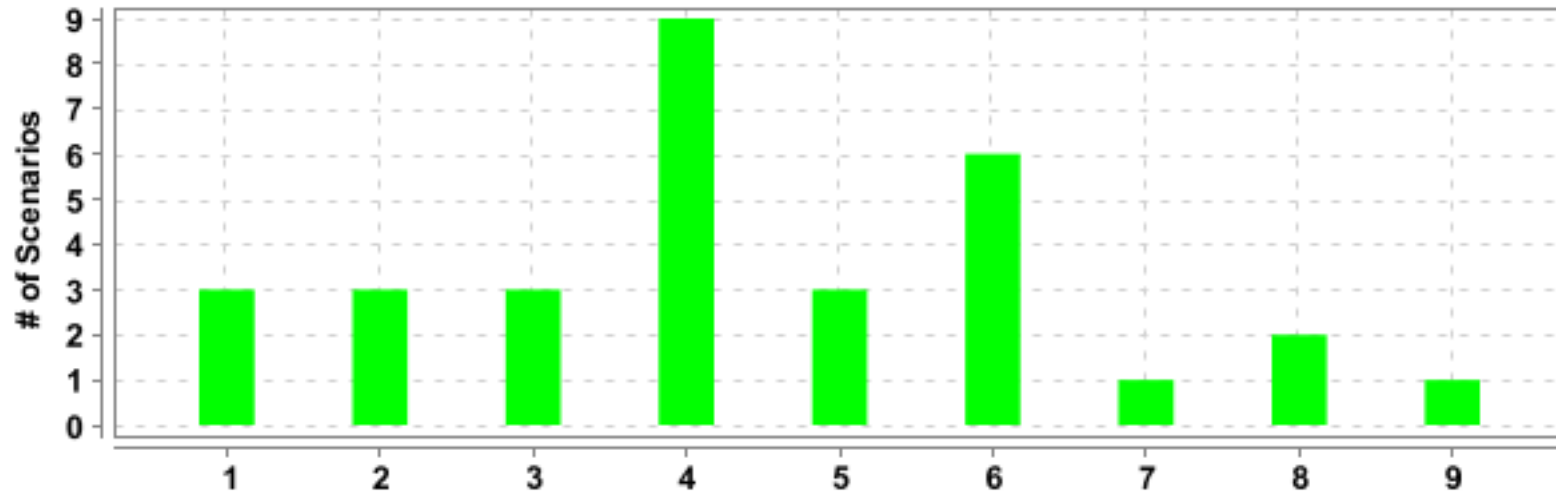
PASSED - 31
FAILED - 0
SKIPPED - 0

PASSED - 255
FAILED - 0
SKIPPED - 0

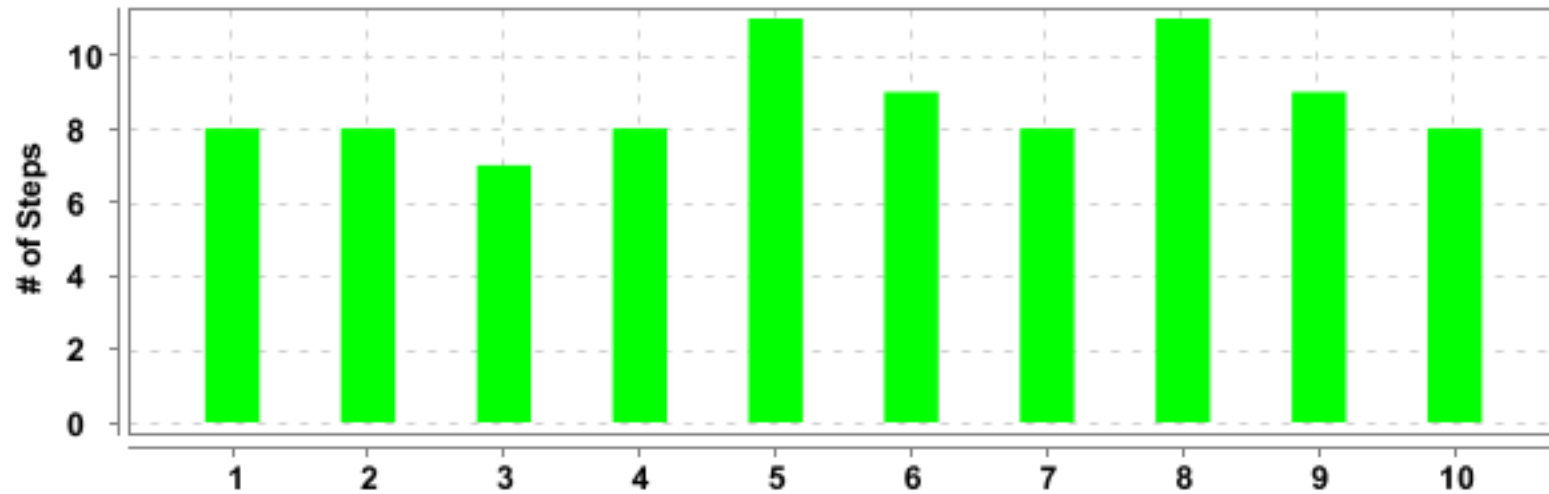


Feature		Scenario				Step			
Name	Duration	T	P	F	S	T	P	F	S
<u>GradeLevels Functionalities</u>	50.172 s	3	3	0	0	23	23	0	0
<u>Discount Functionalities</u>	43.240 s	3	3	0	0	28	28	0	0
<u>Nationalities Functionality</u>	43.221 s	3	3	0	0	28	28	0	0
<u>Human Resources Functionality</u>	3 m 42.895 s	9	9	0	0	63	63	0	0
<u>Document Types Functionality</u>	44.361 s	3	3	0	0	23	23	0	0
<u>Fields Functionality</u>	3 m 6.334 s	6	6	0	0	43	43	0	0
<u>Education Functionality</u>	14.905 s	1	1	0	0	14	14	0	0
<u>School Locations Functionality</u>	32.258 s	2	2	0	0	30	30	0	0
<u>Login Functionality</u>	10.616 s	1	1	0	0	3	3	0	0

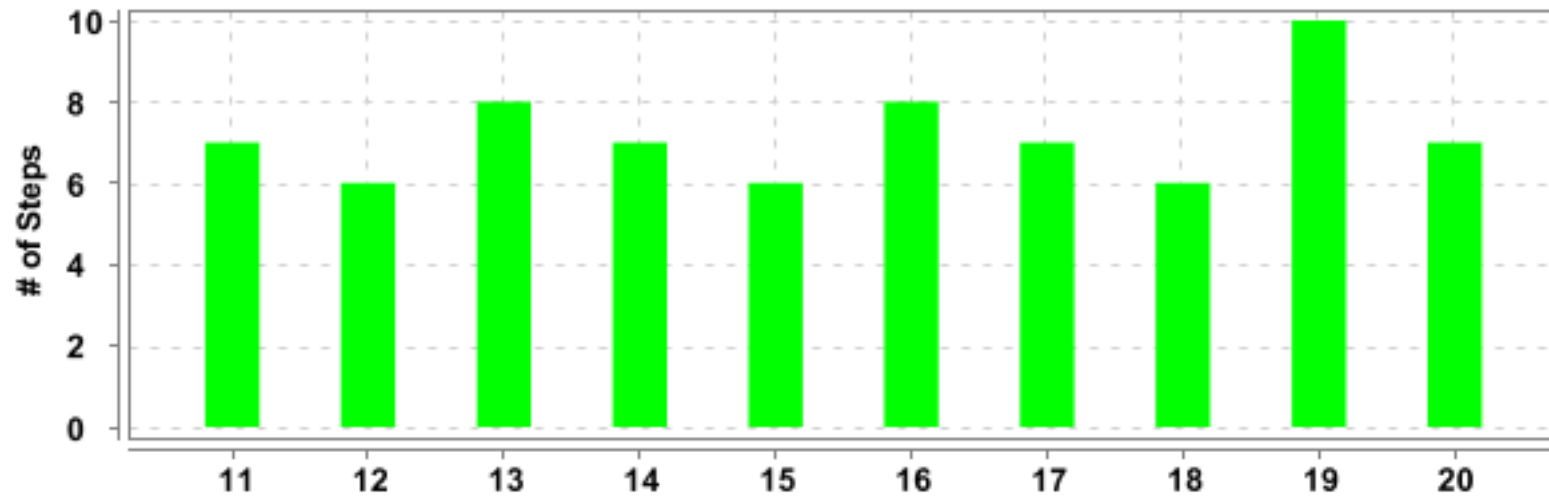
Tag	Scenario				Feature			
Name	T	P	F	S	T	P	F	S
@Regression	1	1	0	0	1	1	0	0



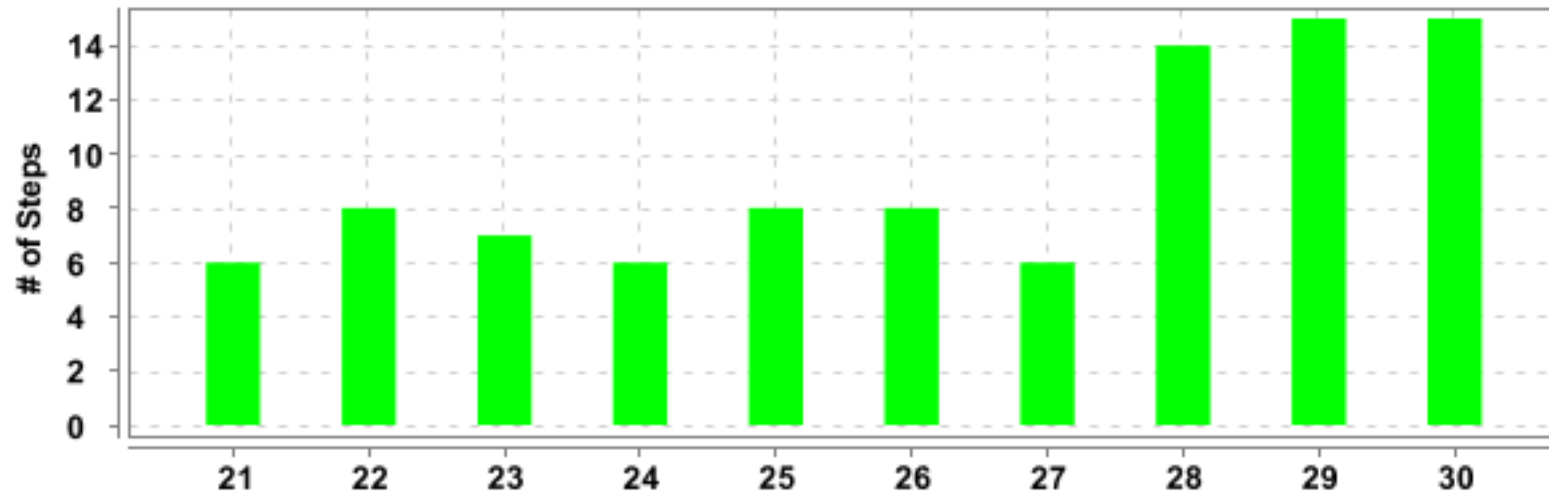
#	Feature Name	<i>T</i>	<i>P</i>	<i>F</i>	<i>S</i>	Duration
1	<u>GradeLevels Functionalities</u>	3	3	0	0	50.172 s
2	<u>Discount Functionalities</u>	3	3	0	0	43.240 s
3	<u>Nationalities Functionality</u>	3	3	0	0	43.221 s
4	<u>Human Resources Functionality</u>	9	9	0	0	3 m 42.895 s
5	<u>Document Types Functionality</u>	3	3	0	0	44.361 s
6	<u>Fields Functionality</u>	6	6	0	0	3 m 6.334 s
7	<u>Education Functionality</u>	1	1	0	0	14.905 s
8	<u>School Locations Functionality</u>	2	2	0	0	32.258 s
9	<u>Login Functionality</u>	1	1	0	0	10.616 s



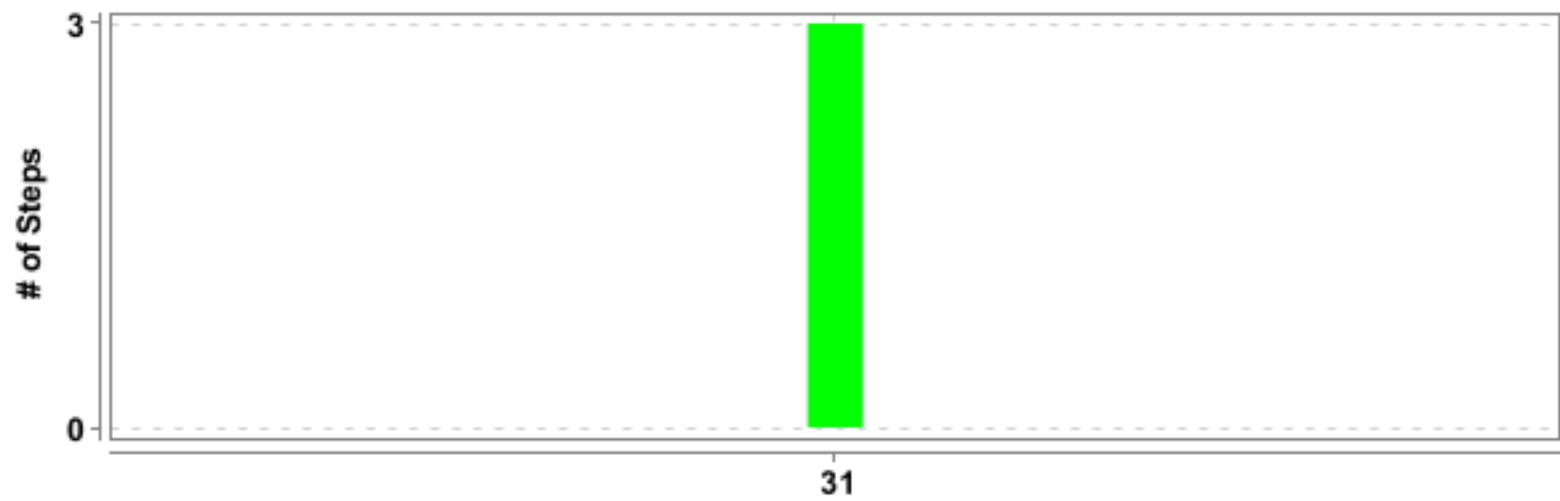
#	Feature Name	Scenario Name	T	P	F	S	Duration
1	<u>GradeLevels Functionalities</u>	<u>Add Grade Level</u>	8	8	0	0	18.602 s
2	<u>GradeLevels Functionalities</u>	<u>Edit Grade Level</u>	8	8	0	0	18.499 s
3	<u>GradeLevels Functionalities</u>	<u>Delete Grade Level</u>	7	7	0	0	13.053 s
4	<u>Discount Functionalities</u>	<u>Add Discount</u>	8	8	0	0	14.338 s
5	<u>Discount Functionalities</u>	<u>Edit Discount</u>	11	11	0	0	14.579 s
6	<u>Discount Functionalities</u>	<u>Delete Discount</u>	9	9	0	0	14.314 s
7	<u>Nationalities Functionality</u>	<u>Add Nationality</u>	8	8	0	0	13.382 s
8	<u>Nationalities Functionality</u>	<u>Edit Nationalities</u>	11	11	0	0	15.574 s
9	<u>Nationalities Functionality</u>	<u>Delete Nationalities</u>	9	9	0	0	14.257 s
10	<u>Human Resources Functionality</u>	<u>Create Positions Categories</u>	8	8	0	0	14.930 s



#	Feature Name	Scenario Name	T	P	F	S	Duration
11	<u>Human Resources Functionality</u>	<u>Edit Positions Categories</u>	7	7	0	0	14.617 s
12	<u>Human Resources Functionality</u>	<u>Delete Positions Categories</u>	6	6	0	0	15.197 s
13	<u>Human Resources Functionality</u>	<u>Create Attestations</u>	8	8	0	0	14.985 s
14	<u>Human Resources Functionality</u>	<u>Edit Attestations</u>	7	7	0	0	14.444 s
15	<u>Human Resources Functionality</u>	<u>Delete Attestations</u>	6	6	0	0	14.082 s
16	<u>Human Resources Functionality</u>	<u>Create Position</u>	8	8	0	0	16.746 s
17	<u>Human Resources Functionality</u>	<u>Edit Positions</u>	7	7	0	0	14.761 s
18	<u>Human Resources Functionality</u>	<u>Delete Positions</u>	6	6	0	0	14.364 s
19	<u>Document Types Functionality</u>	<u>Add Document</u>	10	10	0	0	13.956 s
20	<u>Document Types Functionality</u>	<u>Edit Document</u>	7	7	0	0	13.940 s





#	Feature Name	Scenario Name	T	P	F	S	Duration
21	<u>Document Types Functionality</u>	<u>Delete Document</u>	6	6	0	0	16.459 s
22	<u>Fields Functionality</u>	<u>Add Field</u>	8	8	0	0	14.317 s
23	<u>Fields Functionality</u>	<u>Edit Field</u>	7	7	0	0	15.964 s
24	<u>Fields Functionality</u>	<u>Delete Field</u>	6	6	0	0	14.084 s
25	<u>Fields Functionality</u>	<u>Add Bank Account</u>	8	8	0	0	20.909 s
26	<u>Fields Functionality</u>	<u>Edit Bank Account</u>	8	8	0	0	14.367 s
27	<u>Fields Functionality</u>	<u>Delete Bank Account</u>	6	6	0	0	13.625 s
28	<u>Education Functionality</u>	<u>Add,Edit and Delete a SchoolSubject Categories</u>	14	14	0	0	14.905 s
29	<u>School Locations Functionality</u>	<u>Add,Edit and Delete a School Locations</u>	15	15	0	0	17.636 s
30	<u>School Locations Functionality</u>	<u>Add,Edit and Delete a School Locations</u>	15	15	0	0	14.616 s

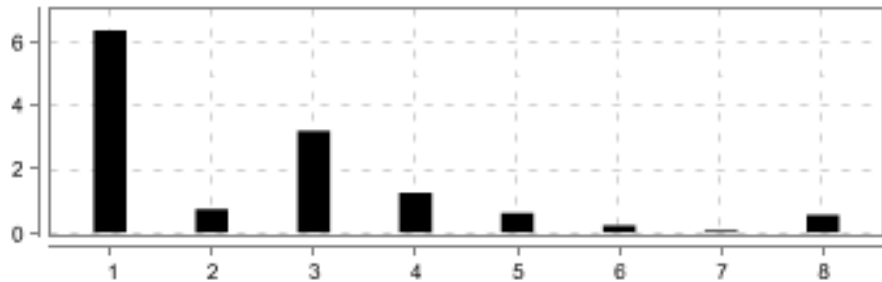



#	Feature Name	Scenario Name	T	P	F	S	Duration
31	Login Functionality	Login with valid username and password	3	3	0	0	10.616 s

GradeLevels Functionalities

PASSED	DURATION - 50.172 s	Scenarios		Steps	
/ 8:32:45.717 AM // 8:33:35.889 AM /		Total - 3		Total - 23	
		Pass - 3		Pass - 23	
		Fail - 0		Fail - 0	
		Skip - 0		Skip - 0	

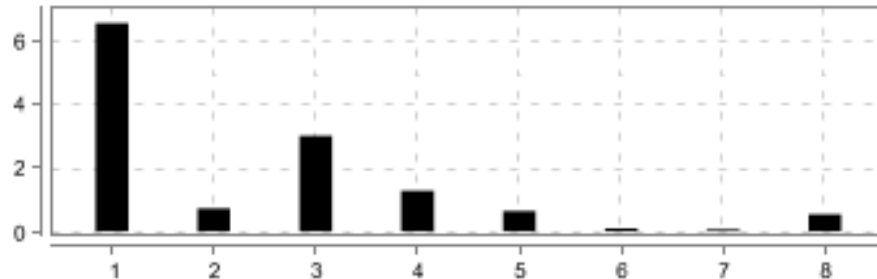

Add Grade Level

<div>PASSED</div> <div>DURATION - 18.602 s</div>		<div>Steps</div> <div>Total - 8</div> <div>Pass - 8</div> <div>Fail - 0</div> <div>Skip - 0</div>	
<div>/ 8:32:45.722 AM // 8:33:04.324 AM /</div>			
<div>GradeLevels Functionalities</div>			

#	Step / Hook Details	Status	Duration
1	Given Navigate to Campus	PASSED	6.332 s
2	When Enter username and password and click Login button	PASSED	0.732 s
3	Then User should login successfully	PASSED	3.179 s
4	Given Click on the element in left nav	PASSED	1.241 s
	<div>setupOne</div> <div>parameters</div> <div>gradeLevels</div>		
5	When Click on the element in the Dialog Content	PASSED	0.606 s
	<div>addButton</div>		
6	Then User sending the keys in Dialog Content	PASSED	0.221 s
	<div>nameInput axLevel1</div> <div>shortName xLv1</div> <div>GrLvOrder 5</div>		
7	And Click on the element in the Dialog Content	PASSED	0.060 s

#	Step / Hook Details	Status	Duration
	saveButton		
8	Then Success message should be displayed	PASSED	0.541 s

Edit Grade Level

PASSED		DURATION - 18.499 s			Steps Total - 8 Pass - 8 Fail - 0 Skip - 0	
/ 8:33:04.333 AM // 8:33:22.832 AM /						
GradeLevels Functionalities						

#	Step / Hook Details	Status	Duration
1	Given Navigate to Campus	PASSED	6.523 s
2	When Enter username and password and click Login button	PASSED	0.718 s
3	Then User should login successfully	PASSED	2.999 s
4	Given Click on the element in left nav	PASSED	1.275 s
	setupOne parameters gradeLevels		
5	When Find and Edit on the "axLevel1" element in the GradeLevel Content	PASSED	0.638 s
6	Then User sending the keys in Dialog Content	PASSED	0.090 s
	shortName xLv11E		
7	And Click on the element in the Dialog Content	PASSED	0.059 s
	saveButton		
8	Then Success message should be displayed	PASSED	0.536 s

Delete Grade Level

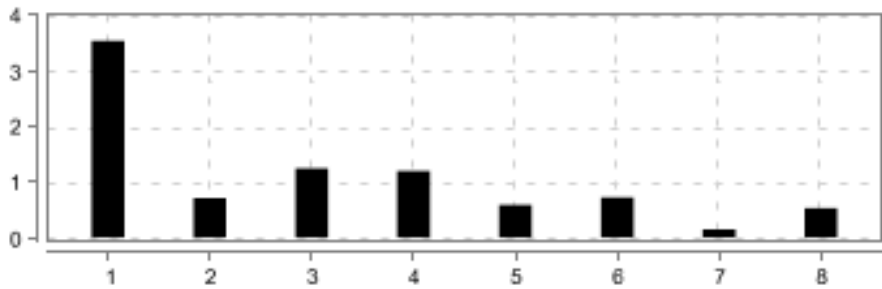

<div>PASSED</div> <div>DURATION - 13.053 s</div>		<div><table><thead><tr><th>Step</th><th>Count</th></tr></thead><tbody><tr><td>1</td><td>3</td></tr><tr><td>2</td><td>0.7</td></tr><tr><td>3</td><td>1.2</td></tr><tr><td>4</td><td>1.2</td></tr><tr><td>5</td><td>0.7</td></tr><tr><td>6</td><td>0.1</td></tr><tr><td>7</td><td>0.6</td></tr></tbody></table></div>	Step	Count	1	3	2	0.7	3	1.2	4	1.2	5	0.7	6	0.1	7	0.6	<div>Steps</div> <div>Total - 7</div> <div>Pass - 7</div> <div>Fail - 0</div> <div>Skip - 0</div>	<div><div>7</div></div>
Step	Count																			
1	3																			
2	0.7																			
3	1.2																			
4	1.2																			
5	0.7																			
6	0.1																			
7	0.6																			
<div>/ 8:33:22.836 AM // 8:33:35.889 AM /</div>																				
<div>GradeLevels Functionalities</div>																				

#	Step / Hook Details	Status	Duration
1	Given Navigate to Campus	PASSED	3.051 s
2	When Enter username and password and click Login button	PASSED	0.690 s
3	Then User should login successfully	PASSED	1.248 s
4	Given Click on the element in left nav	PASSED	1.195 s
	<div>setupOne</div> <div>parameters</div> <div>gradeLevels</div>		
5	When Find and Delete on the "axLevel1" element in the GradeLevel Content	PASSED	0.612 s
6	And Click on the element in the Dialog Content	PASSED	0.047 s
	<div>deleteDialogBtn</div>		
7	Then Success message should be displayed	PASSED	0.536 s

Discount Functionalities

<div>PASSED</div>	<div>DURATION - 43.240 s</div>	<div>Scenarios</div> <div>Total - 3</div> <div>Pass - 3</div> <div>Fail - 0</div> <div>Skip - 0</div>	<div><div></div><div>3</div></div>	<div>Steps</div> <div>Total - 28</div> <div>Pass - 28</div> <div>Fail - 0</div> <div>Skip - 0</div>	<div><div></div><div>28</div></div>
<div>/ 8:33:35.896 AM // 8:34:19.136 AM /</div>					

Add Discount

PASSED	DURATION - 14.338 s		Steps Total - 8 Pass - 8 Fail - 0 Skip - 0	
/ 8:33:35.896 AM // 8:33:50.234 AM /				
Discount Functionalities				

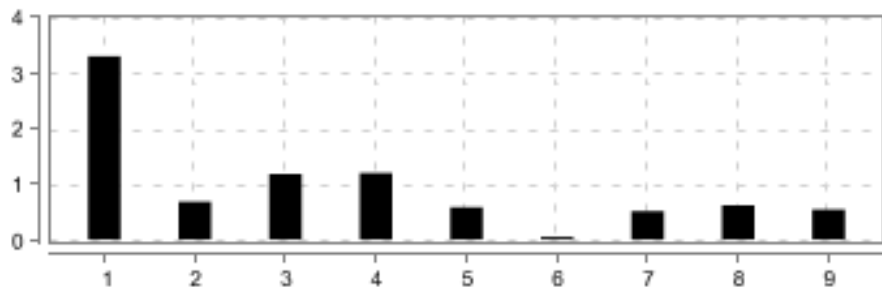

#	Step / Hook Details	Status	Duration
1	Given Navigate to Campus	PASSED	3.538 s
2	When Enter username and password and click Login button	PASSED	0.711 s
3	Then User should login successfully	PASSED	1.246 s
4	Given Click on the element in left nav	PASSED	1.196 s
	<div>setupOne</div> <div>parameters</div> <div>discounts</div>		
5	When Click on the element in the Dialog Content	PASSED	0.585 s
	<div>addButton</div>		
6	Then User sending the keys in Dialog Content	PASSED	0.721 s
	<div>description</div> <div>integrationCode</div> <div>priority</div>		
	<div>xtestDiscount</div> <div>x1397</div> <div>100001</div>		
7	And Click on the element in the Dialog Content	PASSED	0.147 s
	<div>toggleBar</div> <div>toggleBar</div> <div>saveButton</div>		
8	Then Success message should be displayed	PASSED	0.527 s

Edit Discount

PASSED	DURATION - 14.579 s		Steps Total - 11 Pass - 11 Fail - 0 Skip - 0	
/ 8:33:50.239 AM // 8:34:04.818 AM /				
Discount Functionalities				



#	Step / Hook Details	Status	Duration
1	Given Navigate to Campus	PASSED	3.921 s
2	When Enter username and password and click Login button	PASSED	0.674 s
3	Then User should login successfully	PASSED	1.211 s
4	Given Click on the element in left nav	PASSED	1.201 s
	<div>setupOne</div> <div>parameters</div> <div>discounts</div>		
5	When User sending the keys in Dialog Content	PASSED	0.589 s
	<div>searchInputDescription</div> <div>xtestDiscount</div>		
6	And Click on the element in the Dialog Content	PASSED	0.055 s
	<div>searchButton</div>		
7	Then Wait until results are ready	PASSED	0.518 s
8	And Click on the element in the Dialog Content	PASSED	0.075 s
	<div>gradeLevelEdit</div>		
9	And User sending the keys in Dialog Content	PASSED	0.080 s
	<div>integrationCode</div> <div>xx1397xx</div>		
10	And Click on the element in the Dialog Content	PASSED	0.050 s
	<div>saveButton</div>		
11	Then Success message should be displayed	PASSED	0.534 s

Delete Discount

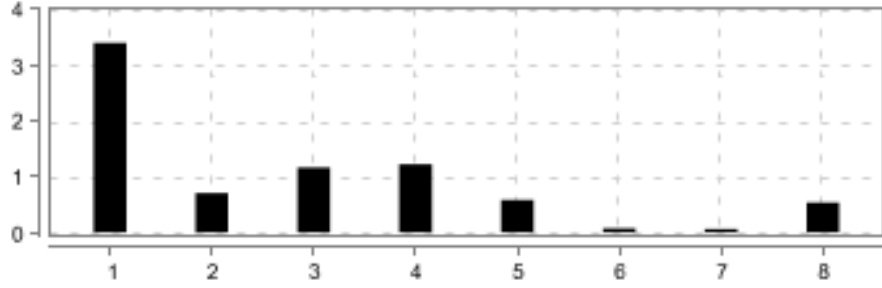

<div>PASSED</div>	<div>DURATION - 14.314 s</div>	<div></div>	<div>Steps</div> <div>Total - 9</div> <div>Pass - 9</div> <div>Fail - 0</div> <div>Skip - 0</div>	<div></div>
<div>/ 8:34:04.822 AM // 8:34:19.136 AM /</div>				
<div>Discount Functionalities</div>				

#	Step / Hook Details	Status	Duration
1	Given Navigate to Campus	PASSED	3.297 s
2	When Enter username and password and click Login button	PASSED	0.679 s
3	Then User should login successfully	PASSED	1.179 s
4	Given Click on the element in left nav setupOne parameters discounts	PASSED	1.198 s
5	When User sending the keys in Dialog Content searchInputDescription xtestDiscount	PASSED	0.583 s
6	And Click on the element in the Dialog Content searchButton	PASSED	0.050 s
7	Then Wait until results are ready	PASSED	0.513 s
8	And Click on the element in the Dialog Content deleteButton deleteDialogBtn	PASSED	0.618 s
9	Then Success message should be displayed	PASSED	0.537 s

Nationalities Functionality

<div>PASSED</div>	<div>DURATION - 43.221 s</div>	<div>Scenarios</div> <div>Total - 3</div> <div>Pass - 3</div> <div>Fail - 0</div> <div>Skip - 0</div>	<div></div>	<div>Steps</div> <div>Total - 28</div> <div>Pass - 28</div> <div>Fail - 0</div> <div>Skip - 0</div>	<div></div>
<div>/ 8:34:19.141 AM // 8:35:02.362 AM /</div>					

Add Nationality

<div>PASSED</div>	<div>DURATION - 13.382 s</div>	<div><p>A bar chart with 8 steps on the x-axis and duration on the y-axis (0 to 4). The bars represent the duration of each step: Step 1 is approximately 3.4s, Step 2 is 0.7s, Step 3 is 1.2s, Step 4 is 1.2s, Step 5 is 0.6s, Step 6 is 0.1s, Step 7 is 0.1s, and Step 8 is 0.5s.</p></div>	<div><div>Steps</div><div>Total - 8</div><div>Pass - 8</div><div>Fail - 0</div><div>Skip - 0</div></div> <div><p>A green donut chart with the number 8 in the center, indicating 8 successful passes.</p></div>
<div>/ 8:34:19.141 AM // 8:34:32.523 AM /</div>			
<div>Nationalities Functionality</div>			

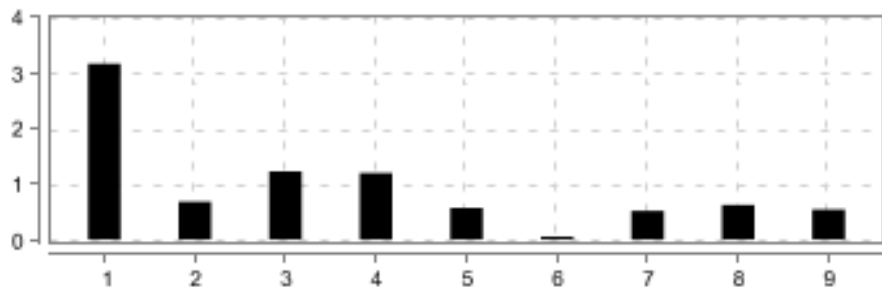

#	Step / Hook Details	Status	Duration
1	Given Navigate to Campus	PASSED	3.393 s
2	When Enter username and password and click Login button	PASSED	0.703 s
3	Then User should login successfully	PASSED	1.159 s
4	Given Click on the element in left nav	PASSED	1.218 s
	<div>setupOne</div> <div>parameters</div> <div>nationalities</div>		
5	When Click on the element in the Dialog Content	PASSED	0.580 s
	<div>addButton</div>		
6	Then User sending the keys in Dialog Content	PASSED	0.071 s
	<div>nameInput</div> <div>xTestmania</div>		
7	And Click on the element in the Dialog Content	PASSED	0.061 s
	<div>saveButton</div>		
8	Then Success message should be displayed	PASSED	0.531 s

Edit Nationalities

PASSED	DURATION - 15.574 s		Steps Total - 11 Pass - 11 Fail - 0 Skip - 0	
/ 8:34:32.527 AM // 8:34:48.101 AM /				
Nationalities Functionality				


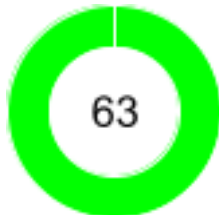
#	Step / Hook Details	Status	Duration
1	Given Navigate to Campus	PASSED	4.340 s
2	When Enter username and password and click Login button	PASSED	0.693 s
3	Then User should login successfully	PASSED	1.794 s
4	Given Click on the element in left nav <div> <div>setupOne</div> <div>parameters</div> <div>nationalities</div> </div>	PASSED	1.199 s
5	When User sending the keys in Dialog Content <div> <div>searchInput</div> <div>xTestmania</div> </div>	PASSED	0.578 s
6	And Click on the element in the Dialog Content <div> <div>searchButton</div> </div>	PASSED	0.051 s
7	Then Wait until results are ready	PASSED	0.510 s
8	When Click on the element in the Dialog Content <div> <div>gradeLevelEdit</div> </div>	PASSED	0.068 s
9	And User sending the keys in Dialog Content <div> <div>nameInput</div> <div>xTestmanix</div> </div>	PASSED	0.080 s
10	And Click on the element in the Dialog Content <div> <div>saveButton</div> </div>	PASSED	0.051 s
11	Then Success message should be displayed	PASSED	0.534 s

Delete Nationalities

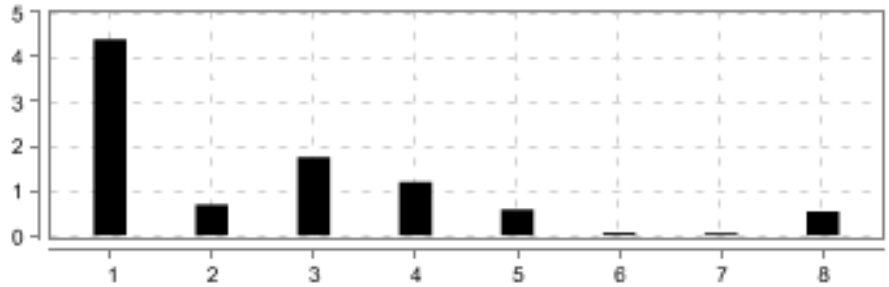

<div>PASSED</div>	<div>DURATION - 14.257 s</div>	<div></div>	<div><div>Steps</div><div>Total - 9</div><div>Pass - 9</div><div>Fail - 0</div><div>Skip - 0</div></div> <div></div>
<div>/ 8:34:48.105 AM // 8:35:02.362 AM /</div>			
<div>Nationalities Functionality</div>			

#	Step / Hook Details	Status	Duration
1	Given Navigate to Campus	PASSED	3.164 s
2	When Enter username and password and click Login button	PASSED	0.680 s
3	Then User should login successfully	PASSED	1.228 s
4	Given Click on the element in left nav <div>setupOne</div> <div>parameters</div> <div>nationalities</div>	PASSED	1.198 s
5	When User sending the keys in Dialog Content <div>searchInput xTestmanix</div>	PASSED	0.568 s
6	And Click on the element in the Dialog Content <div>searchButton</div>	PASSED	0.052 s
7	Then Wait until results are ready	PASSED	0.515 s
8	When Click on the element in the Dialog Content <div>deleteButton</div> <div>deleteDialogBtn</div>	PASSED	0.622 s
9	Then Success message should be displayed	PASSED	0.539 s

Human Resources Functionality

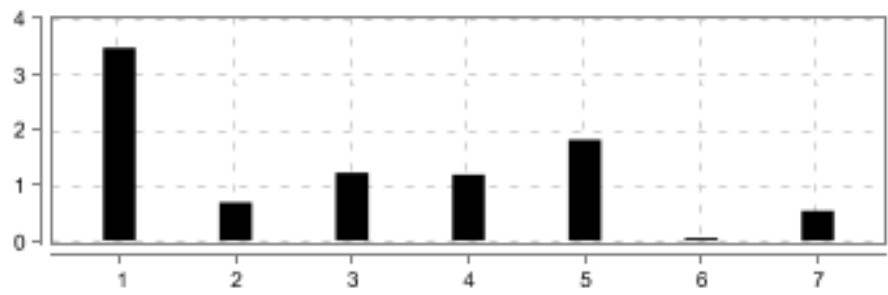

<div>PASSED</div>	<div>DURATION - 3 m 42.895 s</div>	<div>Scenarios</div> <div>Total - 9</div> <div>Pass - 9</div> <div>Fail - 0</div> <div>Skip - 0</div>	<div></div>	<div>Steps</div> <div>Total - 63</div> <div>Pass - 63</div> <div>Fail - 0</div> <div>Skip - 0</div>	<div></div>
<div>/ 8:35:02.367 AM // 8:38:45.262 AM /</div>					

Create Positions Categories

PASSED	DURATION - 14.930 s		Steps Total - 8 Pass - 8 Fail - 0 Skip - 0	
/ 8:35:02.367 AM // 8:35:17.297 AM /				
Human Resources Functionality				

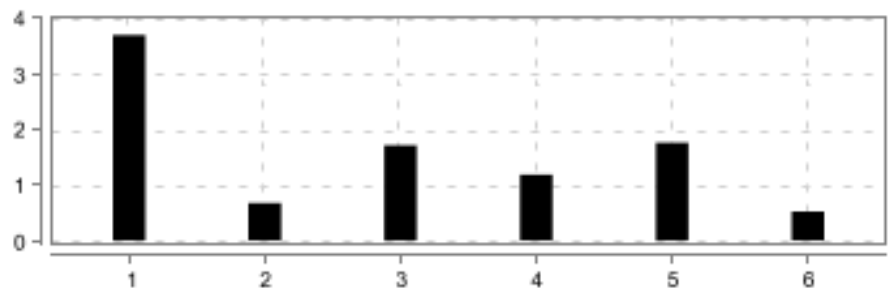

#	Step / Hook Details	Status	Duration
1	Given Navigate to Campus	PASSED	4.393 s
2	When Enter username and password and click Login button	PASSED	0.686 s
3	Then User should login successfully	PASSED	1.755 s
4	And Click on the element in left nav <div> <div>humanResources</div> <div>setupHumanResources</div> <div>positionCategories</div> </div>	PASSED	1.195 s
5	And Click on the element in the Dialog Content <div> <div>addButton</div> </div>	PASSED	0.579 s
6	And User sending the keys in Dialog Content <div> <div>nameInput ktmlyvz</div> </div>	PASSED	0.056 s
7	And Click on the element in the Dialog Content <div> <div>saveButton</div> </div>	PASSED	0.053 s
8	Then Success message should be displayed	PASSED	0.532 s

Edit Positions Categories

<div>PASSED</div>	<div>DURATION - 14.617 s</div>	<div></div>	<div>Steps</div> <div>Total - 7</div> <div>Pass - 7</div> <div>Fail - 0</div> <div>Skip - 0</div>	<div></div>
<div>/ 8:35:17.301 AM // 8:35:31.918 AM /</div>				
<div>Human Resources Functionality</div>				

#	Step / Hook Details	Status	Duration
1	Given Navigate to Campus	PASSED	3.464 s
2	When Enter username and password and click Login button	PASSED	0.689 s
3	Then User should login successfully	PASSED	1.220 s
4	And Click on the element in left nav	PASSED	1.183 s
	humanResources		
	setupHumanResources		
	positionCategories		
5	When User Edit The "ktmlyvz" "ktmlyvz1"	PASSED	1.812 s
6	And Click on the element in the Dialog Content	PASSED	0.050 s
	saveButton		
7	Then Success message should be displayed	PASSED	0.536 s

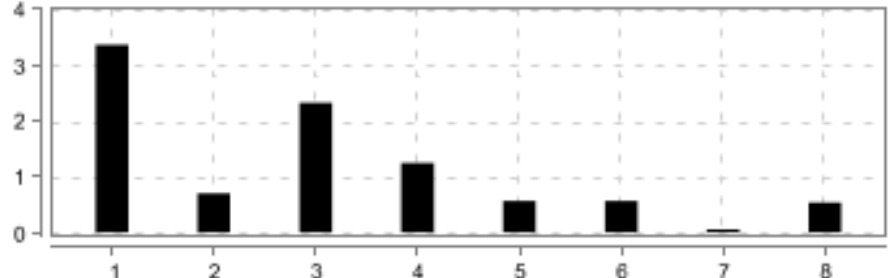

Delete Positions Categories

<div><div>PASSED</div><div>DURATION - 15.197 s</div></div>		<div></div>	<div><div>Steps</div><div>Total - 6</div><div>Pass - 6</div><div>Fail - 0</div><div>Skip - 0</div></div>	<div></div>
/ 8:35:31.921 AM // 8:35:47.118 AM /				
Human Resources Functionality				

#	Step / Hook Details	Status	Duration
1	Given Navigate to Campus	PASSED	3.696 s
2	When Enter username and password and click Login button	PASSED	0.672 s

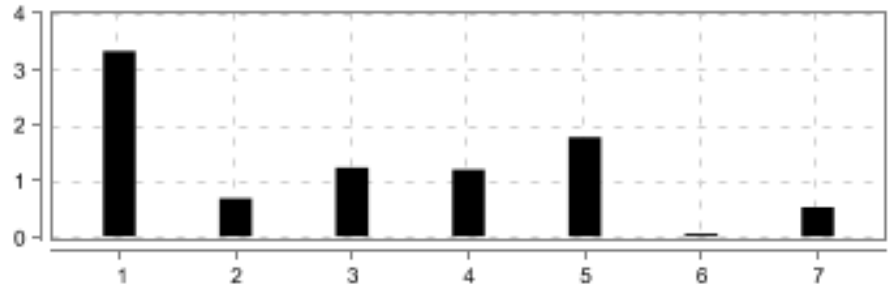

#	Step / Hook Details	Status	Duration
3	Then User should login successfully	PASSED	1.714 s
4	And Click on the element in left nav	PASSED	1.183 s
	humanResources		
	setupHumanResources		
	positionCategories		
5	When User Delete The "ktmlyvz1"	PASSED	1.758 s
6	Then Success message should be displayed	PASSED	0.525 s

Create Attestations

PASSED		DURATION - 14.985 s			<div>Steps</div> <div>Total - 8</div> <div>Pass - 8</div> <div>Fail - 0</div> <div>Skip - 0</div>	
/ 8:35:47.123 AM // 8:36:02.108 AM /						
Human Resources Functionality						

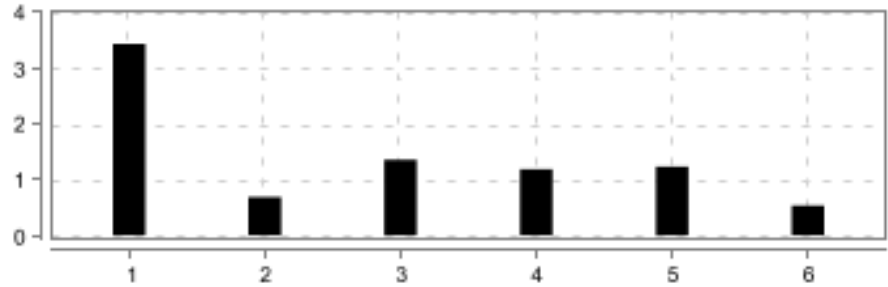

#	Step / Hook Details	Status	Duration
1	Given Navigate to Campus	PASSED	3.361 s
2	When Enter username and password and click Login button	PASSED	0.696 s
3	Then User should login successfully	PASSED	2.325 s
4	And Click on the element in left nav	PASSED	1.244 s
	humanResources		
	setupHumanResources		
	attestations		
5	And Click on the element in the Dialog Content	PASSED	0.566 s
	addButton		
6	And User sending the keys in Dialog Content	PASSED	0.564 s
	nameInput ktmlyvz		
7	And Click on the element in the Dialog Content	PASSED	0.051 s
	saveButton		
8	Then Success message should be displayed	PASSED	0.535 s

Edit Attestations

<div>PASSED</div>	<div>DURATION - 14.444 s</div>	<div></div>	<div>Steps</div> <div>Total - 7</div> <div>Pass - 7</div> <div>Fail - 0</div> <div>Skip - 0</div>	<div></div>
<div>/ 8:36:02.112 AM // 8:36:16.556 AM /</div>				
<div>Human Resources Functionality</div>				



#	Step / Hook Details	Status	Duration
1	Given Navigate to Campus	PASSED	3.321 s
2	When Enter username and password and click Login button	PASSED	0.678 s
3	Then User should login successfully	PASSED	1.231 s
4	And Click on the element in left nav	PASSED	1.198 s
	humanResources		
	setupHumanResources		
	attestations		
5	When User Edit The "ktmlyvz" "ktmlyvz1"	PASSED	1.775 s
6	And Click on the element in the Dialog Content	PASSED	0.048 s
	saveButton		
7	Then Success message should be displayed	PASSED	0.524 s

Delete Attestations

<div>PASSED</div>	<div>DURATION - 14.082 s</div>	<div></div>	<div>Steps</div> <div>Total - 6</div> <div>Pass - 6</div> <div>Fail - 0</div> <div>Skip - 0</div>	<div></div>
<div>/ 8:36:16.559 AM // 8:36:30.641 AM /</div>				
<div>Human Resources Functionality</div>				

#	Step / Hook Details	Status	Duration
1	Given Navigate to Campus	PASSED	3.433 s
2	When Enter username and password and click Login button	PASSED	0.685 s
3	Then User should login successfully	PASSED	1.357 s
4	And Click on the element in left nav	PASSED	1.182 s
	humanResources		
	setupHumanResources		
	attestations		
5	When User Delete The "ktmlyvz1"	PASSED	1.233 s
6	Then Success message should be displayed	PASSED	0.534 s



Create Position

PASSED		DURATION - 16.746 s			Steps Total - 8 Pass - 8 Fail - 0 Skip - 0	
/ 8:37:59.385 AM // 8:38:16.131 AM /						
Human Resources Functionality						

#	Step / Hook Details	Status	Duration
1	Given Navigate to Campus	PASSED	4.555 s
2	When Enter username and password and click Login button	PASSED	0.692 s
3	Then User should login successfully	PASSED	2.800 s
4	And Click on the element in left nav	PASSED	1.211 s
	humanResources		
	setupHumanResources		
	positions		
5	And Click on the element in the Dialog Content	PASSED	0.584 s
	addButton		
6	And User sending the keys in Dialog Content	PASSED	0.639 s
	nameInput		
	shortName		

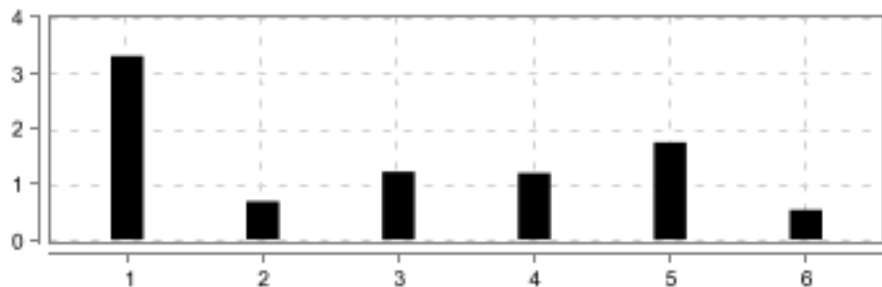

#	Step / Hook Details	Status	Duration
7	And Click on the element in the Dialog Content saveButton	PASSED	0.051 s
8	Then Success message should be displayed	PASSED	0.523 s

Edit Positions

PASSED		DURATION - 14.761 s			<div>Steps</div> <div>Total - 7</div> <div>Pass - 7</div> <div>Fail - 0</div> <div>Skip - 0</div>	
/ 8:38:16.134 AM // 8:38:30.895 AM /						
Human Resources Functionality						



#	Step / Hook Details	Status	Duration
1	Given Navigate to Campus	PASSED	3.628 s
2	When Enter username and password and click Login button	PASSED	0.674 s
3	Then User should login successfully	PASSED	1.744 s
4	And Click on the element in left nav humanResources setupHumanResources positions	PASSED	1.191 s
5	When User Edit The "ktml" "ktml1"	PASSED	1.275 s
6	And Click on the element in the Dialog Content saveButton	PASSED	0.051 s
7	Then Success message should be displayed	PASSED	0.537 s

Delete Positions

<div>PASSED</div>	<div>DURATION - 14.364 s</div>	<div></div>	<div>Steps</div> <div>Total - 6</div> <div>Pass - 6</div> <div>Fail - 0</div> <div>Skip - 0</div>	<div></div>
<div>/ 8:38:30.898 AM // 8:38:45.262 AM /</div>				
<div>Human Resources Functionality</div>				

#	Step / Hook Details	Status	Duration
1	Given Navigate to Campus	PASSED	3.304 s
2	When Enter username and password and click Login button	PASSED	0.688 s
3	Then User should login successfully	PASSED	1.219 s
4	And Click on the element in left nav	PASSED	1.197 s
	humanResources		
	setupHumanResources		
	positions		
5	When User Delete The "ktml1"	PASSED	1.749 s
6	Then Success message should be displayed	PASSED	0.534 s

Document Types Functionality

<div>PASSED</div>	<div>DURATION - 44.361 s</div>	<div>Scenarios</div> <div>Total - 3</div> <div>Pass - 3</div> <div>Fail - 0</div> <div>Skip - 0</div>	<div></div>	<div>Steps</div> <div>Total - 23</div> <div>Pass - 23</div> <div>Fail - 0</div> <div>Skip - 0</div>	<div></div>
<div>/ 8:36:30.646 AM // 8:37:15.007 AM /</div>					

Add Document

PASSED DURATION - 13.956 s / 8:36:30.646 AM // 8:36:44.602 AM / Document Types Functionality		Steps Total - 10 Pass - 10 Fail - 0 Skip - 0	

#	Step / Hook Details	Status	Duration
1	Given Navigate to Campus	PASSED	3.359 s
2	When Enter username and password and click Login button	PASSED	0.672 s
3	Then User should login successfully	PASSED	1.191 s
4	And Click on the element in left nav <div> <div>setupOne</div> <div>parameters</div> <div>documentType</div> </div>	PASSED	1.184 s
5	And Click on the element in the Dialog Content <div> <div>addButton</div> </div>	PASSED	0.595 s
6	And User sending the keys in Form Content <div> <div>nameInput</div> <div>MetCan</div> </div>	PASSED	0.061 s
7	And Click on the element in the Dialog Content <div> <div>stage</div> <div>studentRegistration</div> </div>	PASSED	0.626 s
8	And User press ESC button on keyboard	PASSED	0.005 s
9	And Click on the element in the Dialog Content <div> <div>saveButton</div> </div>	PASSED	0.060 s
10	Then Success message should be displayed	PASSED	0.532 s

[Edit Document](#)

PASSED	DURATION - 13.940 s		Steps Total - 7 Pass - 7 Fail - 0 Skip - 0	
/ 8:36:44.605 AM // 8:36:58.545 AM /				
<i>Document Types Functionality</i>				

#	Step / Hook Details	Status	Duration
1	Given Navigate to Campus	PASSED	3.296 s
2	When Enter username and password and click Login button	PASSED	0.681 s
3	Then User should login successfully	PASSED	1.208 s
4	Given Click on the element in left nav	PASSED	1.205 s
	<div>setupOne</div> <div>parameters</div> <div>documentType</div>		
5	When User Edit The "MetCan" "CanMet"	PASSED	1.305 s
6	And Click on the element in the Dialog Content	PASSED	0.050 s
	<div>saveButton</div>		
7	Then Success message should be displayed	PASSED	0.534 s


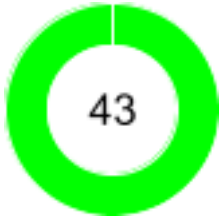
Delete Document

PASSED	DURATION - 16.459 s		Steps Total - 6 Pass - 6 Fail - 0 Skip - 0	
/ 8:36:58.548 AM // 8:37:15.007 AM /				
<i>Document Types Functionality</i>				

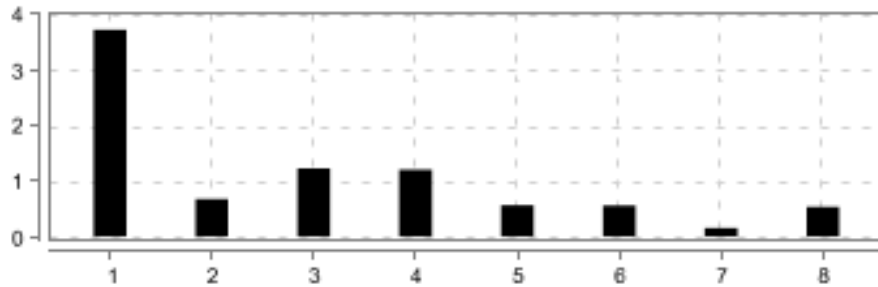

#	Step / Hook Details	Status	Duration
1	Given Navigate to Campus	PASSED	4.650 s
2	When Enter username and password and click Login button	PASSED	0.688 s

#	Step / Hook Details	Status	Duration
3	Then User should login successfully	PASSED	1.743 s
4	Given Click on the element in left nav	PASSED	1.419 s
	<div>setupOne</div> <div>parameters</div> <div>documentType</div>		
5	When User delete item from Dialog	PASSED	1.773 s
	CanMet		
6	Then Success message should be displayed	PASSED	0.534 s

Fields Functionality

PASSED	DURATION - 3 m 6.334 s	Scenarios		Steps	
/ 8:37:15.011 AM // 8:40:21.345 AM /		Total - 6		Total - 43	
		Pass - 6	6	Pass - 43	43
		Fail - 0		Fail - 0	
		Skip - 0		Skip - 0	

Add Field

PASSED	DURATION - 14.317 s		Steps	
/ 8:37:15.011 AM // 8:37:29.328 AM /			Total - 8	
Fields Functionality			Pass - 8	
			Fail - 0	
			Skip - 0	

#	Step / Hook Details	Status	Duration
1	Given Navigate to Campus	PASSED	3.717 s
2	When Enter username and password and click Login button	PASSED	0.672 s
3	Then User should login successfully	PASSED	1.226 s
4	And Click on the element in left nav	PASSED	1.203 s
	<div>setupOne</div>		

#	Step / Hook Details	Status	Duration
	<div>parameters</div> <div>fields</div>		
5	And Click on the element in the Dialog Content	PASSED	0.563 s
	<div>addButtonFields</div>		
6	And User sending the keys in Form Content	PASSED	0.559 s
	<div>nameInput</div> <div>metcan</div>		
7	And Click on the element in the Dialog Content	PASSED	0.155 s
	<div>fieldType</div> <div>integer</div> <div>saveButton</div>		
8	Then Success message should be displayed	PASSED	0.531 s



Edit Field

PASSED	DURATION - 15.964 s	<table border="1"><thead><tr><th>Step</th><th>Duration (s)</th></tr></thead><tbody><tr><td>1</td><td>4.8</td></tr><tr><td>2</td><td>0.7</td></tr><tr><td>3</td><td>1.2</td></tr><tr><td>4</td><td>1.2</td></tr><tr><td>5</td><td>1.8</td></tr><tr><td>6</td><td>0.1</td></tr><tr><td>7</td><td>0.6</td></tr></tbody></table>	Step	Duration (s)	1	4.8	2	0.7	3	1.2	4	1.2	5	1.8	6	0.1	7	0.6	<div>Steps</div> <div>Total - 7</div> <div>Pass - 7</div> <div>Fail - 0</div> <div>Skip - 0</div>	
Step	Duration (s)																			
1	4.8																			
2	0.7																			
3	1.2																			
4	1.2																			
5	1.8																			
6	0.1																			
7	0.6																			
/ 8:37:29.331 AM // 8:37:45.295 AM /																				
Fields Functionality																				

#	Step / Hook Details	Status	Duration
1	Given Navigate to Campus	PASSED	4.800 s
2	When Enter username and password and click Login button	PASSED	0.678 s
3	Then User should login successfully	PASSED	1.237 s
4	And Click on the element in left nav	PASSED	1.199 s
	<div>setupOne</div> <div>parameters</div> <div>fields</div>		
5	When User Edit The "MetCan" "CanMet"	PASSED	1.775 s
6	And Click on the element in the Dialog Content	PASSED	0.048 s

#	Step / Hook Details	Status	Duration
	saveButton		
7	Then Success message should be displayed	PASSED	0.544 s

Delete Field

PASSED		DURATION - 14.084 s			<div>Steps</div> <div>Total - 6</div> <div>Pass - 6</div> <div>Fail - 0</div> <div>Skip - 0</div>	
/ 8:37:45.297 AM // 8:37:59.381 AM /						
Fields Functionality						

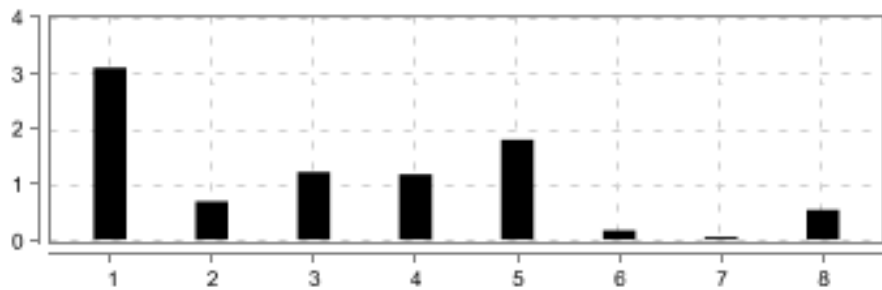

#	Step / Hook Details	Status	Duration
1	Given Navigate to Campus	PASSED	3.493 s
2	When Enter username and password and click Login button	PASSED	0.685 s
3	Then User should login successfully	PASSED	1.275 s
4	And Click on the element in left nav	PASSED	1.201 s
	<div> <div>setupOne</div> <div>parameters</div> <div>fields</div> </div>		
5	When User delete item from Dialog	PASSED	1.247 s
	CanMet		
6	Then Success message should be displayed	PASSED	0.535 s

Add Bank Account

PASSED	DURATION - 20.909 s		Steps Total - 8 Pass - 8 Fail - 0 Skip - 0	
/ 8:39:32.439 AM // 8:39:53.348 AM /				
Fields Functionality				

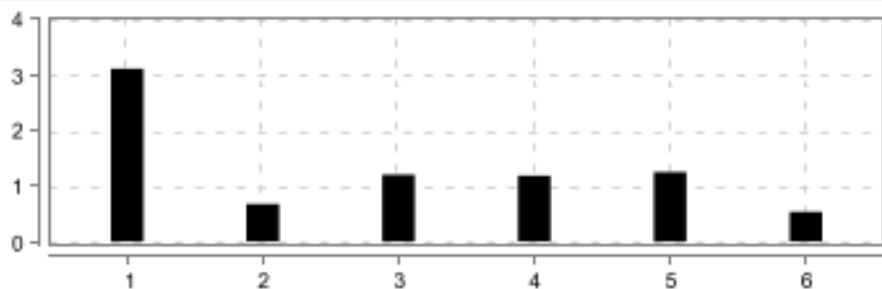
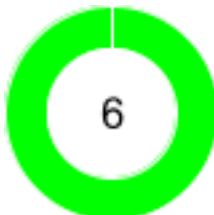
#	Step / Hook Details	Status	Duration
1	Given Navigate to Campus	PASSED	7.105 s
2	When Enter username and password and click Login button	PASSED	0.685 s
3	Then User should login successfully	PASSED	3.792 s
4	And Click on the element in left nav	PASSED	1.202 s
	<div>setupOne</div> <div>parameters</div> <div>bankAccounts</div>		
5	And Click on the element in the Dialog Content	PASSED	0.568 s
	<div>addButton</div>		
6	And User sending the keys in Dialog Content	PASSED	0.691 s
	<div>nameInputmetcan</div> <div>IBANTR123456789</div> <div>iCodeInBankAccount1234</div>		
7	And Click on the element in the Dialog Content	PASSED	0.657 s
	<div>currency</div> <div>TRY</div> <div>saveButton</div>		
8	Then Success message should be displayed	PASSED	0.531 s

Edit Bank Account

PASSED	DURATION - 14.367 s		Steps Total - 8 Pass - 8 Fail - 0 Skip - 0				
/ 8:39:53.351 AM // 8:40:07.718 AM /							
Fields Functionality							



#	Step / Hook Details	Status	Duration
1	Given Navigate to Campus	PASSED	3.092 s
2	When Enter username and password and click Login button	PASSED	0.686 s
3	Then User should login successfully	PASSED	1.213 s
4	And Click on the element in left nav <div>setupOne</div> <div>parameters</div> <div>bankAccounts</div>	PASSED	1.176 s
5	When User Edit The "MetCan" "CanMet"	PASSED	1.794 s
6	And User sending the keys in Dialog Content <div>IBAN</div> TR987654321 <div>iCodeInBankAccount</div> 4321	PASSED	0.166 s
7	And Click on the element in the Dialog Content <div>saveButton</div>	PASSED	0.050 s
8	Then Success message should be displayed	PASSED	0.535 s

Delete Bank Account

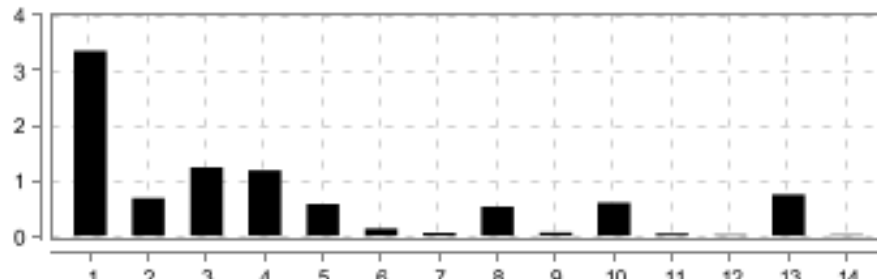

PASSED	DURATION - 13.625 s		Steps Total - 6 Pass - 6 Fail - 0 Skip - 0				
/ 8:40:07.720 AM // 8:40:21.345 AM /							
Fields Functionality							

#	Step / Hook Details	Status	Duration
1	Given Navigate to Campus	PASSED	3.107 s
2	When Enter username and password and click Login button	PASSED	0.677 s
3	Then User should login successfully	PASSED	1.205 s
4	And Click on the element in left nav	PASSED	1.186 s
	setupOne		
	parameters		
	bankAccounts		
5	When User delete item from Dialog	PASSED	1.249 s
	CanMet		
6	Then Success message should be displayed	PASSED	0.536 s

Education Functionality

PASSED	DURATION - 14.905 s	Scenarios		Steps	
/ 8:38:45.267 AM // 8:39:00.172 AM /		Total - 1		Total - 14	
		Pass - 1		Pass - 14	
		Fail - 0		Fail - 0	
		Skip - 0		Skip - 0	


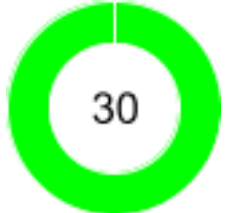
Add,Edit and Delete a SchoolSubject Categories

PASSED	DURATION - 14.905 s		Steps	
/ 8:38:45.267 AM // 8:39:00.172 AM /			Total - 14	
Education Functionality			Pass - 14	
			Fail - 0	
			Skip - 0	

#	Step / Hook Details	Status	Duration
1	Given Navigate to Campus	PASSED	3.351 s
2	When Enter username and password and click Login button	PASSED	0.685 s
3	Then User should login successfully	PASSED	1.243 s

#	Step / Hook Details	Status	Duration
4	And Click on the element in left nav educationSet subjectEduSetup subjectCategories	PASSED	1.189 s
5	And Click on the element in the Dialog Content addButton	PASSED	0.575 s
6	And User sending the keys in Dialog Content nameInput emin12 codeInput i43434	PASSED	0.130 s
7	And Click on the element in the Dialog Content saveButton	PASSED	0.052 s
8	And Success message should be displayed	PASSED	0.530 s
9	And Click on the element in the Dialog Content editButton	PASSED	0.061 s
10	And User sending the keys in Dialog Content nameInput emin123456	PASSED	0.597 s
11	And Click on the element in the Dialog Content saveButton	PASSED	0.044 s
12	And Success message should be displayed	PASSED	0.017 s
13	And User delete item from Dialog emin123456	PASSED	0.750 s
14	And Success message should be displayed	PASSED	0.018 s

School Locations Functionality

PASSED	DURATION - 32.258 s	Scenarios Total - 2 Pass - 2 Fail - 0 Skip - 0		Steps Total - 30 Pass - 30 Fail - 0 Skip - 0	
/ 8:39:00.177 AM // 8:39:32.435 AM /					

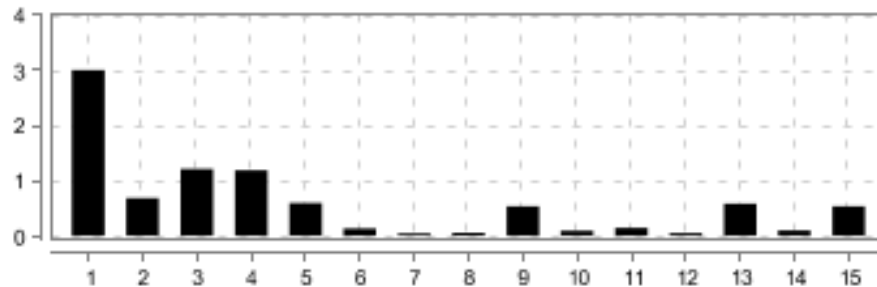
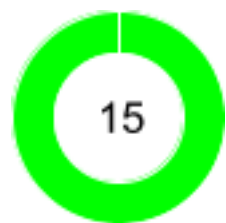
Add,Edit and Delete a School Locations

PASSED	DURATION - 17.636 s		Steps Total - 15 Pass - 15 Fail - 0 Skip - 0	
/ 8:39:00.177 AM // 8:39:17.813 AM /				
School Locations Functionality				

#	Step / Hook Details	Status	Duration
1	Given Navigate to Campus	PASSED	3.676 s
2	When Enter username and password and click Login button	PASSED	0.672 s
3	Then User should login successfully	PASSED	1.346 s
4	And Click on the element in left nav	PASSED	1.197 s
	<div>setupOne</div> <div>schoolSetup</div> <div>locations</div>		
5	And Click on the element in the Dialog Content	PASSED	0.585 s
	<div>addButton</div>		
6	And User sending the keys in Dialog Content	PASSED	0.710 s
	<div>nameInput</div> <div>emin456</div> <div>capacityInput</div> <div>50</div> <div>shortName</div> <div>xLv1</div>		
7	And Click on the element in the Dialog Content	PASSED	0.092 s
	<div>toogleBar</div> <div>saveButton</div>		
8	And Find and Edit on the "emin456" element in the GradeLevel Content	PASSED	0.633 s
9	And User sending the keys in Dialog Content	PASSED	0.147 s
	<div>shortName</div> <div>emin2</div> <div>capacityInput</div> <div>30</div>		
10	And Click on the element in the Dialog Content	PASSED	0.610 s
	<div>classroomComboBox</div> <div>laboratoryComboBox</div>		

#	Step / Hook Details	Status	Duration
11	And Click on the element in the Dialog Content saveButton	PASSED	0.049 s
12	Then Success message should be displayed	PASSED	1.048 s
13	And Find and Delete on the "emin456" element in the GradeLevel Content	PASSED	0.086 s
14	And Click on the element in the Dialog Content deleteDialogBtn deleteButton	PASSED	0.094 s
15	Then Success message should be displayed	PASSED	1.048 s



Add,Edit and Delete a School Locations

PASSED	DURATION - 14.616 s		Steps Total - 15 Pass - 15 Fail - 0 Skip - 0	
/ 8:39:17.819 AM // 8:39:32.435 AM /				
School Locations Functionality				

#	Step / Hook Details	Status	Duration
1	Given Navigate to Campus	PASSED	3.004 s
2	When Enter username and password and click Login button	PASSED	0.681 s
3	Then User should login successfully	PASSED	1.212 s
4	And Click on the element in left nav setupOne schoolSetup departments	PASSED	1.186 s
5	And Click on the element in the Dialog Content addButton	PASSED	0.593 s
6	And User sending the keys in Dialog Content nameInput emin123 codeInput xLv11	PASSED	0.132 s
7	And Click on the element in the Dialog Content	PASSED	0.044 s

#	Step / Hook Details	Status	Duration
	toggleBar		
8	And Click on the element in the Dialog Content	PASSED	0.055 s
	saveButton		
9	Then Success message should be displayed	PASSED	0.533 s
10	And Find and Edit on the "emin123" element in the GradeLevel Content	PASSED	0.090 s
11	And User sending the keys in Dialog Content	PASSED	0.146 s
	codeInput 12345 nameInput emin456		
12	And Click on the element in the Dialog Content	PASSED	0.046 s
	saveButton		
13	And Find and Delete on the "emin456" element in the GradeLevel Content	PASSED	0.583 s
14	And Click on the element in the Dialog Content	PASSED	0.093 s
	deleteDialogBtn deleteButton		
15	Then Success message should be displayed	PASSED	0.532 s

Login Functionality

PASSED	DURATION - 10.616 s	Scenarios		Steps	
/ 8:40:21.348 AM // 8:40:31.964 AM /		Total - 1		Total - 3	
		Pass - 1		Pass - 3	
		Fail - 0		Fail - 0	
		Skip - 0		Skip - 0	

Login with valid username and password

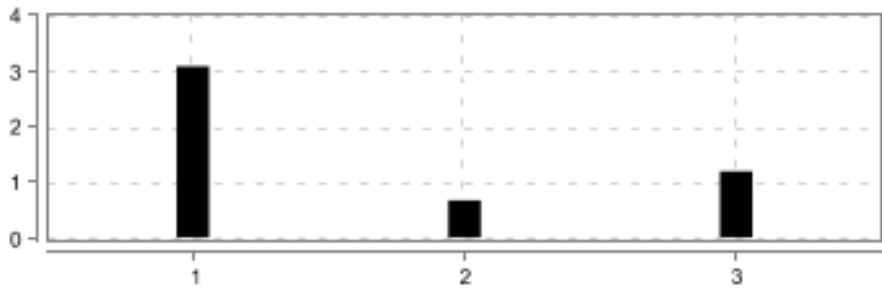
PASSED

DURATION - 10.616 s

/ 8:40:21.348 AM // 8:40:31.964 AM /

Login Functionality

@Regression



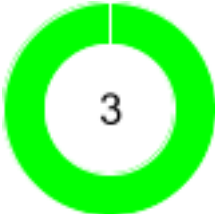
Steps

Total - 3

Pass - 3

Fail - 0

Skip - 0



#	Step / Hook Details	Status	Duration
1	Given Navigate to Campus	PASSED	3.079 s
2	When Enter username and password and click Login button	PASSED	0.666 s
3	Then User should login successfully	PASSED	1.192 s