

SALES

Selecionar tudo

janeiro

fevereiro

março

abril

maio



2021

2022

2023

\$121.3 Mi

Total Sales

\$14.4 Mil

Total Selling

\$5.5 Mil

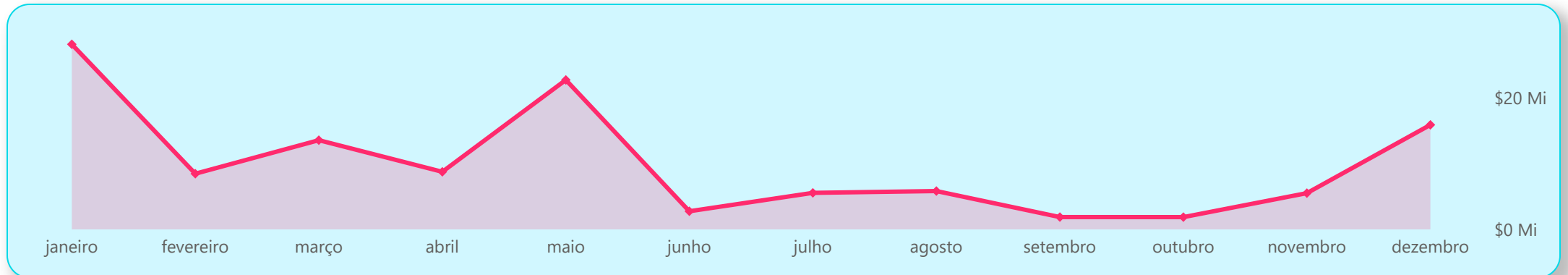
Total Costs

\$1.5 Mi

Inventory Value

34.9 Mil

Total Inventory Units



Segmented Sales

Sales Chart

Sales Funnel

Software	\$34.12 Mi
Hardware	\$20.87 Mi
Smart Ho...	\$17.30 Mi
Robot Kits	\$9.81 Mi
Robots	\$9.07 Mi
Drones	\$8.92 Mi

Products Sales

SW910	\$8.46 Mi
SW909	\$8.01 Mi
HW407	\$4.84 Mi
SW908	\$4.59 Mi
RK607	\$4.52 Mi
SW905	\$4.04 Mi

Institutes Buyers

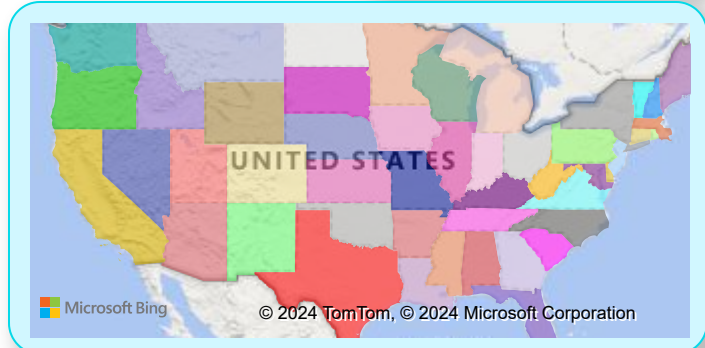
Bar Chart

Pie Chart

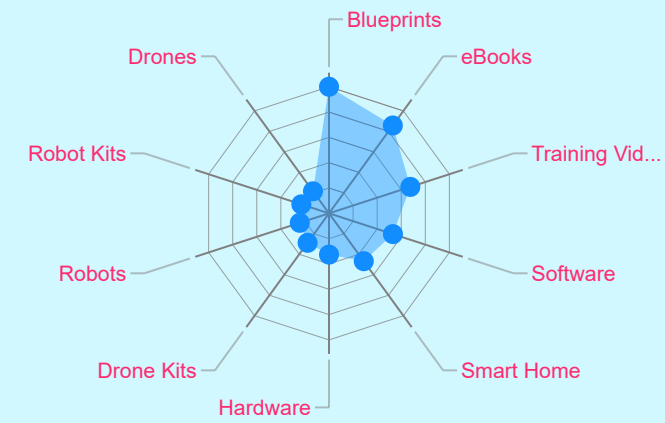
Banks	\$2.90 Mi
Government	\$1.65 Mi
Commercial	\$1.25 Mi
Hospitals	\$0.68 Mi
Colleges	\$0.57 Mi
Personal	\$0.53 Mi

GRAPH


2021 2022 2023



Inventory ● Total Stocking



Total Revenue



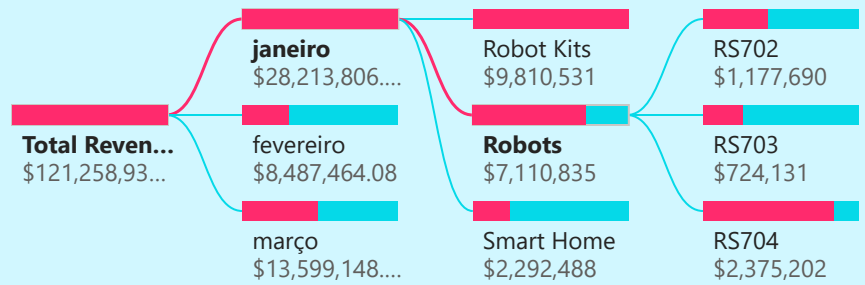
Mês

janeiro

Prod_...

Robots

Prod_ID



Montlhy Revenue

● Aumentar ● Diminuir ● Total

