



INSURANCE CLAIMS EXPLORER

\$596K

Total Premium

111.68M

Variance

\$112.27M

Total claims

\$16.62K

Average of CLAIM_AMOUNT

CLAIM_STATUS

- ☐ A
- ☐ D

Key influencers

Top segments




When is CLAIM_AMOUNT more likely to be

Low


?

We found 4 segments and ranked them by Average of CLAIM_AMOUNT and p...




Segment 1


Average of CLAI...
Population count



Segment 2

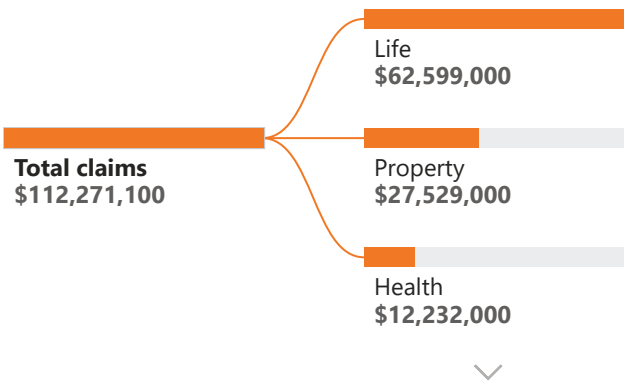


Segment 3



Segment 4

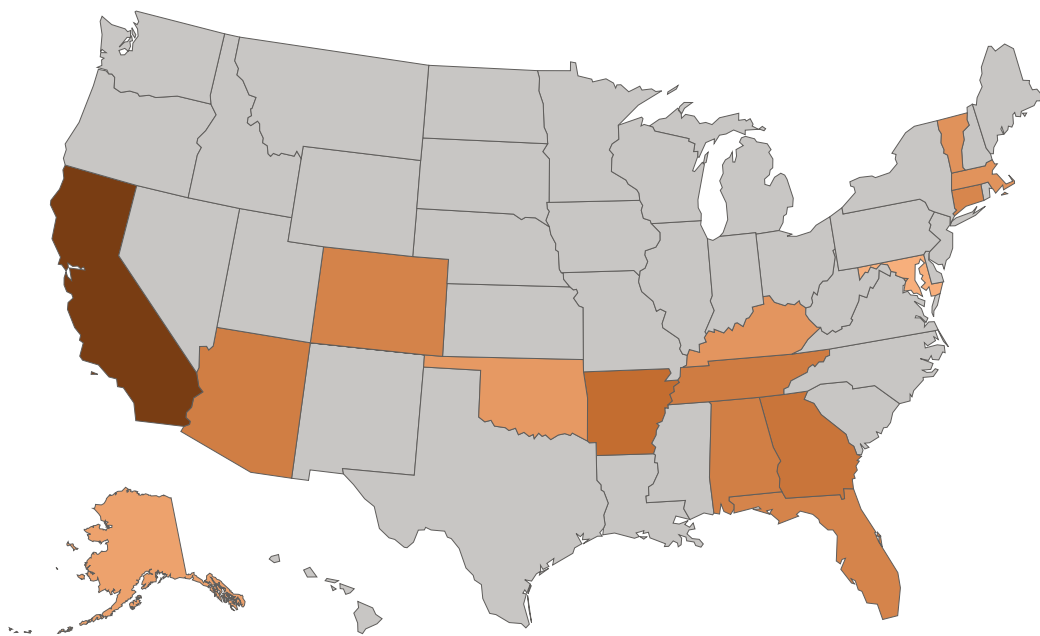
INSURANCE_TYPE



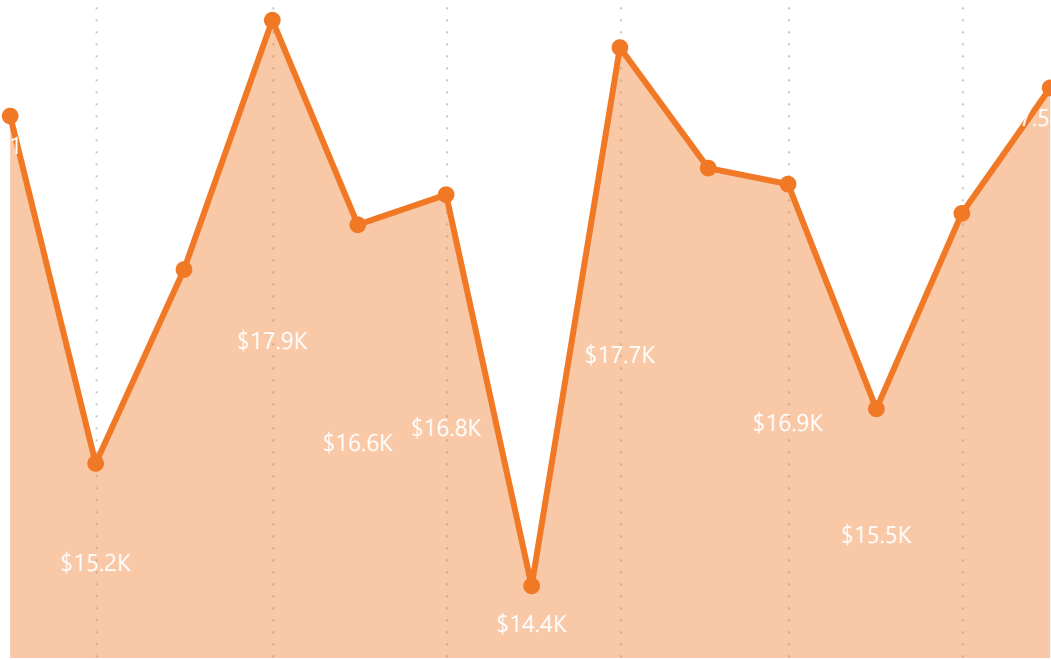
RISK_SEGMENTATION

- ☐ H
- ☐ L
- ☐ M

Total claims by STATE



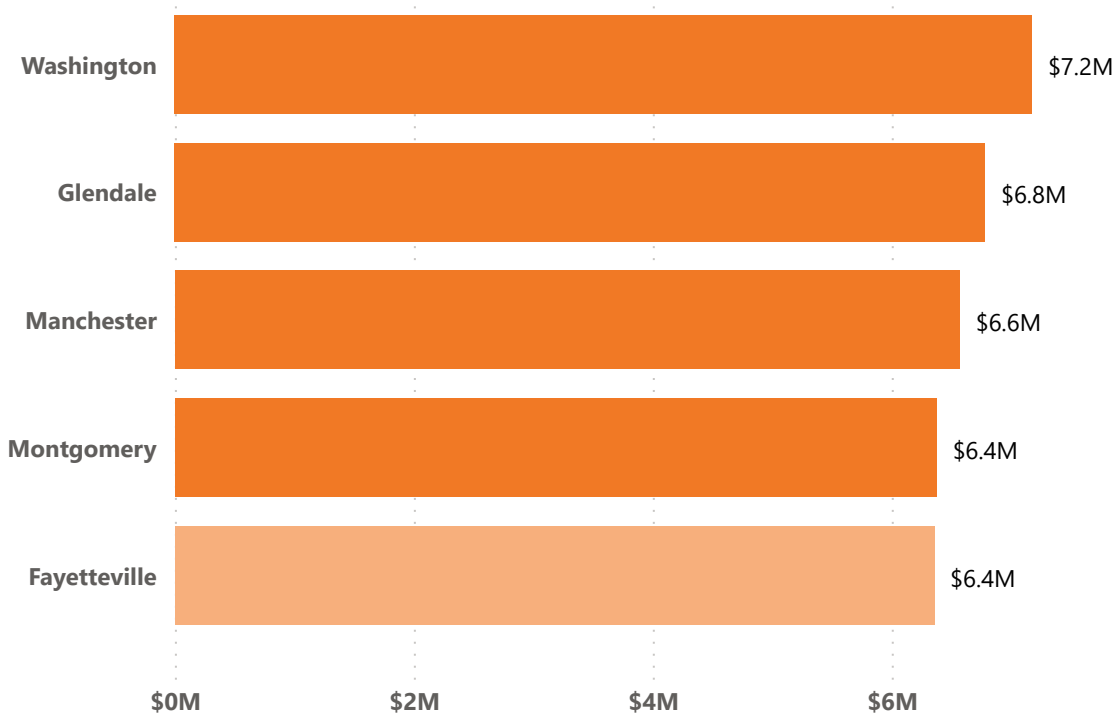
Claim amount by year,month,quarter



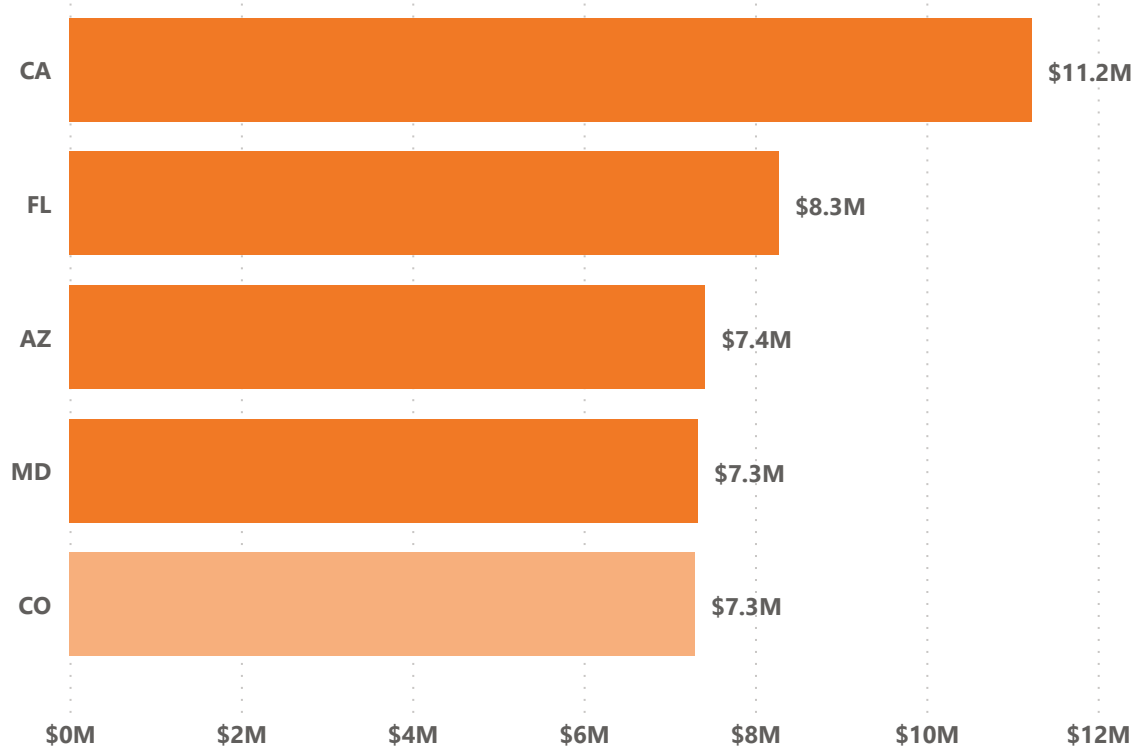
INSURANCE_TYPE

- ☐ Health
- ☐ Life
- ☐ Mobile
- ☐ Motor
- ☐ Property
- ☐ Travel

Total claims by INCIDENT_CITY



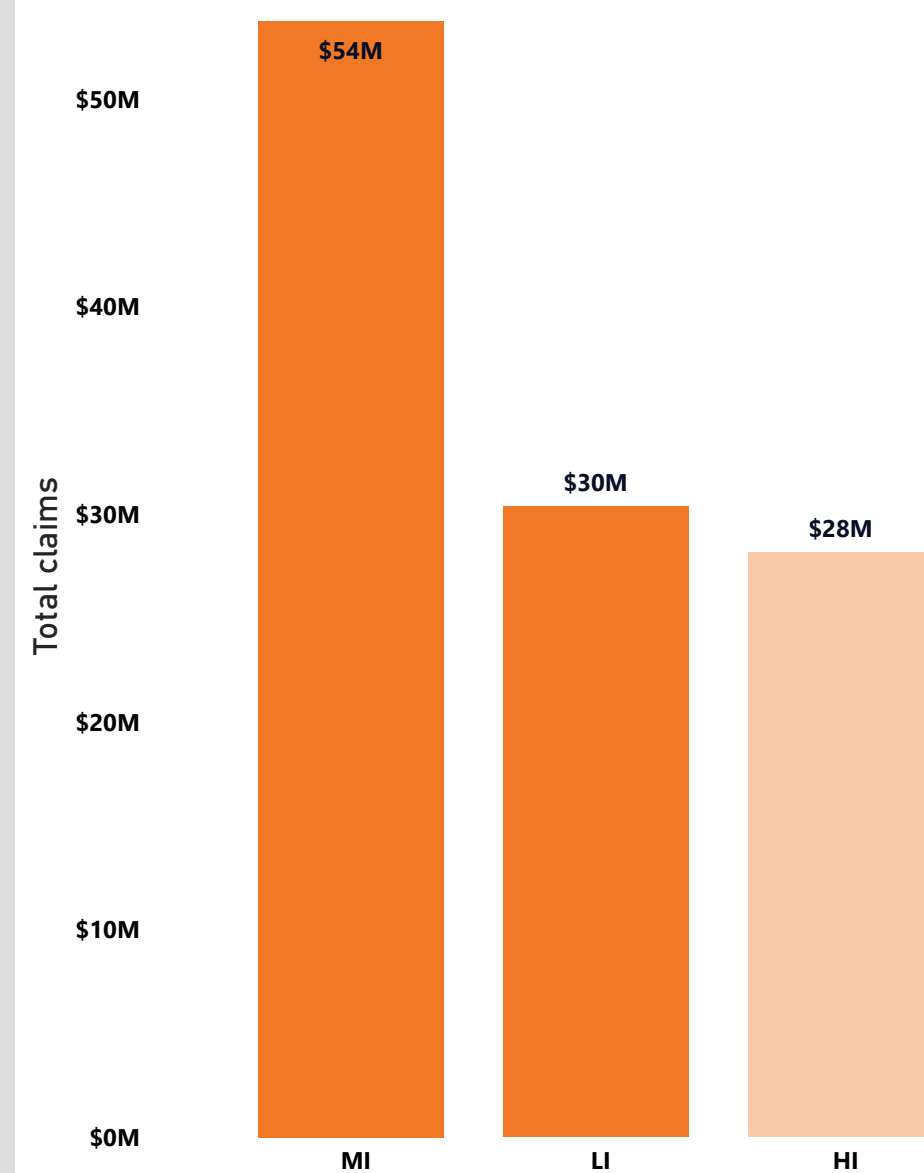
Total claims by INCIDENT_STATE



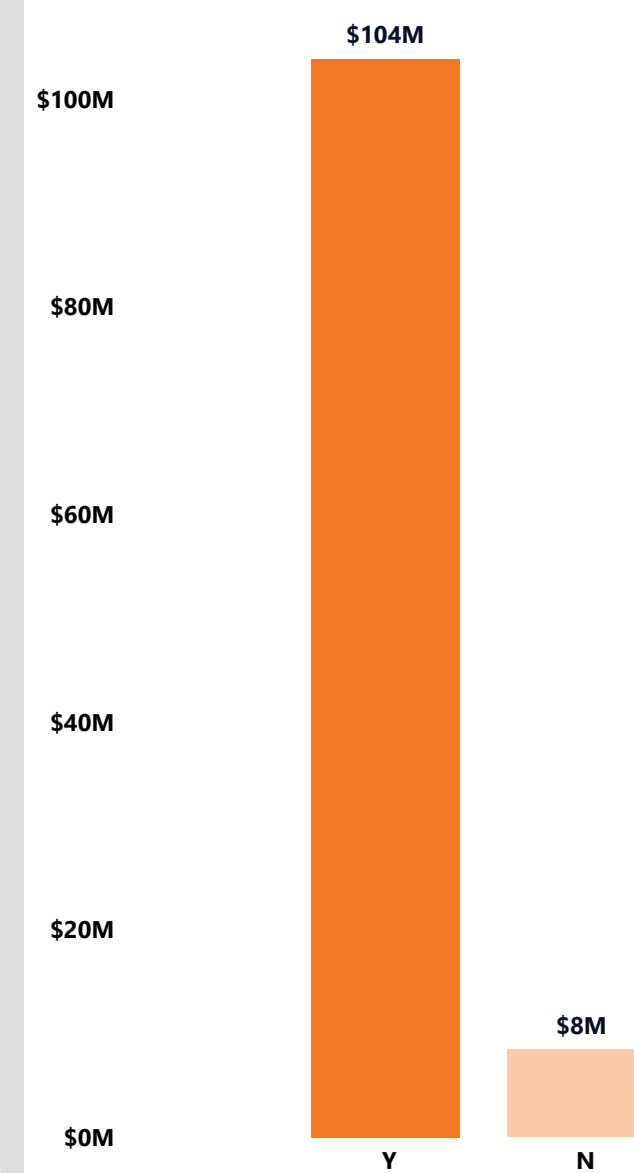


Claims by demographics

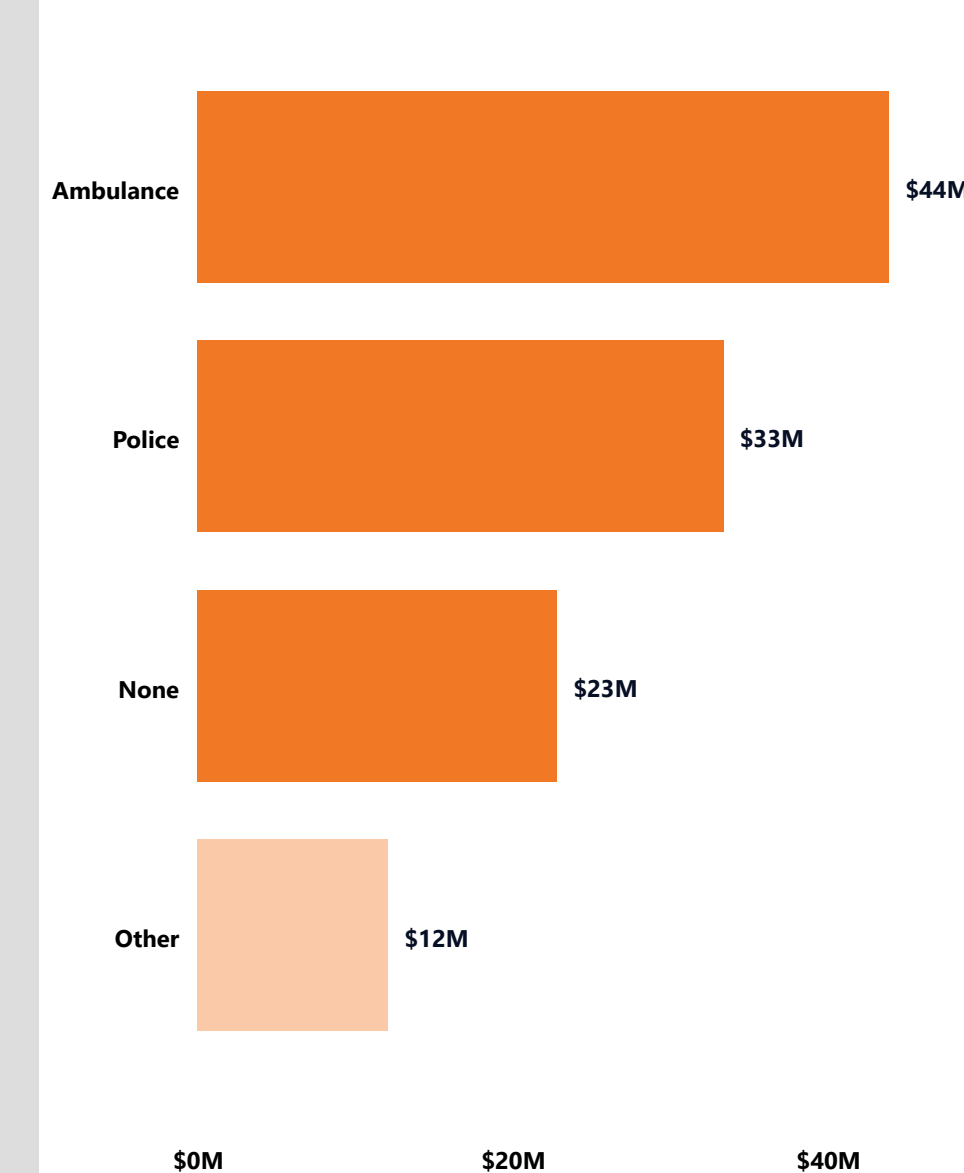
Total claims by SOCIAL_CLASS



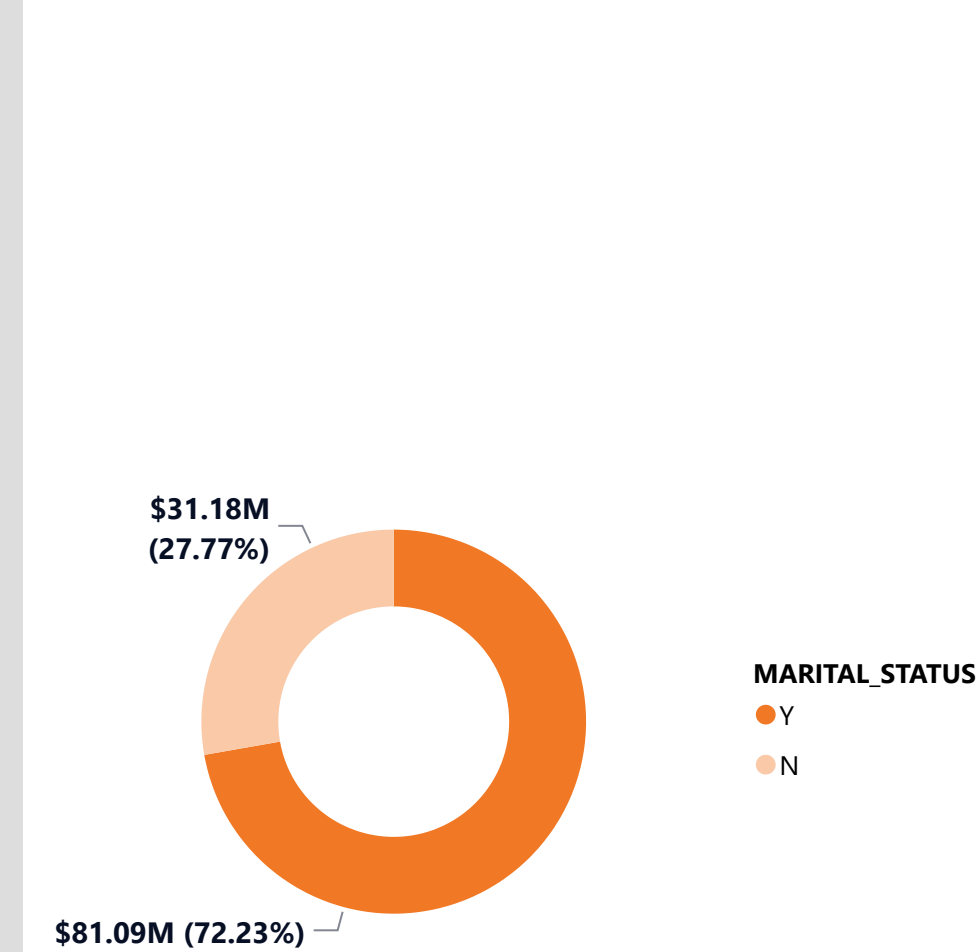
Total claims by EMPLOYMENT_STATUS



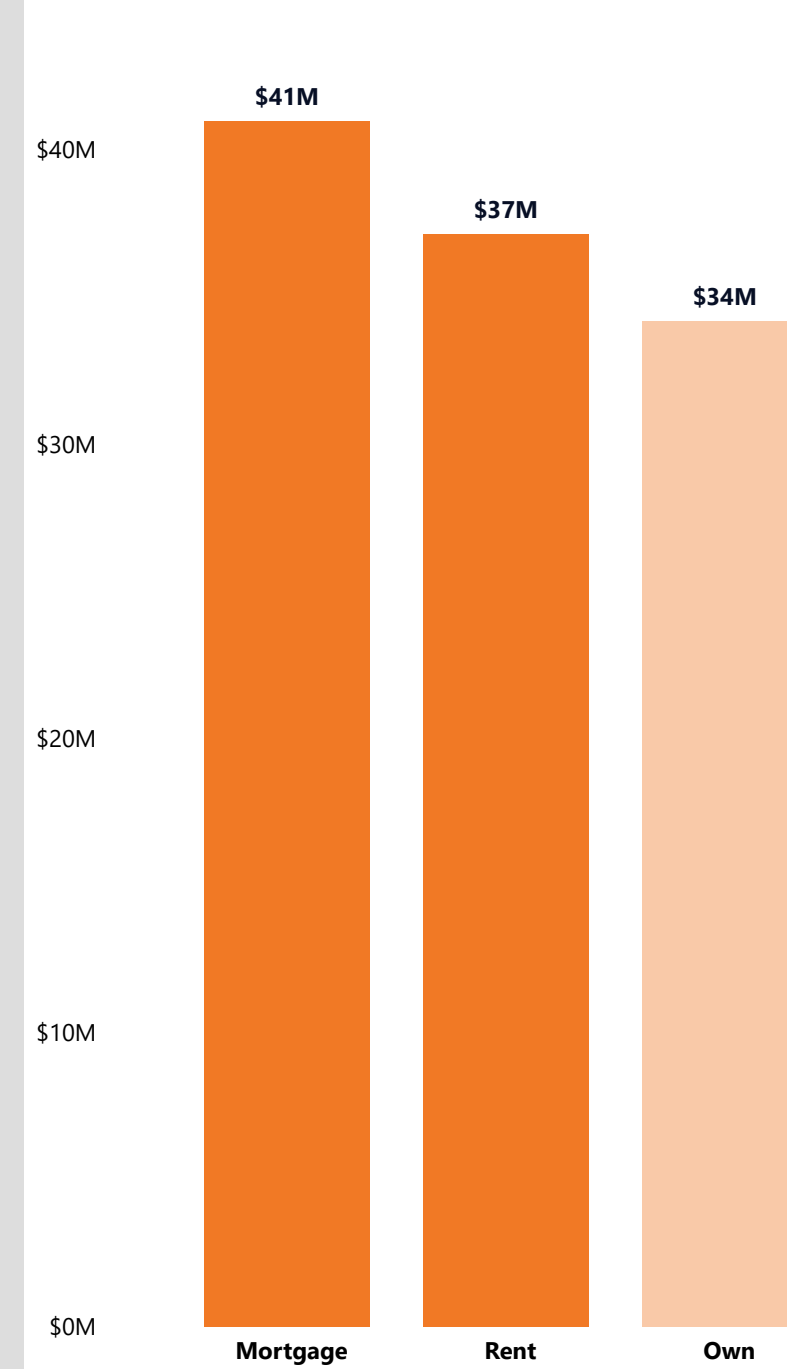
Total claims by AUTHORITY_CONTACTED



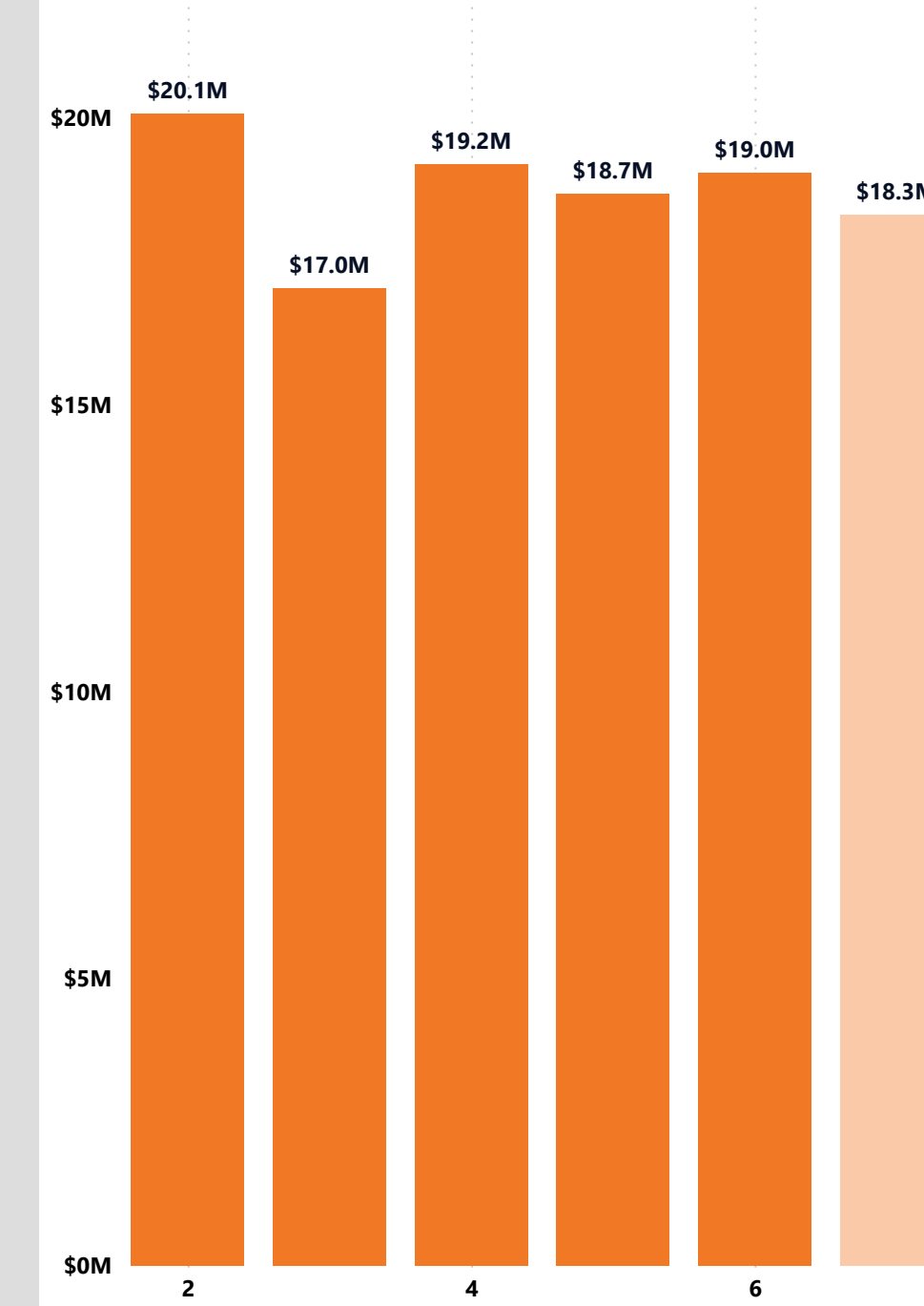
Total claims by MARITAL_STATUS



Total claims by HOUSE_TYPE



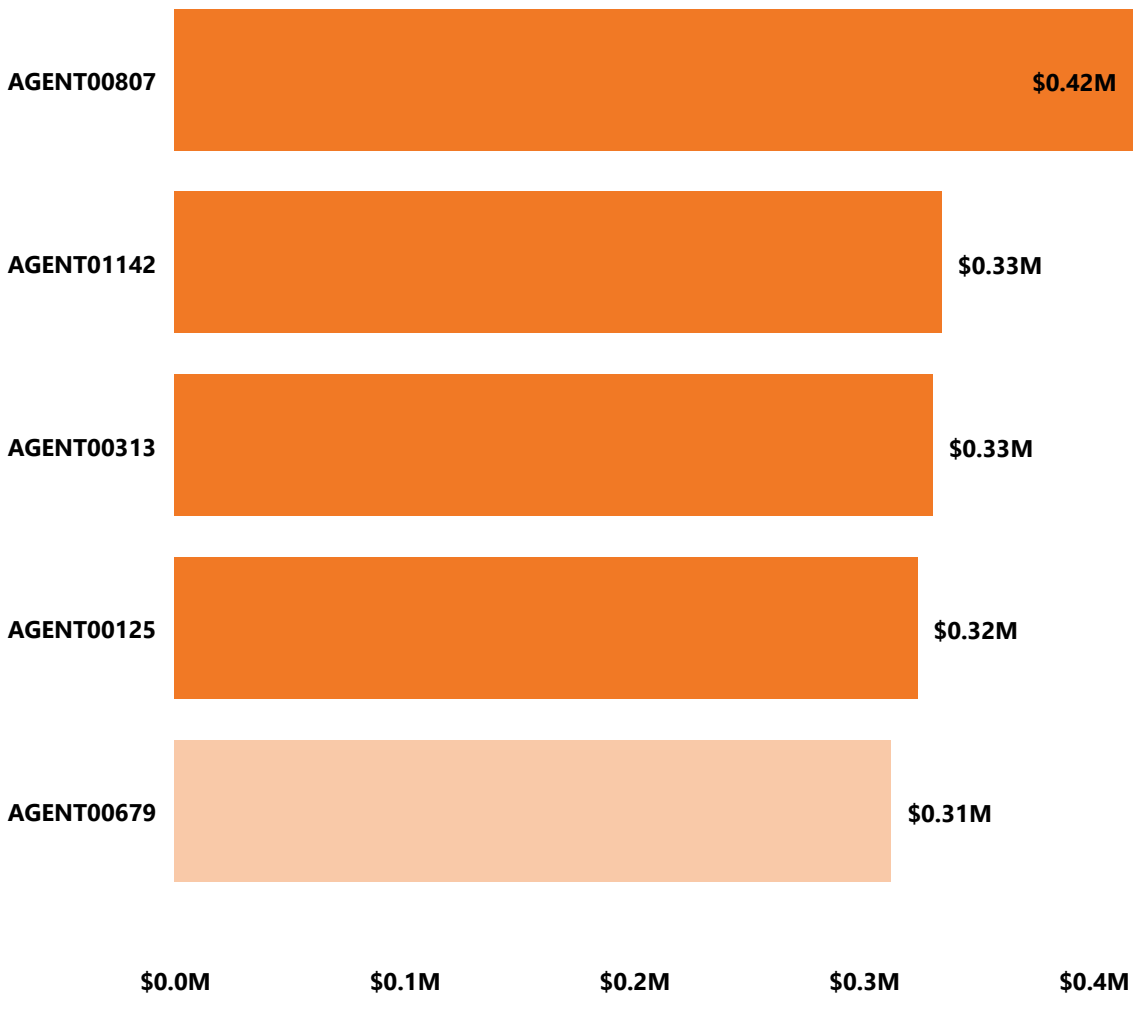
Total claims by NO_OF_FAMILY_MEMBERS



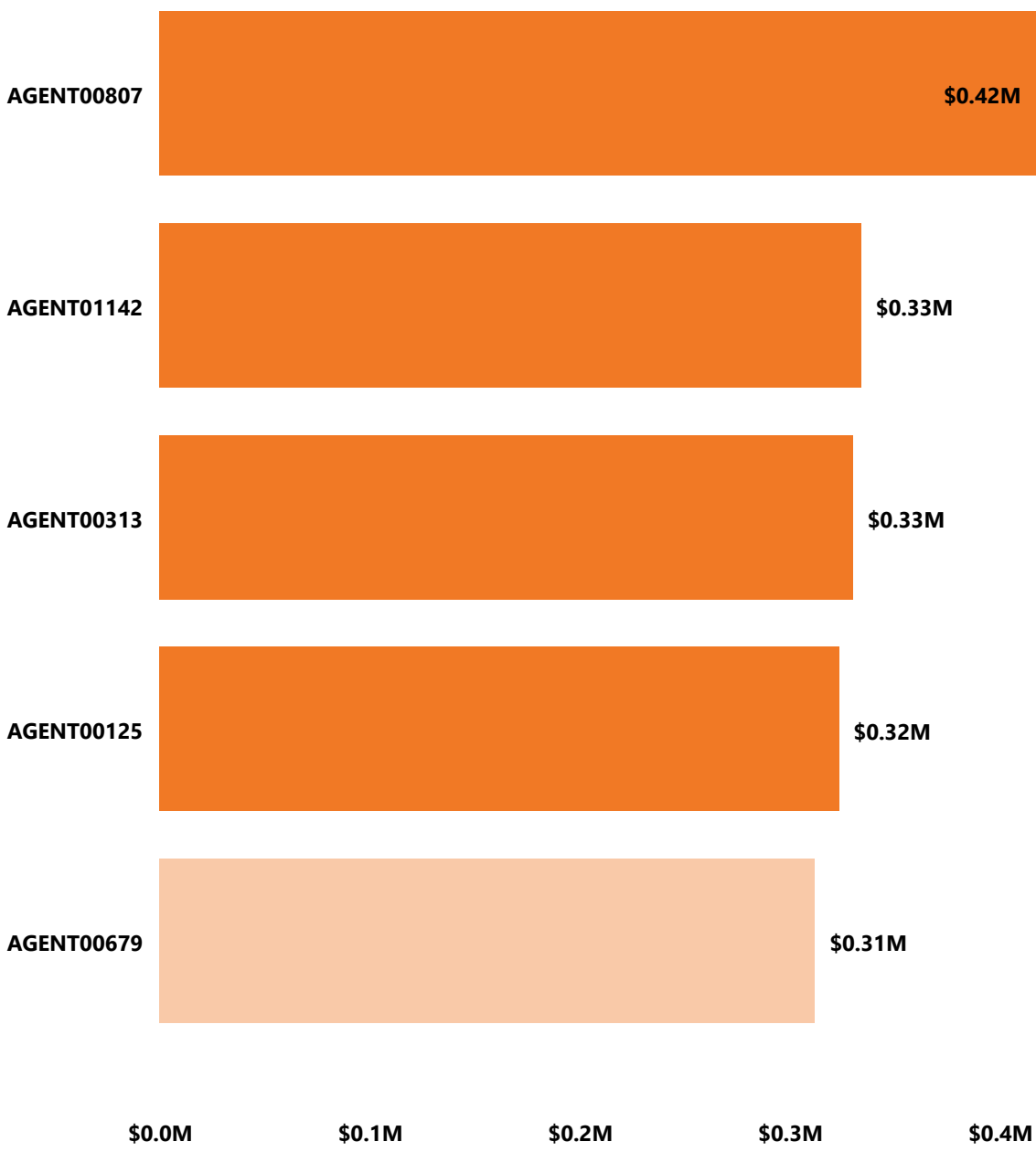


Claims by Agents

Top 5 Agents by total claims



Bottom 5 Agents by total claims



| AGENT_ID | CUSTOMER_NAME | Total claims | CLAIM_STATUS | INSURANCE_TYPE | INCIDENT_SEVERITY |
|------------|----------------------|--------------|--------------|----------------|-------------------|
| AGENT00482 | Yvette Zimmerman | \$77,000 | A | Life | Minor Loss |
| AGENT00125 | Virginia Woodward | \$73,000 | A | Life | Major Loss |
| AGENT00250 | Thaddeus Mishar | \$81,000 | A | Life | Minor Loss |
| AGENT00576 | Tanika Yeiser | \$81,000 | D | Life | Minor Loss |
| AGENT00986 | Stefan Williamson | \$91,000 | D | Life | Minor Loss |
| AGENT00313 | Shirley Cobb | \$74,000 | A | Life | Minor Loss |
| AGENT01142 | Shannon Alexandra | \$80,000 | A | Life | Total Loss |
| AGENT00807 | Sarah Clermont | \$63,000 | A | Life | Total Loss |
| AGENT01162 | Rose Hane | \$73,000 | A | Life | Total Loss |
| AGENT00313 | Richard Poitier | \$73,000 | A | Life | Major Loss |
| AGENT00308 | Richard Capps | \$82,000 | A | Life | Major Loss |
| AGENT00260 | Rebecca Washburn | \$90,000 | A | Life | Minor Loss |
| AGENT01175 | Ralph Hughes | \$86,000 | A | Life | Major Loss |
| AGENT00319 | Rachel Rogers | \$60,000 | A | Life | Total Loss |
| AGENT00254 | Paula Noel | \$67,000 | A | Life | Total Loss |
| AGENT00679 | Paige Greenlaw | \$98,000 | A | Life | Total Loss |
| AGENT00944 | Norma Forsman | \$96,000 | A | Life | Major Loss |
| AGENT00125 | Nicholas Saylor | \$84,000 | A | Life | Major Loss |
| AGENT00986 | Misty Reynolds | \$81,000 | A | Life | Major Loss |
| AGENT00388 | Michael Lund | \$99,000 | A | Life | Minor Loss |
| AGENT00986 | Mary Rossi | \$56,000 | A | Life | Total Loss |
| AGENT00254 | Mariana Waller | \$95,000 | A | Life | Major Loss |
| AGENT00308 | Marcus Klopfer | \$89,000 | A | Life | Major Loss |
| AGENT01162 | Mackenzie Sparks | \$100,000 | A | Life | Minor Loss |
| AGENT00807 | Lisa Fraser | \$90,000 | A | Life | Total Loss |
| AGENT00679 | Ladonna Gray | \$99,000 | A | Life | Total Loss |
| AGENT00123 | Kyle Mclain | \$65,000 | A | Life | Major Loss |
| AGENT00944 | Kevin Mccall | \$73,000 | A | Life | Minor Loss |
| AGENT00313 | Judith Ray | \$80,000 | A | Life | Major Loss |
| AGENT00123 | Joel Green | \$86,000 | A | Life | Total Loss |
| AGENT01142 | Jody Crawford | \$60,000 | A | Life | Minor Loss |
| AGENT00125 | Jason Hyett | \$72,000 | A | Life | Minor Loss |
| AGENT00260 | Jared Mireles | \$60,000 | A | Life | Major Loss |
| AGENT00576 | Janis Davis | \$79,000 | D | Life | Total Loss |
| AGENT00482 | James Vick | \$53,000 | A | Life | Minor Loss |
| AGENT00986 | Jackie Maness | \$53,000 | A | Life | Major Loss |
| AGENT00319 | Jack Lutman | \$60,000 | A | Life | Major Loss |
| AGENT00125 | Elizabeth Mccafferty | \$64,000 | A | Life | Major Loss |
| AGENT00250 | Elizabeth Matteo | \$89,000 | A | Life | Total Loss |
| AGENT00290 | Elizabeth Bill | \$56,000 | A | Life | Total Loss |
| AGENT00807 | Eduardo Coleman | \$77,000 | A | Life | Total Loss |
| AGENT00290 | Edgar Bowers | \$86,000 | A | Life | Major Loss |
| AGENT00260 | Douglas Guarnera | \$66,000 | A | Life | Major Loss |
| AGENT00482 | Diane Smith | \$75,000 | A | Life | Total Loss |
| AGENT00525 | Daniel Pettiford | \$79,000 | A | Life | Major Loss |
| AGENT00313 | Charles Johnson | \$74,000 | A | Life | Major Loss |
| AGENT00290 | Bryant Willis | \$69,000 | A | Life | Major Loss |
| AGENT01142 | Brett May | \$61,000 | A | Life | Major Loss |
| AGENT01175 | Anthony Meadows | \$87,000 | A | Life | Major Loss |