

DATA JOB ANALYSIS

TOTAL NO OF EMPLOYEE

9355

WORK_YEAR

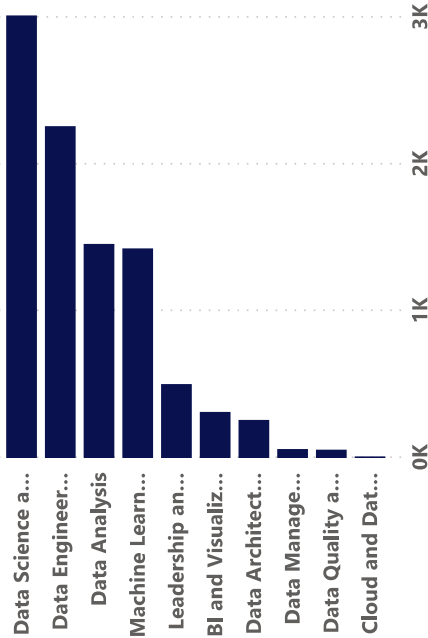
2020

2021

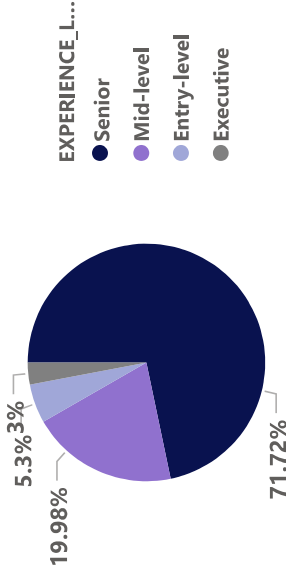
2022

2023

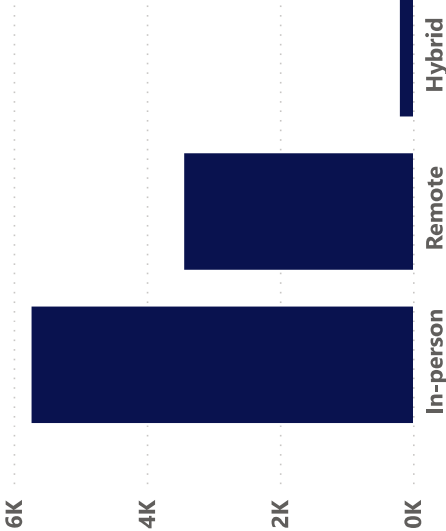
TOTAL NO OF EMPLOYEE BY JOB_CATEGORY



EMPLOYEE BY EXPERIENCE_LEVEL



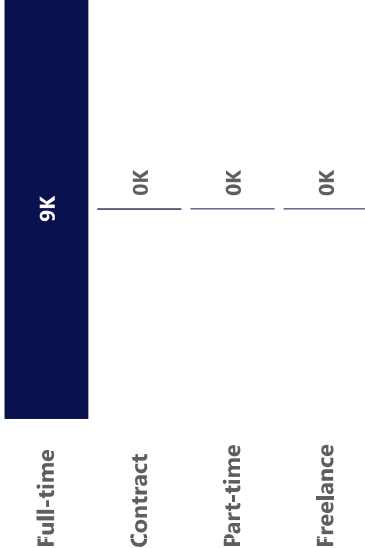
NO OF EMPLOYEE BY WORK_SETTING



NO OF EMPLOYEE BY RESIDENCE AND COMPANY LOCATION



NO OF EMPLOYEE BY EMPLOYMENT_TYPE



JOB_CATEGORY

JOB_CATEGORY	AVERAGE_SALARY
BI and Visualization	\$ 135,092
Cloud and Database	\$ 155,000
Data Analysis	\$ 108,505
Data Architecture and Modeling	\$ 156,002
Data Engineering	\$ 146,197
Data Management and Strategy	\$ 103,139
Data Quality and Operations	\$ 100,879
Data Science and Research	\$ 163,758
Leadership and Management	\$ 145,476
Machine Learning and AI	\$ 178,925