

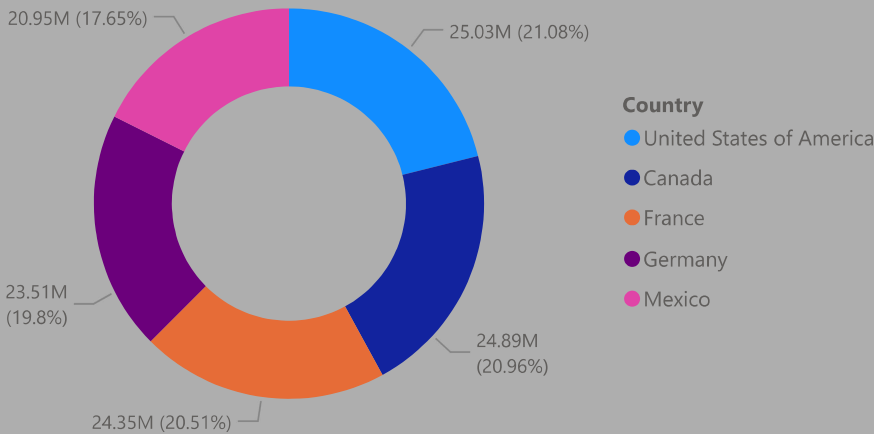
Sales Analysis

United States of America
accounted for 21.08% of
Sum of Sales.

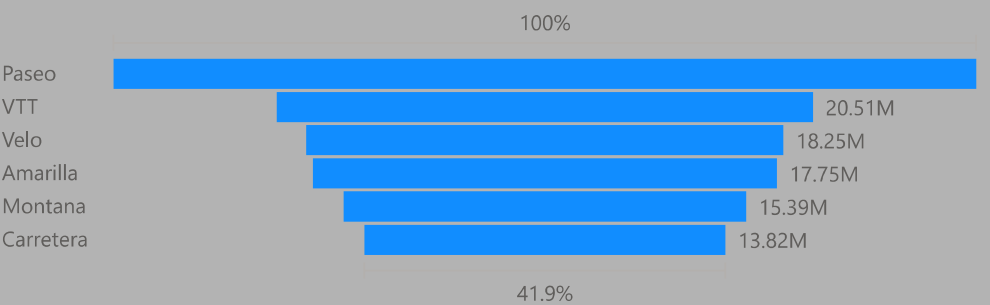
Segment
Channel Partners
Enterprise
Government
Midmarket
Small Business

Sum of Year	Sum of Sales
1409625	118 726 350.26

Sum of Sales by Country



Sum of Sales by Product

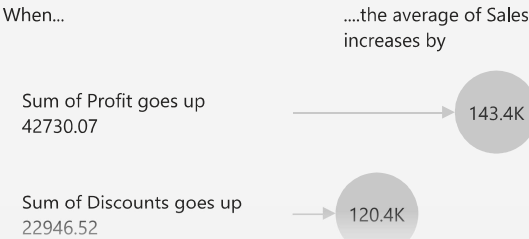


Sum of Sales	Month Name
6 964 775.07	April
5 864 622.42	August
17 367 228.98	December
7 297 531.39	February
6 607 761.68	January
8 102 920.18	July
9 518 893.82	June
5 586 859.87	March
6 210 211.06	May
12 651 417.50	November
21 671 431.02	October
10 882 697.27	September

118 726 350.26

Key influencers Top segments

What influences Sales to Increase ?



118.73M

Sum of Sales