



Année, Trimestre, Mois, Jour

Tout

hotel

Tout

country

Tout

€ 29,13M

Revenue

€ 104,44

Moyenne de adr

367,94K

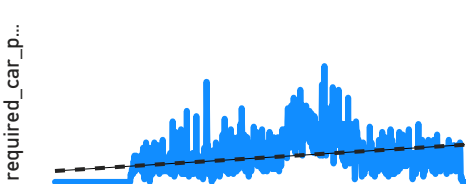
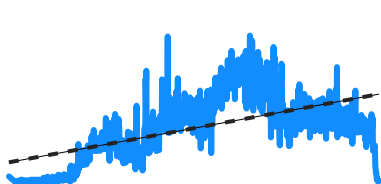
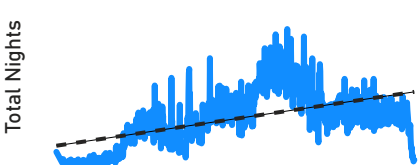
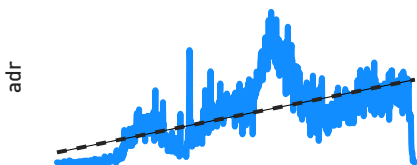
Total Nights

25,80 %

Moyenne de Discount

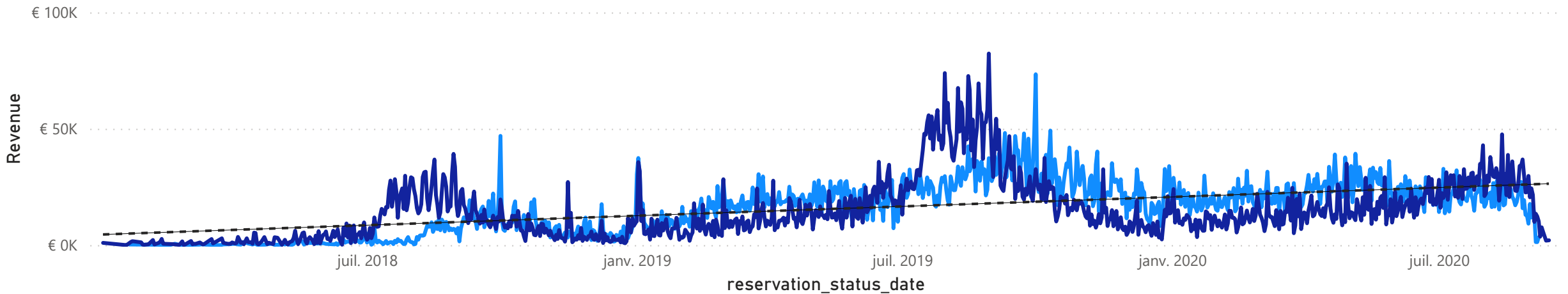
8,69K

Car Spaces

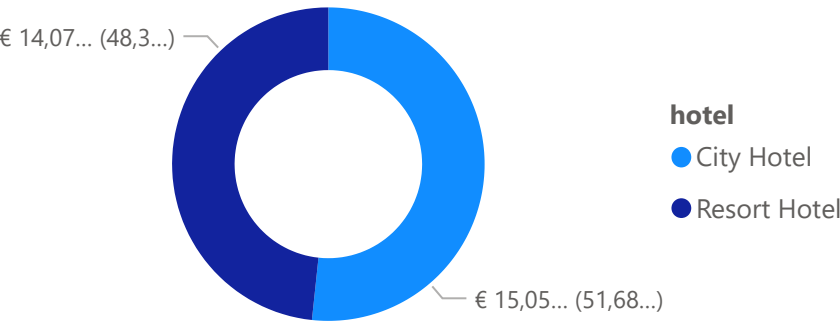


Revenue par reservation\_status\_date et hotel

hotel ● City Hotel ● Resort Hotel



Revenue par hotel



Année	Revenue	required_car_parking_spaces	Parking Perc
2014	€ 2.486,88	0,00	
City Hotel	€ 2.486,88	0,00	
Resort Hotel	€ 0,00	0,00	
2018	€ 3.731.103,07	1.283,00	
City Hotel	€ 1.343.711,71	185,00	
Resort Hotel	€ 2.387.391,36	1.098,00	
Total	€ 29.126.850,46	8.692,00	

# 567,73

Mean of monthly booking changes

# 7,21K

Mean of monthly hotel occupation

# 671,92

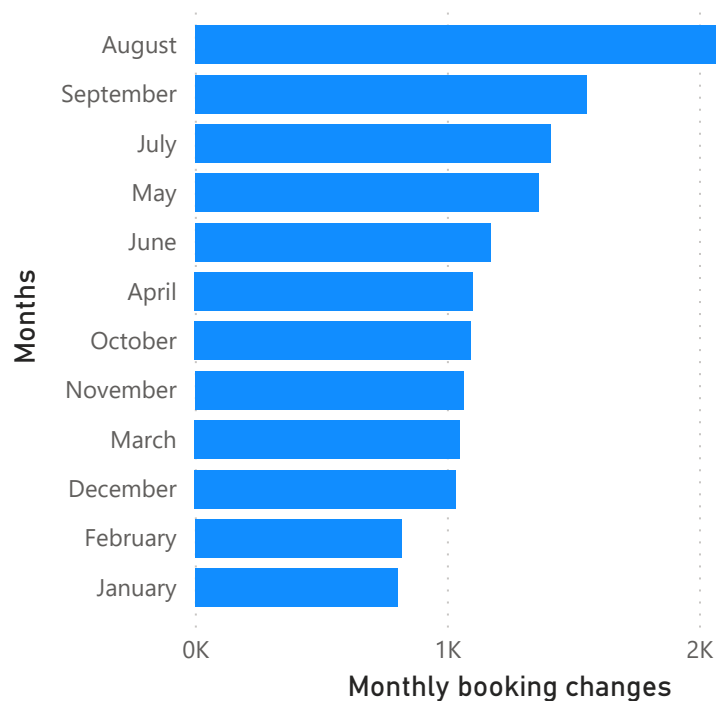
Mean of monthly cancellation

hotel

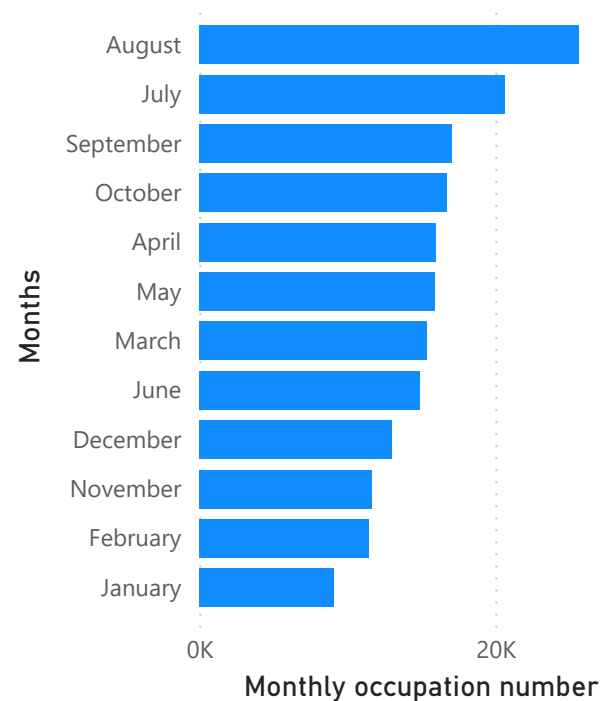
City Hotel

Resort Hotel

## Booking changes per month



## Hotel occupation per month



## Monthly cancellation

