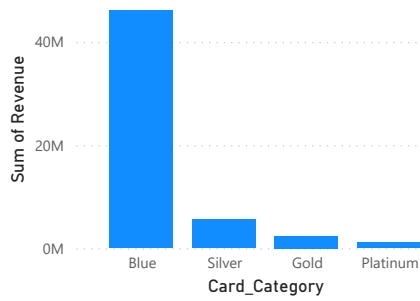


Auto recovery contains some recovered files that haven't been opened.

View recovered files



52	933134	1070439	-12.83%
51	1070439	1026549	4.28%
50	1026549	980152	4.73%
49	980152	1008777	-2.84%
48	1008777	1047120	-3.66%
47	1047120	1078915	-2.95%
46	1078915	1094927	-1.46%
45	1094927	1063063	3.00%
44	1063063	934631	13.74%
43	934631	1080205	-13.48%
42	1080205	982974	9.89%
41	982974	994114	-1.12%
40	994114	994184	-0.01%
39	994184	1117638	-11.05%
38	1117638	1097403	1.84%
37	1097403	1078573	1.75%
36	1078573	1116901	-3.43%
35	1116901	1085576	2.89%
34	1085576	1074741	1.01%
33	1074741	1015951	5.79%
32	1015951	1182652	-14.10%
31	1182652	1040273	13.69%
30	1040273	1041929	-0.16%
29	1041929	1153365	-9.66%
28	1153365	1236295	-6.71%
27	1236295	1103545	12.03%

Auto recovery contains some recovered files that haven't been opened.

View recovered files

Credit Card Transaction Report

Weekly Dates

All

F

M

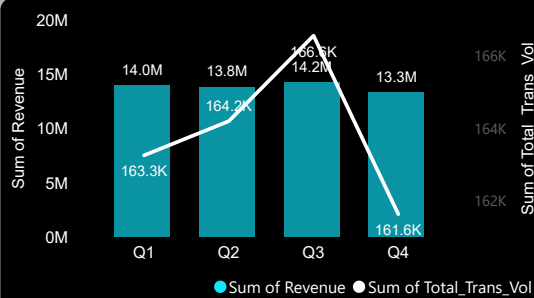
Revenue
55.3M

Transaction Amount
44.5M

Total Interest
7.8M

Transaction Count
656K

Card_Category	Sum of Revenue	Sum of Total_Trans_Amt	Sum of Interest_Earned
Blue	46139398	36957875	6495888
Silver	5586332	4586746	812081
Gold	2454072	2024078	373784
Platinum	1135608	953314	161629
Total	55315410	44522013	7843382

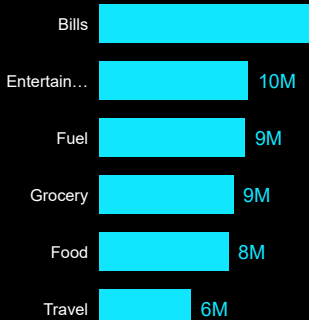


Q4 Q3 Q2 Q1

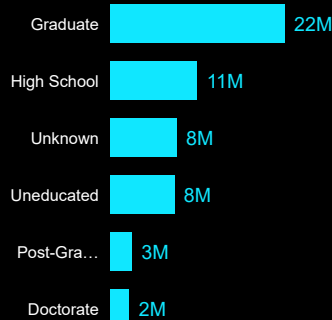
Silver Blue Gold Plati...

Moderate Low High

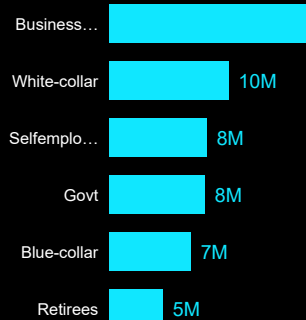
Revenue by Expenditure Type



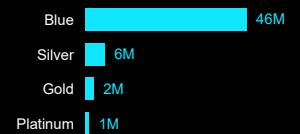
Revenue by Education



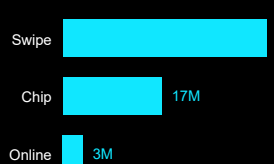
Revenue by Occupation



Revenue by Card Type



Revenue by Card Use



Credit Card Customer Report

Weekly Dates

All

Silver

Blue

Gold

Plati...

Q4

Q3

Q2

Q1

Revenue

55.3M

Income

575.9M

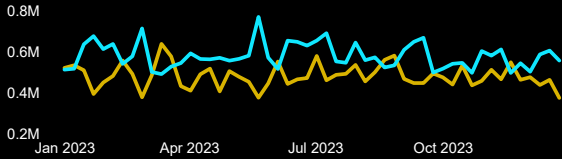
Total Interest

7.8M

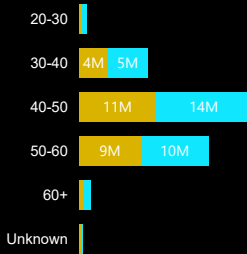
CSS

3.2

Revenue by Week



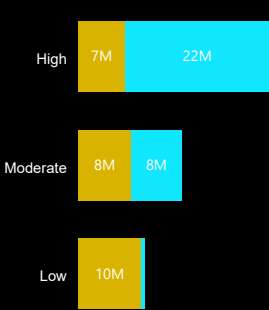
Revenue by Age Group



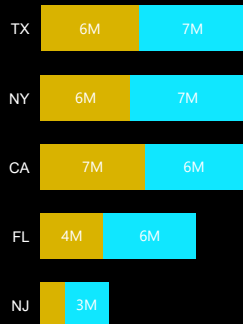
	Sum of Revenue	Sum of Income	Sum of Interest_Earned
20-30	4535184	48675030	630359
30-40	6904279	72262158	952801
40-50	8261758	75313288	1119742
50-60	8111701	88773989	1160016
60+	10114656	103930055	1441074
Unknown	17387832	186959919	2539390
	55315410	575914439	7843382

High

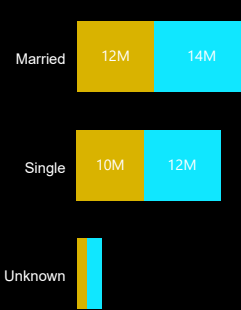
Revenue by Income



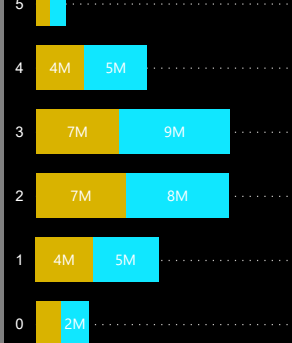
Revenue by Top 5 States



Revenue by Martial Status



Revenue by Dependand Count



Revenue by Education

