



# Executive Dashboard

Select Year

2016 2017 2018

## SUMMARY for 2016

**\$2,709,484.47** **2,663** **635** **625**

Revenue

Total Units

Distinct count of Order Id

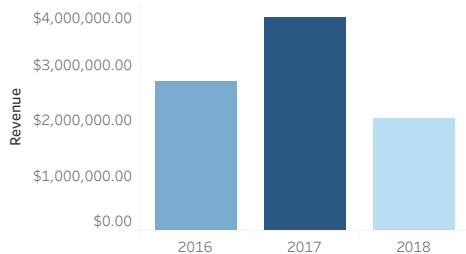
Distinct count of Customers

## Profability at a glance for All Region

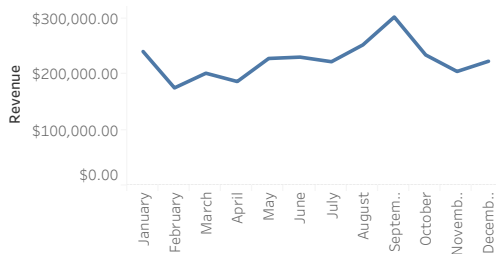
State

All

### Revenue/Year



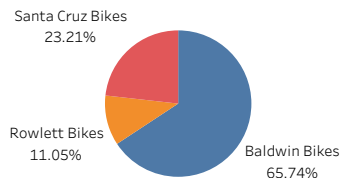
### Revenue/Month



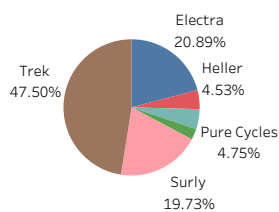
### Revenue By States



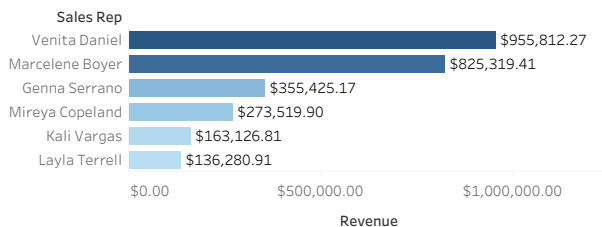
### Revenue/Store



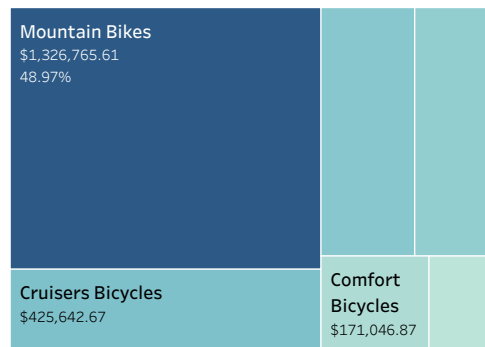
### Revenue/ Brand



### Revenue per Sales Rep



### Revenue By Category



### Top Customers

