



L OVELY
P ROFESSIONAL
U NIVERSITY

CSE326 PROJECT

TOPIC:- RESTAURANT WEBSITE

NAME	REGD. NO.	CLASS ROLL NO.
DAKSH	12221314	RKOC07B38
SAMEER VATS SINGH	12216633	RKOC07B53
SHIVAM KUMAR	12215567	RKOC07B67

SECTION:- KOC07

SUBMITTED TO:- ABHISHEK RAJ

INTRODUCTION

The Restaurant website Lets you build a brand .
It let people find you online.

People look online for contact details such as phone number, address, and opening times. A restaurant website allows you to control the image of your restaurant, and gives customers an idea of what your establishment is like.

The convenience of a website allows customers to book online or easily find your address, which can be the deciding factor of whether a customer chooses to dine at your restaurant.

TAGS USED IN MAKING :-

<h1> HEADING TAG </h1>

<p> PARAGRAPH TAG </p>

<a> ANCHOR TAG

 LINE BREAK

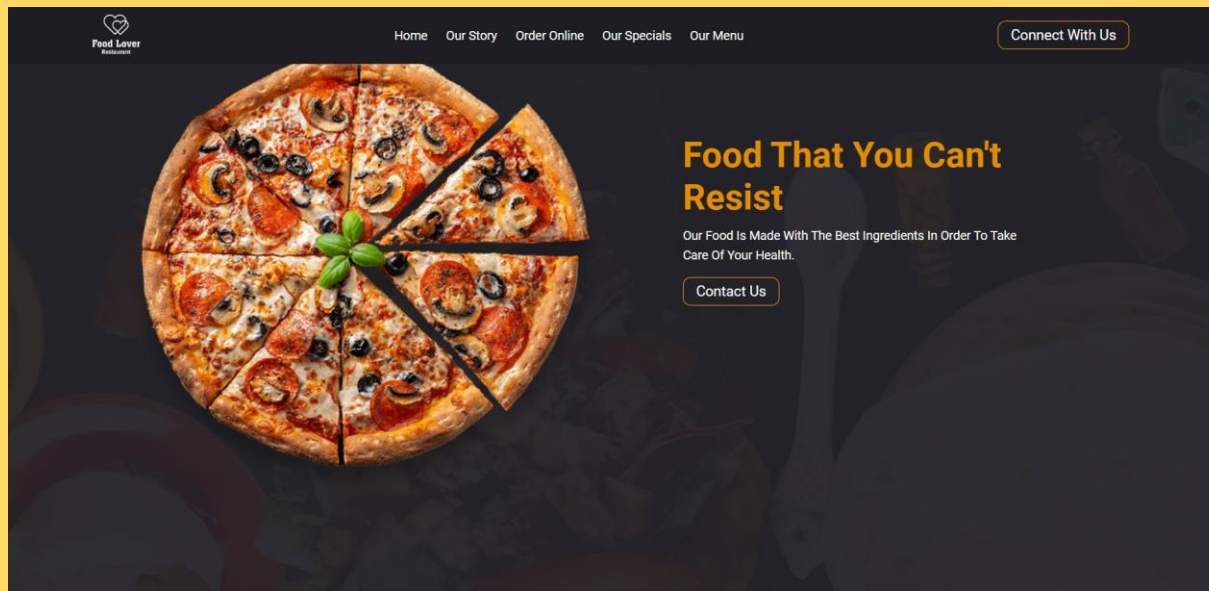
MAJOR TAGS:-

Div Tag : is used for other HTML elements

,<div>,<nav>,<hr>,<main>.....

Span Tag: a container used for other HTML elements (inline element)

<a>,<button>,,<select>,<var>.....

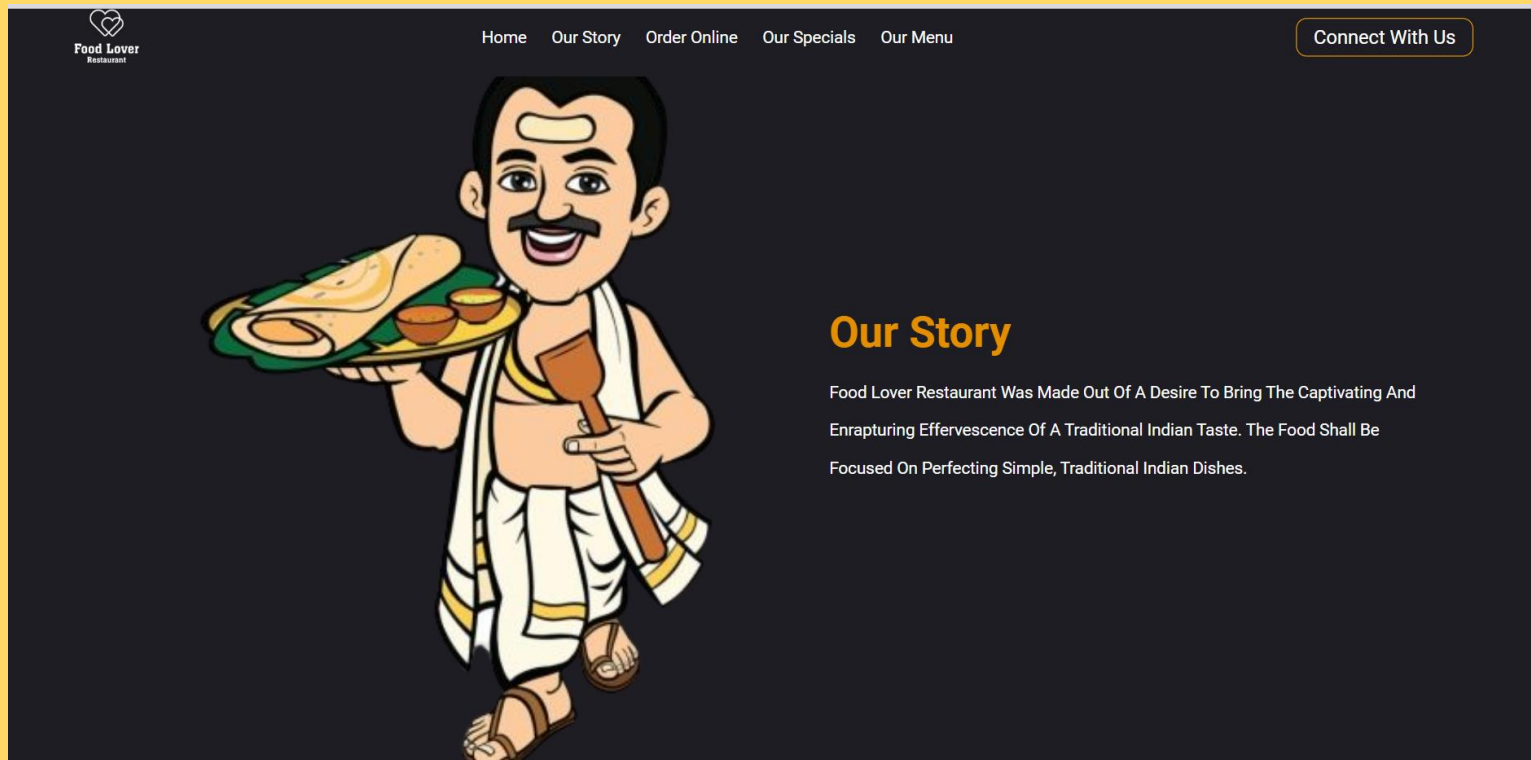


HOME PAGE

Helps to create first impression on our customers to attract them more .

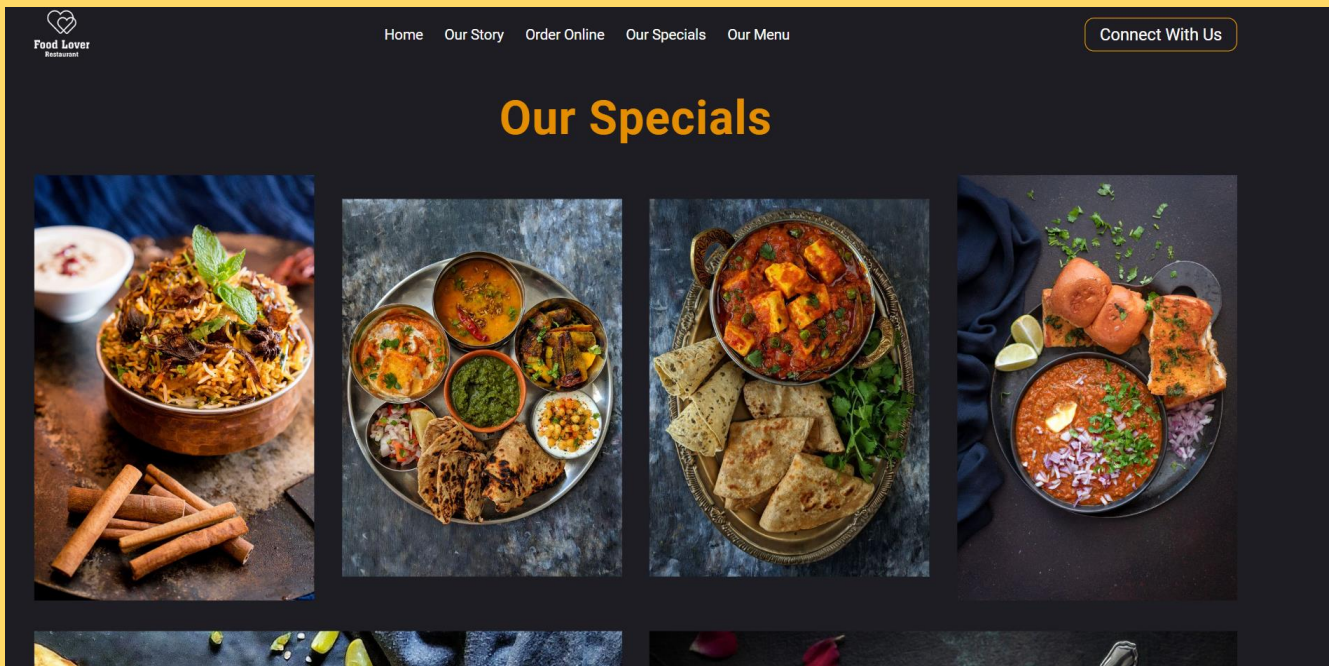
```
.home-text-content a {  
  color: white;  
  padding: 0.6rem 1.5rem;  
  border: 1px solid orange;  
  border-radius: 10px;  
  font-size: 18px;  
  transition: 0.5s;  
  display: inline-block;  
}  
  
.home-text-content a:hover {  
  transform: scale(1.1);  
  background: var(--btn-color);  
  border: 1px solid white;  
}
```

CSS of animation on Home page



ABOUT US SECTION

Showcase of our restaurant's face that include a unique value proposition , why we started , what we have done and all of our story.




OUR SPECIALS

Show all special items of our restaurant that are very popular in all time so people can easily choose relevant food .

```
.inner-gallery {  
  flex: 1 1 300px;  
}  
  
.inner-gallery .gallery-image img {  
  width: 100%;  
}  
  
.inner-gallery .gallery-image:hover img {  
  transform: perspective(1000px) rotateX(-4.80deg) rotateY(-10.23deg) scale3d(1.05, 1.05, 1.05);  
  clip-path: polygon(20% 0%, 80% 0%, 100% 20%, 100% 80%, 80% 100%, 20% 100%, 0% 80%, 0% 20%);  
}
```

CSS of animation used in images

OUR MENU



MENU AREA

Describes about all items and their prices in brief way and make customers comfortable with choices .

THANK YOU !!