

Year

2010

2011

Month

January

February

March

April

May

June

July

August

September

October

November

December

DASHBOARD

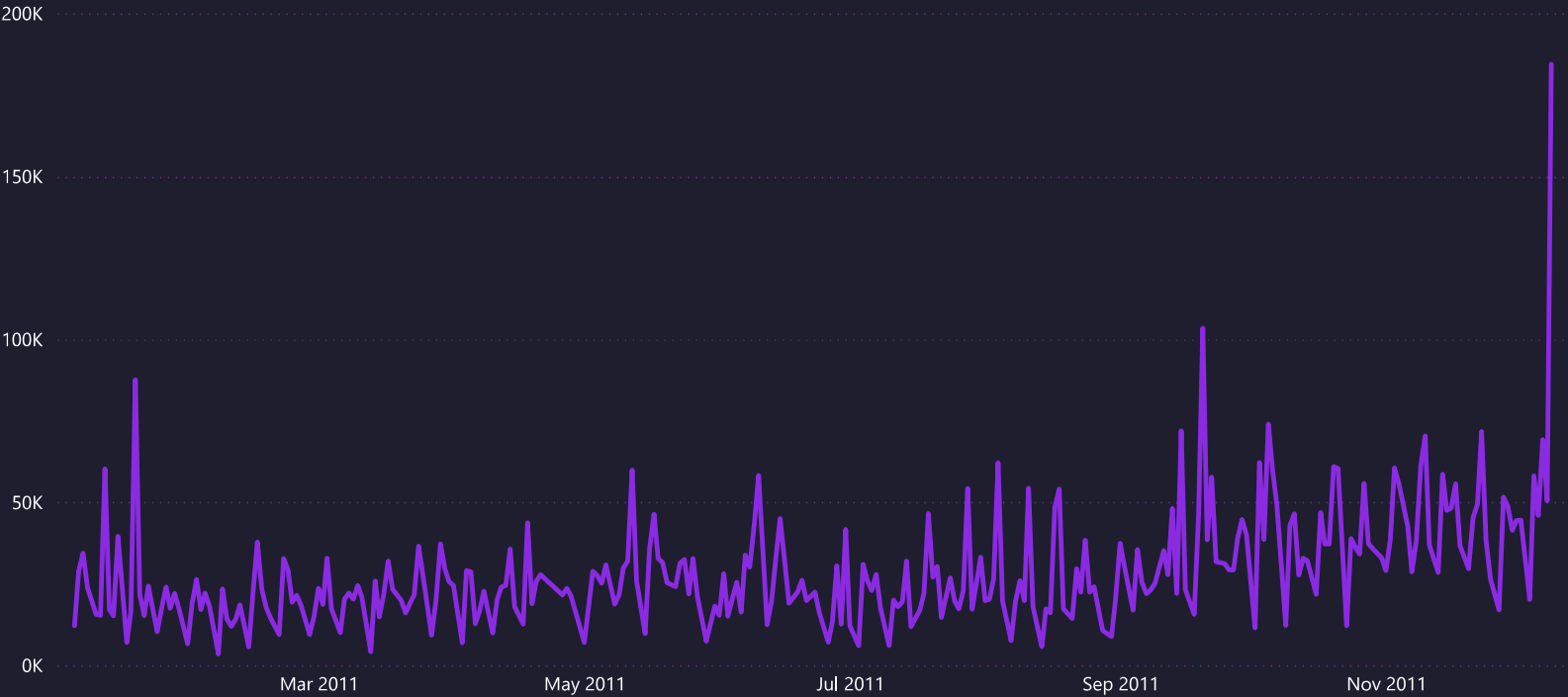
Total Orders
367.023K

Total Revenue
8.32M

Average Orders Value
485.45

Total countries
36

Year/Month wise trend



year

2010

2011

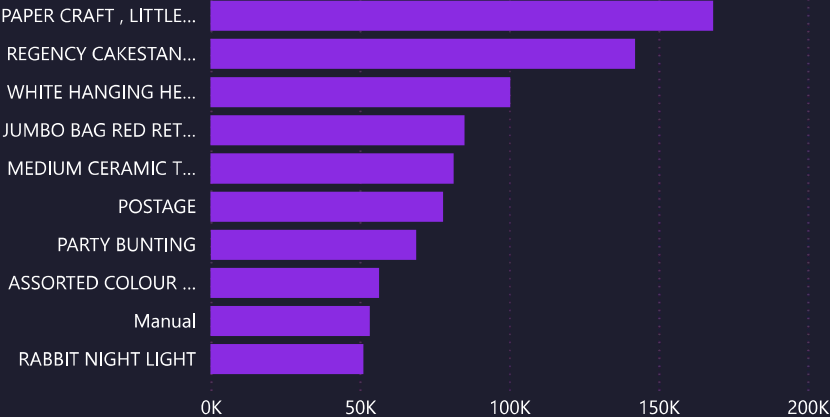
Country

- ☐ Australia
- ☐ Austria
- ☐ Bahrain
- ☐ Belgium
- ☐ Brazil
- ☐ Canada
- ☐ Channel Islands
- ☐ Cyprus

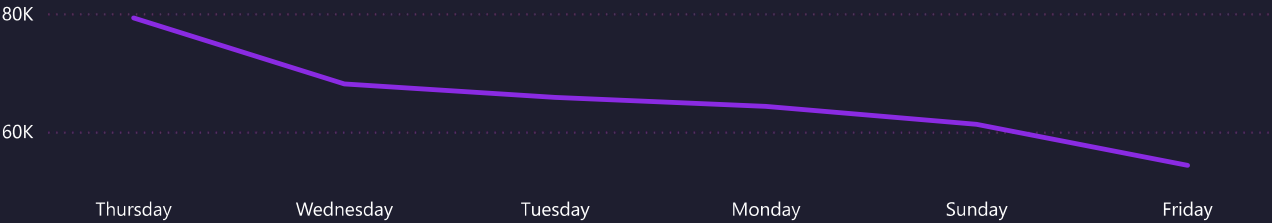
Total revenue by Country
8.89M

Total customers by country
392.693K

Top 10 products sold



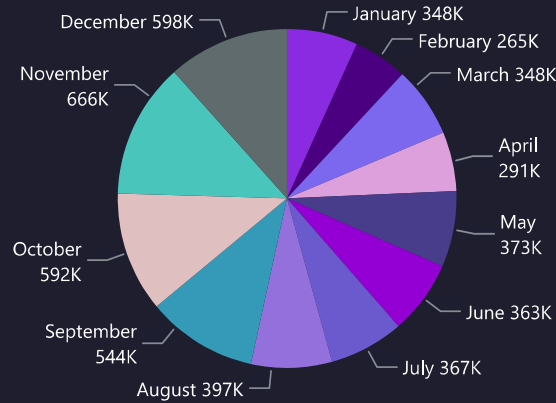
Count of Quantity by day_of_week



Top Customers

Customer ID	Sum of Quantity	Sum of total_price
12748	25287	33,053.19
13089	31025	58,762.08
13263	4768	7,436.93
14096	16352	65,164.79
14298	58343	51,527.30
14606	6187	12,076.15
Total	480098	7,53,090.22

Sum of Quantity by Month





Home text

Country

- > ☐ Lithuania
- > ☐ Malta
- > ☐ Netherlands
- > ☐ Norway
- > ☐ Poland
- > ☐ Portugal
- > ☐ RSA
- > ☐ Saudi Arabia
- > ☐ Singapore
- > ☐ Spain
- > ☐ Sweden
- > ☐ Switzerland
- > ☐ United Arab Emirates
- > ☒ United Kingdom
- > ☐ Unspecified
- > ☐ USA

Total Revenue by Country

