

Life Expectancy Report

No. of Country

193

Year

Select all

2001

2003

2005

2007

2009

2011

2013

2015

2000

2002

2004

2006

2008

2010

2012

2014

Life Expectancy

89.00

Maximum

68.99

Average

0.00

Minimum

BMI

87.30

Maximum

38.32

Average

1.00

Minimum

Thinness 1-19 Years

27.70

Maximum

4.84

Average

0.10

Minimum

Average of Infant and under 5 children

42.04

Under-five deaths

30.30

Infant deaths

Average of Life expectancy by Country

100

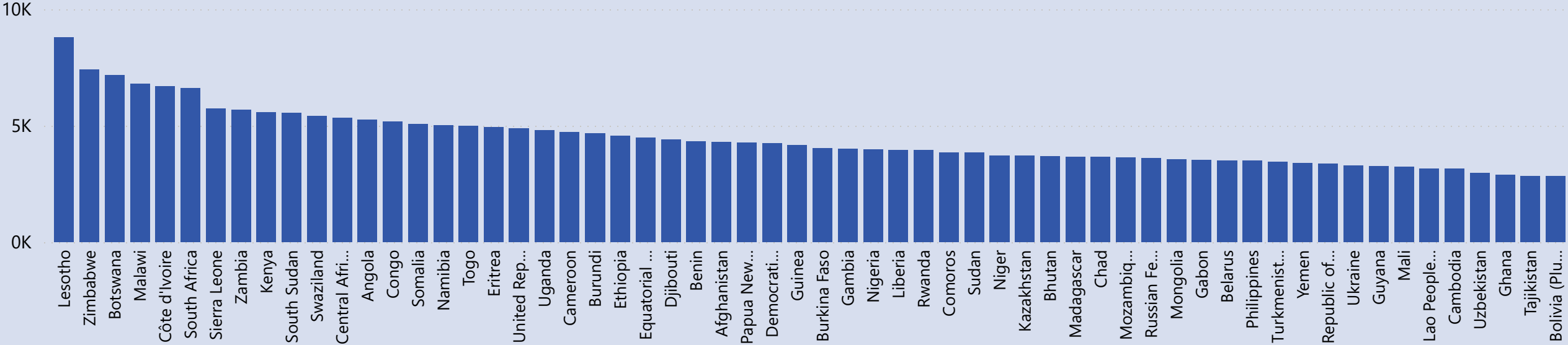
50

0

Japan
Sweden
Iceland
Switz...
France
Italy
Spain
Austr...
Norway
Canada
Austria
Singa...
New Z...
Israel
Greece
Germ...
Nethe...
Unite...
Luxe...
Finland
Belgium
Repub...
Malta
Ireland
Portu...
Slove...
Cyprus
Chile
Denm...
Costa ...
Unite...
Cuba
Qatar
Czechia
Brune...
Panama
Croatia
Urugu...
Bosni...
Bahrain
Mexico
Unite...
Poland
Maldi...
Albania
Argen...
Antig...
Estonia
Oman
Viet N...
Slovakia
Ecuador
Mont...
Barba...
Tunisia
Jamaica
Baha...
China
Leban...
The fo...
Roma...

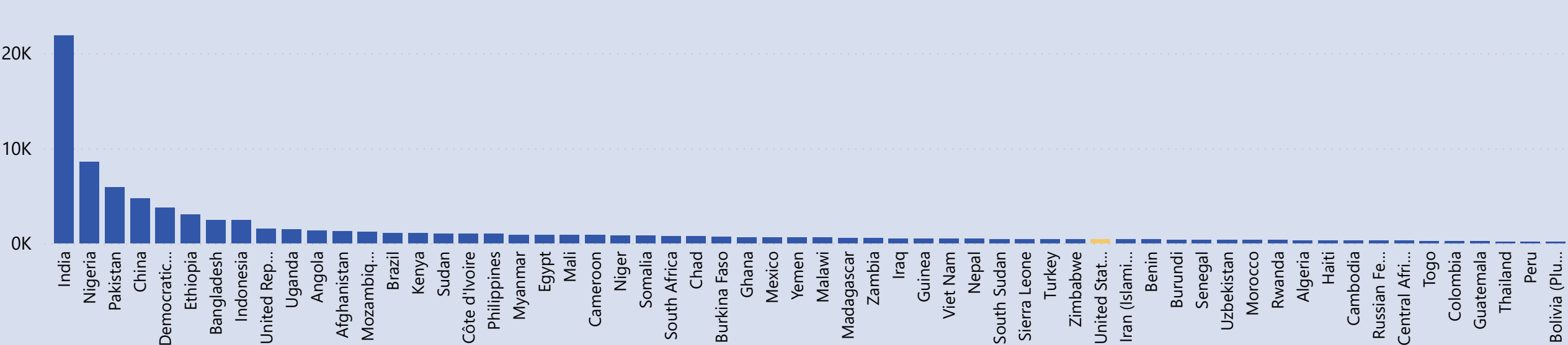
Adult Mortality by Country and Status

Status Developed Developing



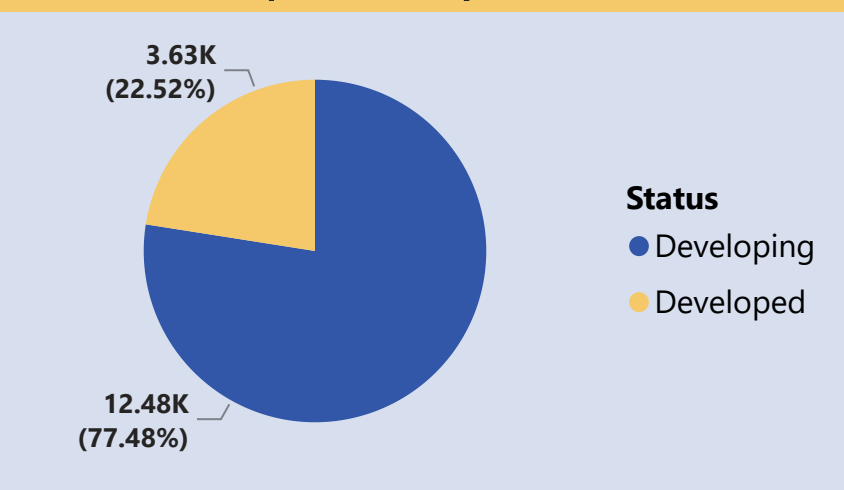
Infant Deaths by Country and Status

Status Developed Developing

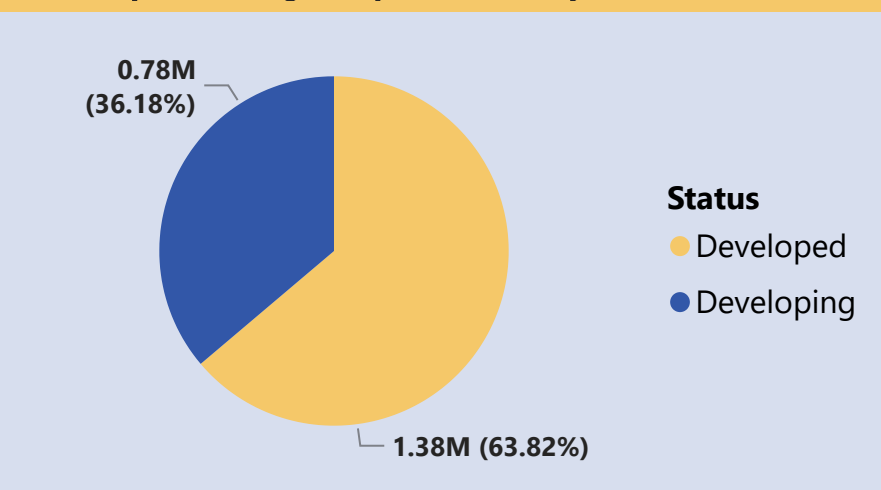


Country	Sum of Hepatitis B	Sum of Measles	Sum of Polio	Sum of under-five deaths	Sum of infant deaths	Sum of Diphtheria	Sum of Alcohol
Afghanistan	1,033.00	37796	774	1721	1252	837	0.23
Albania	1,568.00	854	1570	15	11	1569	77.58
Algeria	936.00	31102	1468	376	325	1470	6.10
Angola	632.00	56981	738	2122	1340	763	86.11
Antigua and Barbuda	1,474.00	0	1551	0	0	1573	119.24
Argentina	1,138.00	32	1494	182	162	1478	119.50
Armenia	1,401.00	4388	1426	16	16	1398	55.54
Australia	1,401.00	1663	1388	22	16	1390	152.33
Austria	1,297.00	1236	1376	0	0	1388	183.54
Azerbaijan	829.00	9571	1213	115	97	1317	14.88
Bahamas	1,254.00	0	1520	0	0	1532	154.07
Bahrain	1,570.00	107	1568	0	0	1569	29.02
Bangladesh	1,009.00	74399	1400	3225	2458	1484	0.15
Barbados	1,261.00	0	1285	0	0	1439	123.10
Belarus	1,423.00	397	1438	14	9	1475	202.46
Belgium	1,192.00	1305	1564	16	4	1557	165.64
Belize	1,516.00	0	1528	0	0	1523	93.79
Benin	876.00	17870	1083	628	400	1087	15.00
Bhutan	1,506.00	1284	1430	15	11	1502	4.18
Bolivia (Plurinational State of)	1,326.00	122	1307	224	172	1398	48.18
Total	193,043.00	7108762	240964	123501	89033	240304	12,630.25

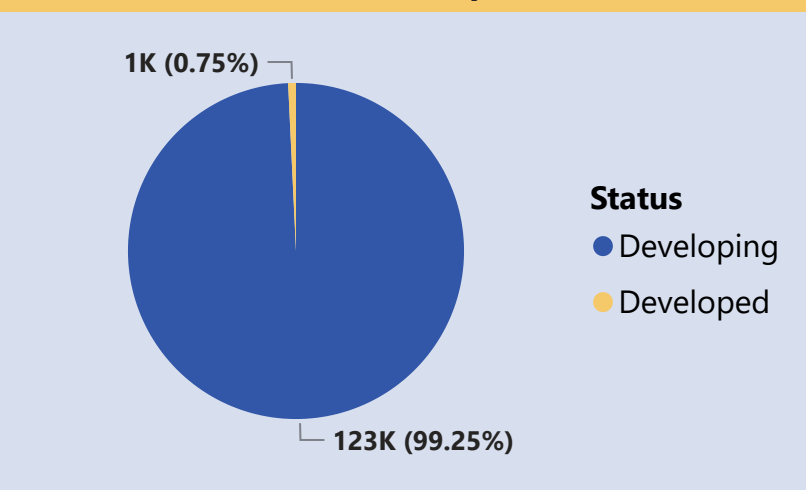
Sum of Total expenditure by Status



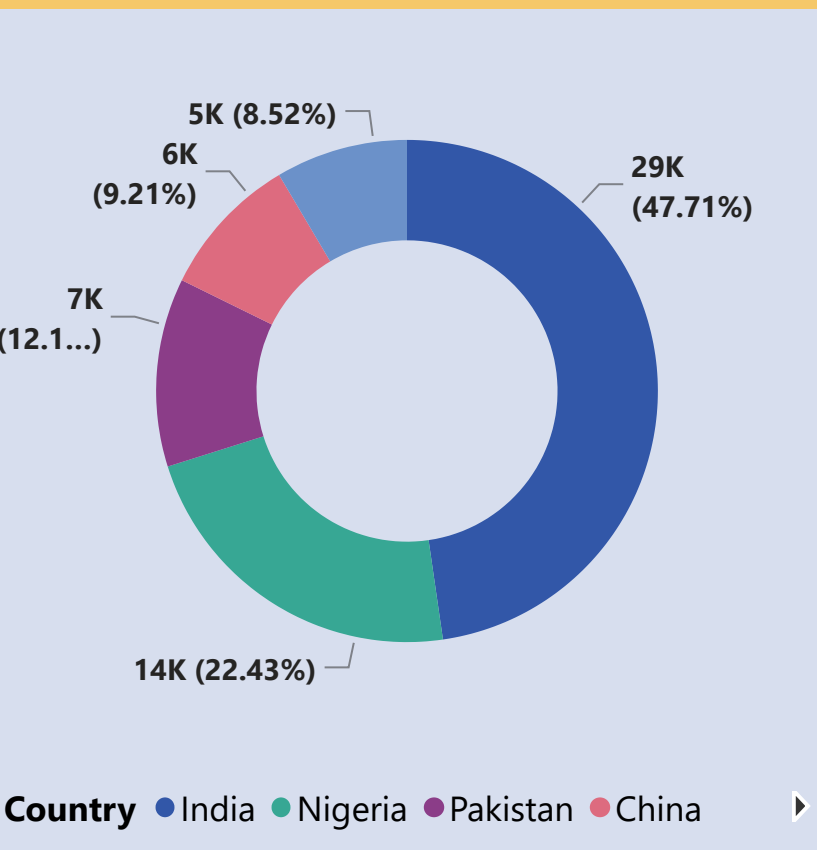
Sum of percentage expenditure by Status



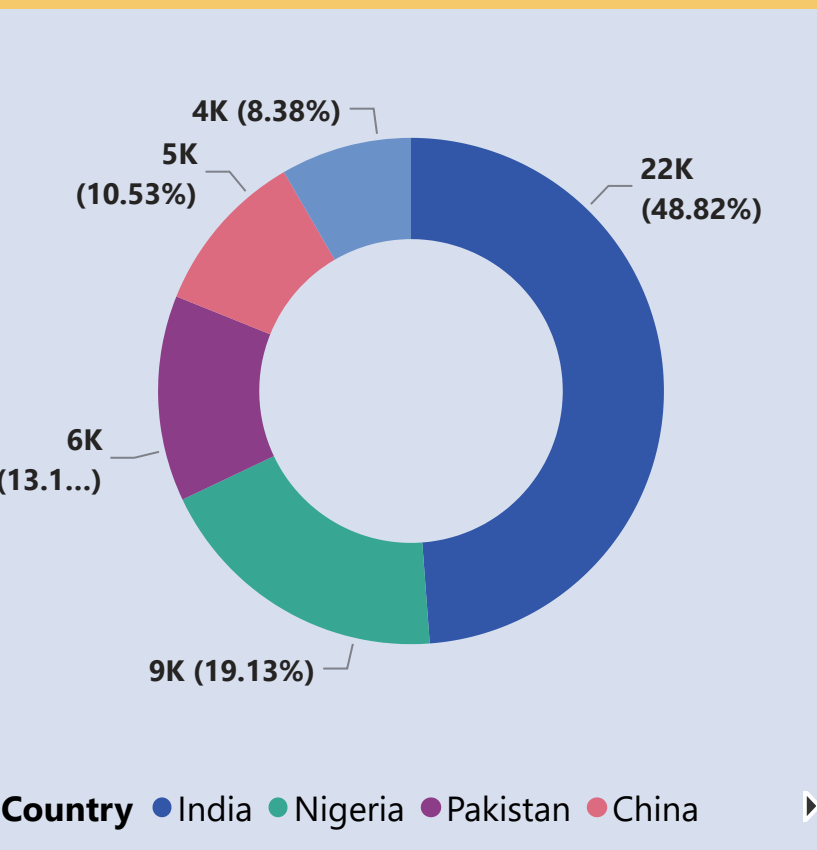
Sum of under-five deaths by Status



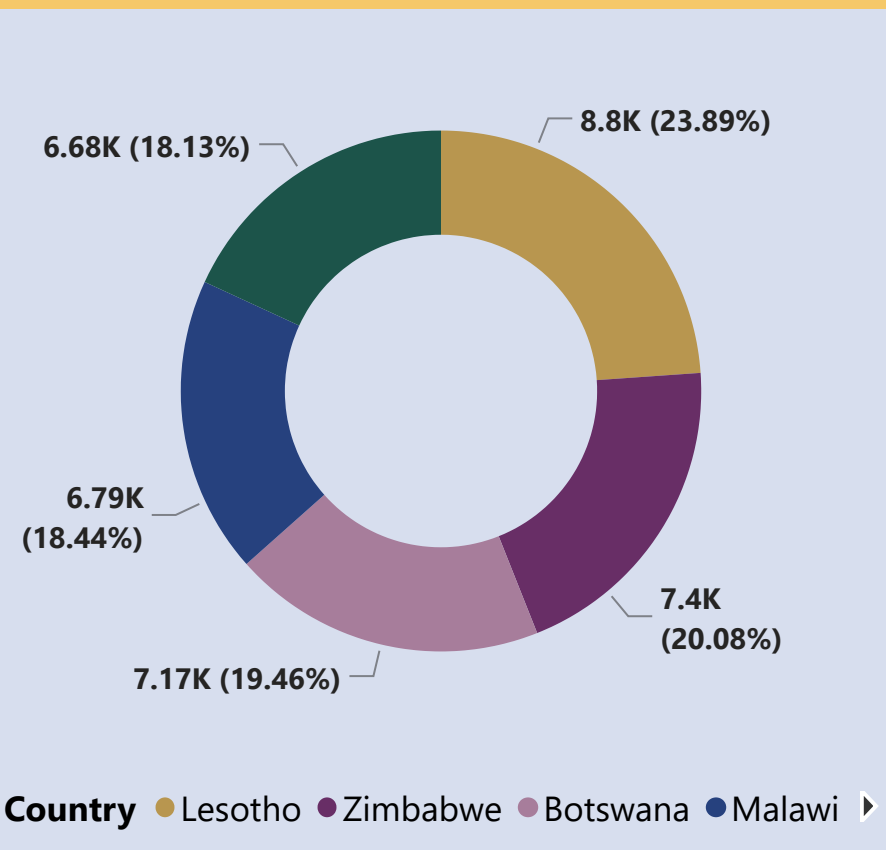
Under-five deaths by Country



Infant Deaths by Country

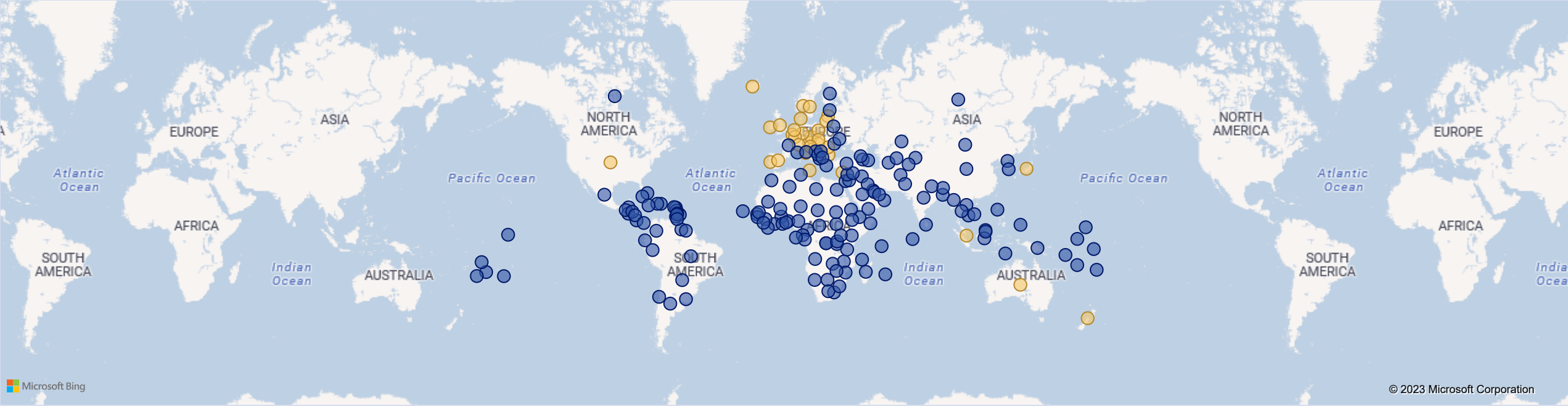


Adult Mortality by Country



Country and Status

Status ● Developed ● Developing



Sum of Life expectancy and Sum of GDP by Country and Status

Status ● Developed ● Developing ● Sum of GDP

