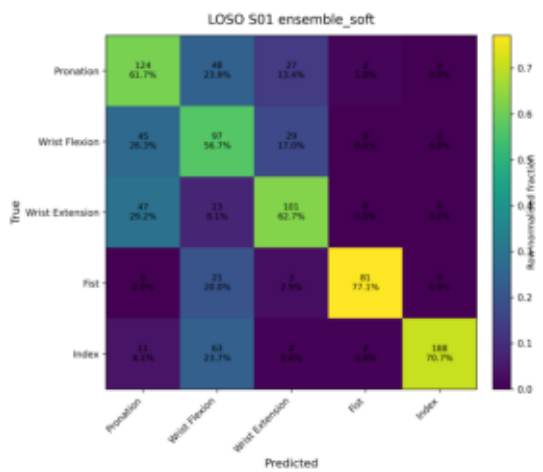
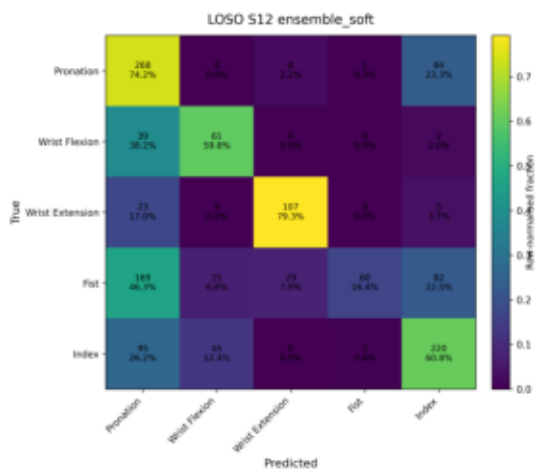


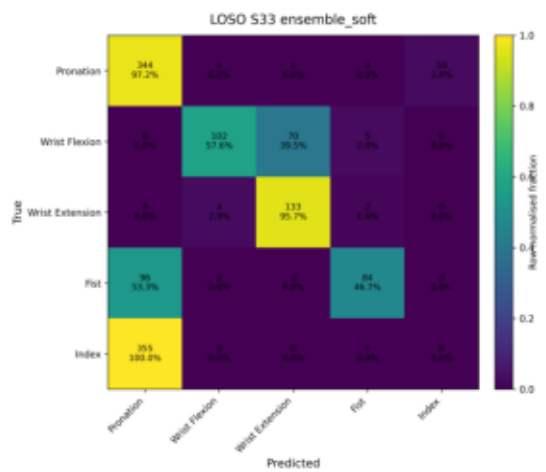
Confusion Matrix — S01 (ensemble_soft)



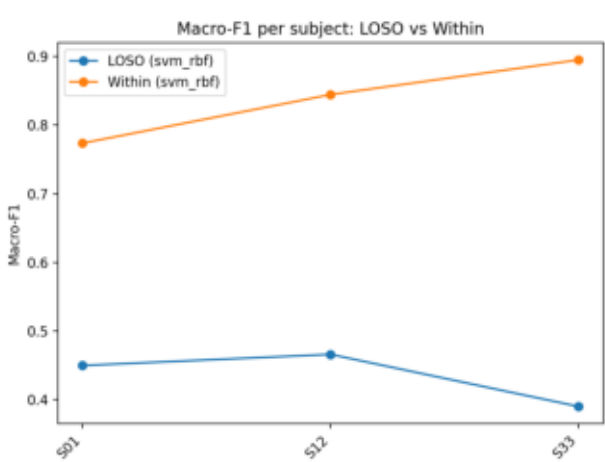
Confusion Matrix — S12 (ensemble_soft)



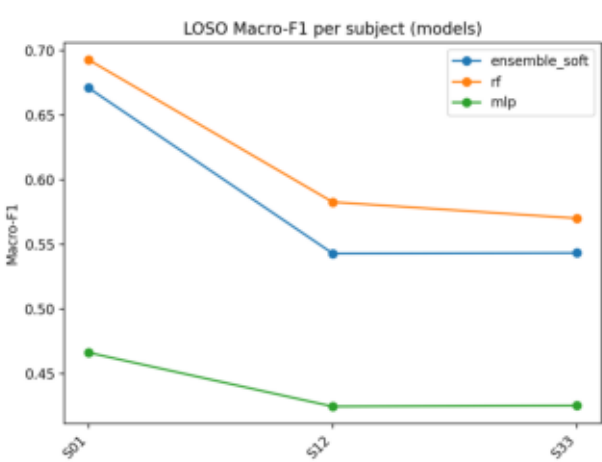
Confusion Matrix — S33 (ensemble_soft)



LOSO vs Within — svm_rbf



LOSO by Model



Results Summary

Median Macro-F1 by Classifier (selected subjects):

- rf 0.583
- ensemble_soft 0.543
- svm_linear 0.522
- logreg 0.488
- svm_rbf 0.450
- mlp 0.425
- lda 0.419

svm_rbf Macro-F1 by Subject:

- S01: 0.450
- S12: 0.466
- S33: 0.390