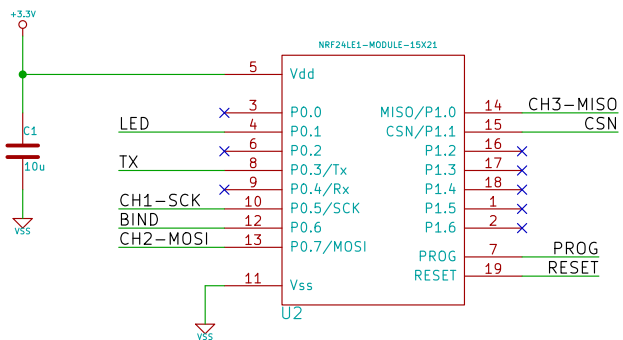


XR3100 pin-out for comparison:
P0.0: LED green
P0.1: LED red
P0.3: Bind button
P0.5: CH1
P0.7: CH2
P1.0: CH3
P1.1: CH4
P1.3: SCL
P1.4: SDA

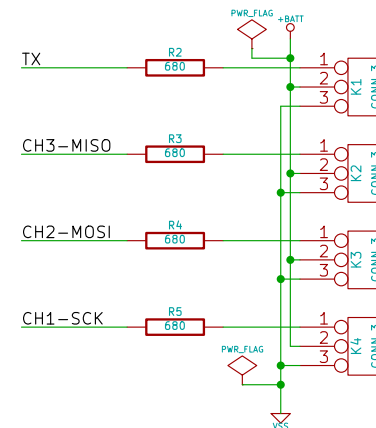
NRF24LE1 module



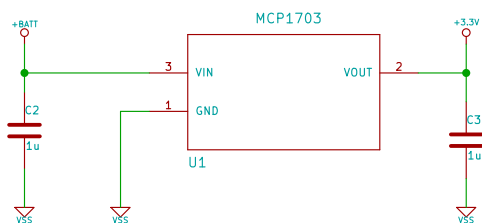
Programming header



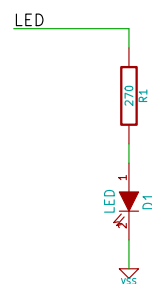
Servo outputs



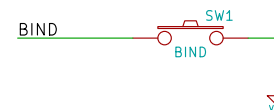
Power supply 3.3V



Status LED



Bind button



File: nrf24le1-receiver.sch		
Sheet: /		
Title:		
Size: A4	Date: 30 nov 2014	Rev:
KiCad E.D.A.		Id: 1/1