

Volume

487bn

Year

All

Value

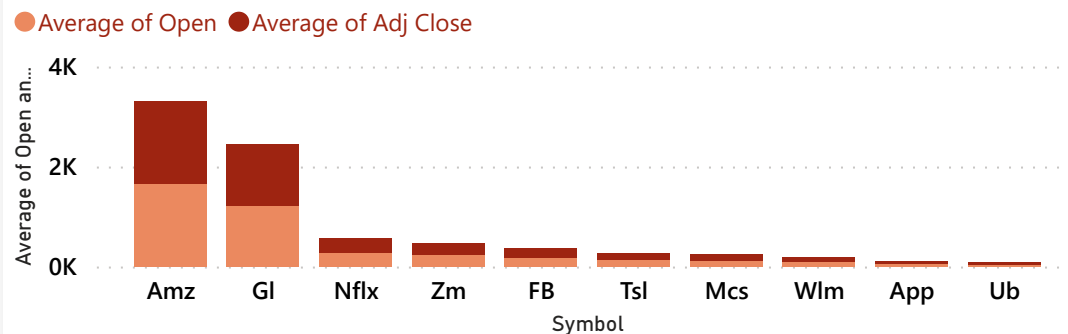
1 Month

Symbol

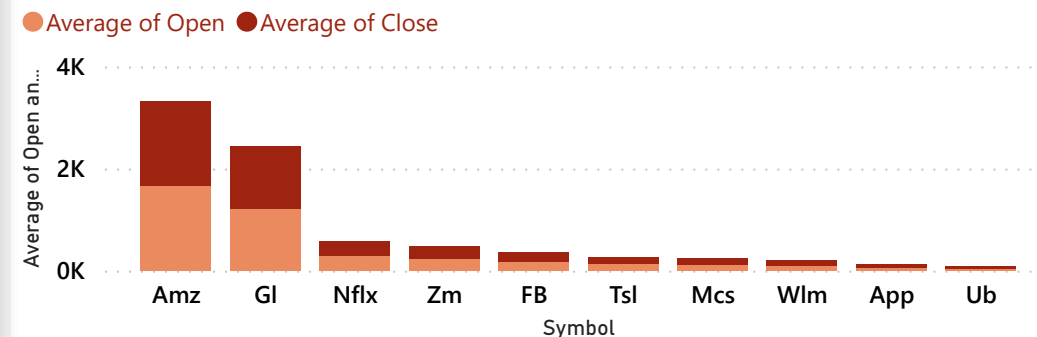
- ☐ Amz
- ☐ App
- ☐ FB
- ☐ Gl
- ☐ Mcs
- ☐ Nflx
- ☐ Tsl
- ☐ Ub
- ☐ Wlm
- ☐ Zm

HISTORICAL STOCK PRICE

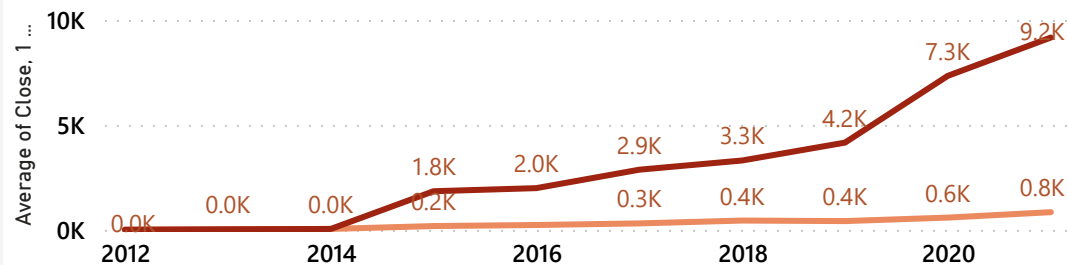
Average Open and Average Adj Close



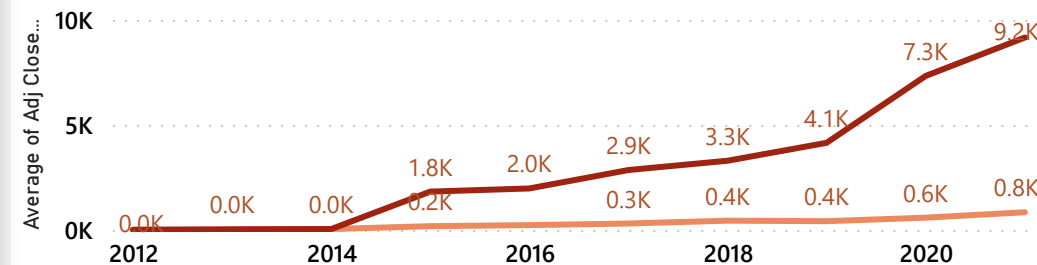
Average Open and Average Close



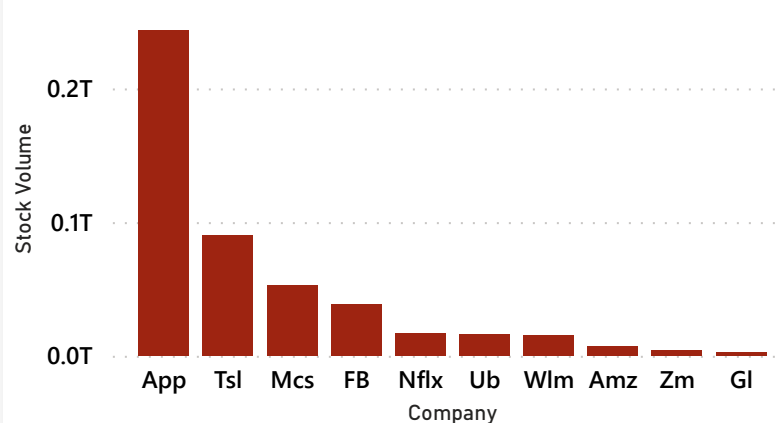
Stock Value & Moving Avg. Close Price



Stock Value & Moving Avg. Adj. Close Price



Stock Volume by Company



Company	Volume	Max Open	Min Open	Max Close	Min Close	Max High	Min Low
Gl	2943018018	3,020.00	493.30	3,014.18	491.20	3,037.00	486.23
Amz	7368111000	3,744.00	286.28	3,731.41	286.95	3,773.08	285.25
FB	38863638000	381.68	74.04	382.18	74.05	384.33	72.00
Zm	4099053600	572.50	61.00	568.34	62.00	588.84	59.94
Wlm	15153533900	153.60	56.39	152.79	56.42	153.66	56.30
Nflx	17166103500	692.35	46.02	691.69	45.55	700.99	45.26
Mcs	52683167600	344.62	40.34	343.11	40.29	349.67	39.72
App	243198364900	181.12	22.50	180.33	22.58	182.13	22.37
Ub	15924276000	63.25	15.96	63.18	14.82	64.05	13.71
Tsl	89945406300	1,234.41	4.36	1,229.91	4.37	1,243.49	4.22