

File Home Insert Modeling View Optimize Help



Copy

Format painter

Clipboard



Get data ▾



Excel



OneLake



SQL Server



Enter data



Dataverse



Recent sources ▾



Transform data ▾



Refresh data ▾

Queries



New visual



Text box



More visuals ▾

Insert



New visual calculation ▾

Calculations



New measure



Quick measure

Calculations



Sensitivity ▾

Sensitivity



Publish

Share



Copilot

Copilot



2.30M

Sum of total sales (post- period)

286.22K

Sum of total profit

38K

Sum of Quantity

total no of products sold

1862

Count of Product ID

customer count

793

Count of Customer ID

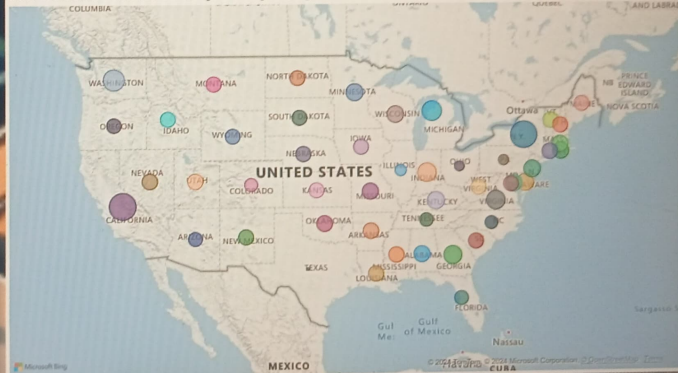
total order ID

9994

Count of Order ID

Sum of total profit by State and State

State ● California ● New York ● Washing... ● Michigan ● Virginia ● Indiana ● Georgia ● Kentucky ● Minnes... ● Delaware ● New Jersey ▸



Filters

Zoom





Paste



Copy

Format painter

Clipboard



Get data



Excel



OneLake

workbook data hub



SQL Server



Enter data



Dataverse

Data



Recent sources



Transform



Refresh



Queues



New visual



Text box



More visuals



New visual calculation



New measure



Quick measure



Sensitivity



Publish

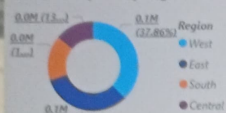


Share




Copilot

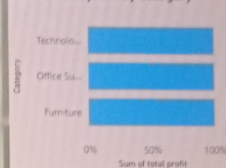
Sum of total profit by Region



Sum of total profit by Segment



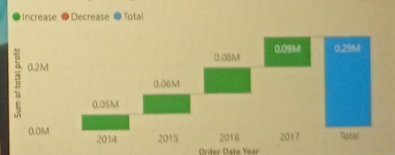
Sum of total profit by Category



286.22K

Sum of total profit

Sum of total profit by Year





Cut

Copy

Format painter

board



Get data



Excel workbook data hub



OneLake data



SQL Server data



Enter data



Dataverse Recent sources



Recent sources



Transform data

Queries



New visual



Text box



More visuals



New visual calculation

Calculations



Quick measure



Sensitivity



Publish



Copilot

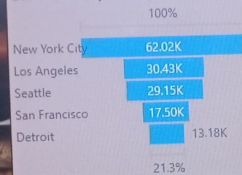


Copilot


## State

- ☐ Alabama
- ☐ Arizona
- ☐ Arkansas

## Sum of total profit by City



## Sum of total profit by orderday




## Segment

- ☐ Consumer
- ☐ Corporate
- ☐ Home Office


## Category

- ☐ Furniture
- ☐ Office Supplies
- ☐ Technology

## Sum of total profit by Product Name



## Sum of total profit by full name



## Order Date

03-01-2014 30-12-2017

Get data ▾

Excel workbook data hub ▾

OneLake data hub ▾

SQL Server Data

Enter data

Dataverse

Recent sources ▾

Transform data ▾

Refresh data ▾

New visual

Text box Insert

More visuals ▾

New visual calculation ▾

New measure Calculations

Quick measure

Sensitivity ▾

Publish Share

Copilot

