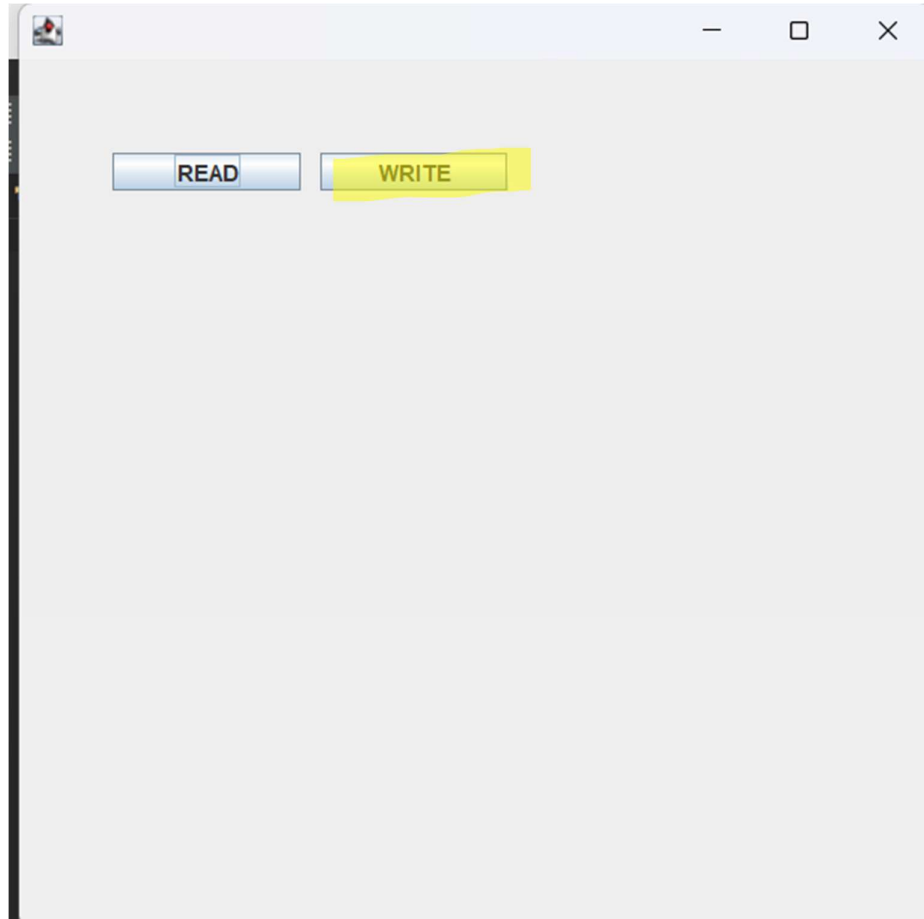


Asking whether to read or write

As a first step to enter the data

I click on write.



Just have the blank highlighted area to find the the difference between the screen that appears while Clicking on read and write.

After filling the details I click on enter to submit the details.

Students application form for XI ADMISSION

Here You Go !

1.AADHAR NUMBER: 1234567891

2.NAME( IN CAPITAL): GITHUB

3.RELIGION: not available

4.NATIONALITY: not available

5.MARKS OBTAINED IN 10th : 89

6.GROUP PREFERRED FOR Xlth: ☐ BIO-MATHS ☒ COMPUTER SCIENCE ☐ PURE SCIENCE ☐ COMASS

7.FATHER NAME(IN CAPITAL): SR. GITHUB

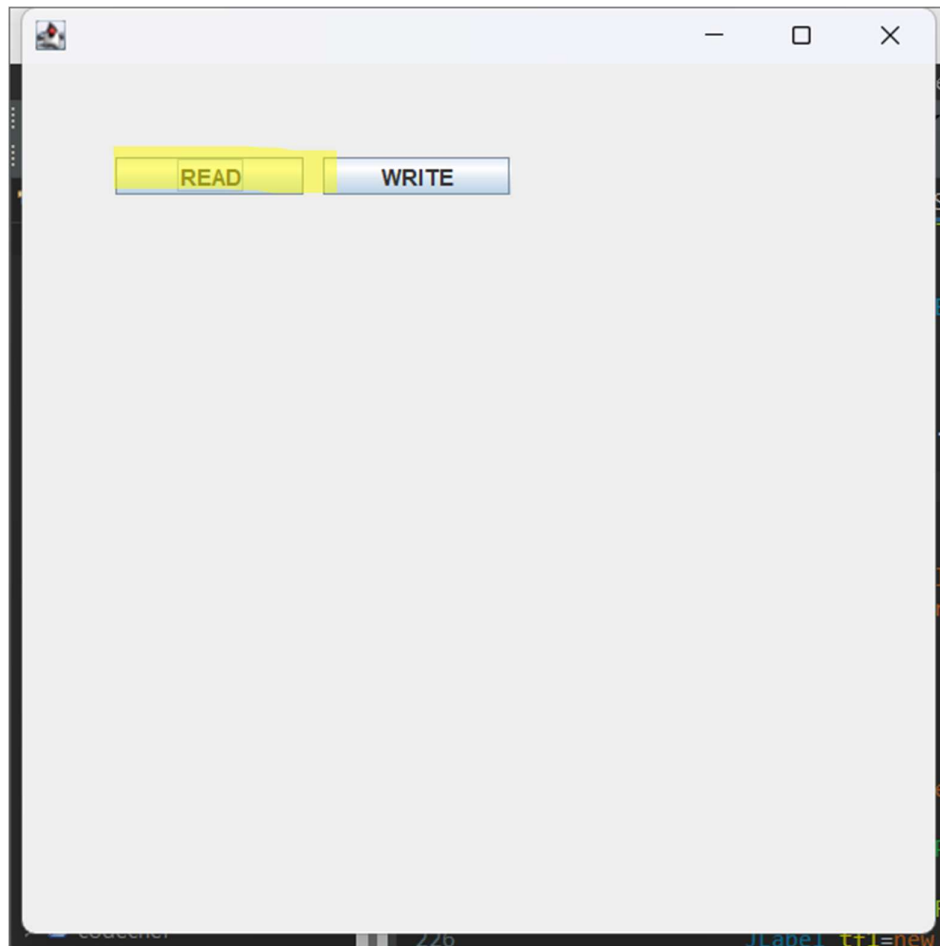
8.CONTACT NO: 7418529631

9.ADDRESS: QWERTYUIOP

10.EMAIL ID: QWERTYUIOP@GMAIL.COM

ENTER

To



After clicking “clivk here to fill in the details” a new tab opens for collecting the details.

Students appliccation form for XI ADMISSION

AUTO FILL APPLICATION FORM

CLICK HERE TO FILL IN THE DETAILS

1.AADHAR NUMBER:

2.NAME( IN CAPITAL):

3.RELIGION:

4.NATIONALITY:

5.MARKS OBTAINED IN 10th :

6.GROUP PREFERRED FOR XIth: ☐ BIO-MATHS ☐ COMPUTER SCIENCE ☐ PURE SCIENCE ☐ COMASS

7.FATHER NAME(IN CAPITAL):

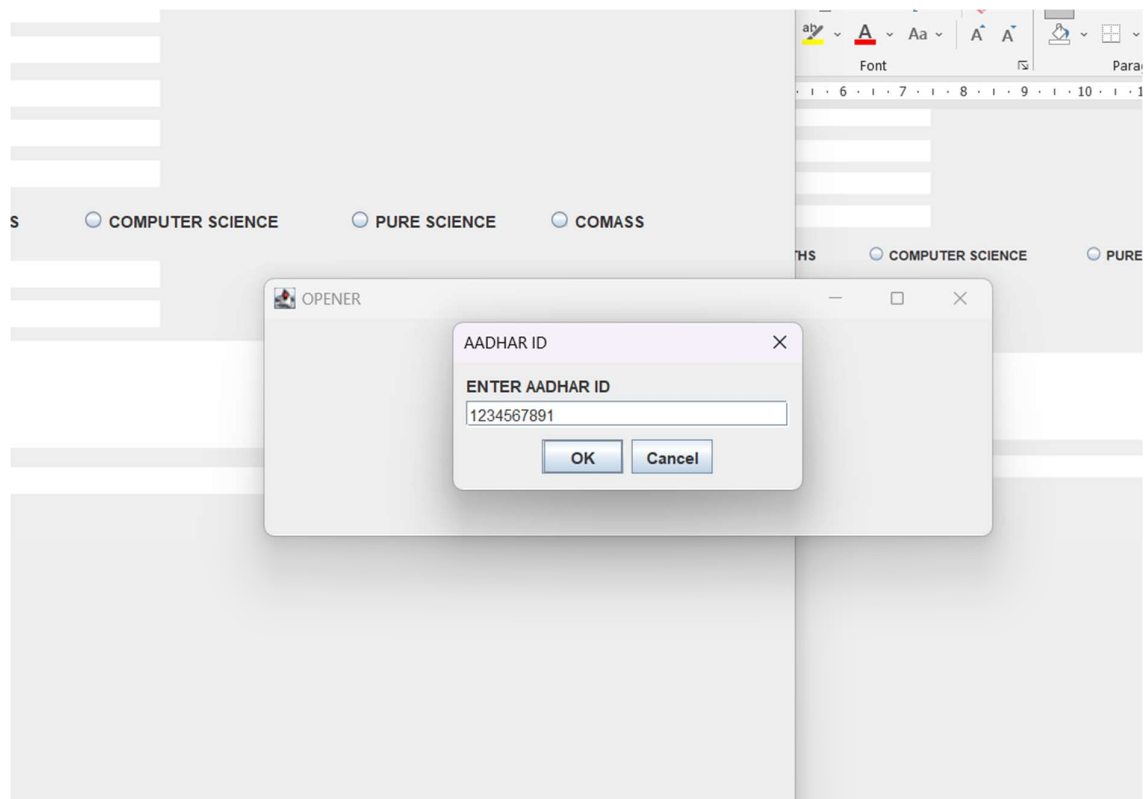
8.CONTACT NO:

9.ADDRESS:

10.EMAIL ID:

On getting the aadhar number

And clicking ok.



The details are auto filled in their places respectively.

Students appliccation form for XI ADMISSION

AUTO FILL APPLICATION FORM

CLICK HERE TO FILL IN THE DETAILS

1.AADHAR NUMBER:

1234567891

2.NAME( IN CAPITAL):

GITHUB

3.RELIGION:

not available

4.NATIONALITY:

not available

5.MARKS OBTAINED IN 10th :

89

6.GROUP PREFERRED FOR Xlth:

☐ BIO-MATHS

☒ COMPUTER SCIENCE

☐ PURE SCIENCE

☐ COMASS

7.FATHER NAME(IN CAPITAL):

COMPUTER SCIENCE

8.CONTACT NO:

SR. GITHUB

9.ADDRESS:

7418529631

10.EMAIL ID:

QWERTYUIOP